

June 2014 (Updated)

Bow Valley





anaskis

Kananaskis

B = 100

40

Village

Canmore

Where subcommunities exist, letters (A, B, C, etc.) identify subcommunities; numbers show the number of EDIs analyzed for each subcommunity.



Please note: Percentages tend to be more representative when they are based on larger numbers.



Pirmez White Janet

Millarville

Naphtha Hartell

Royalties

Pekisko

Creek Elk Bennett Wolf Ster Two Guns Tsuu Shepard

Priddis Tina Heritage

De Winton Pointe

Azure Cayley

Connemara

Lyndon

8

Redwood Meadows



67 - 121

122 - 203 204 - 350

351 - 900

EDI Summary:

Number of EDIs available: 425

Number of EDIs used in analysis:386

% of special needs: 1.2%

Age at EDI completion and gender

	Age Groups —								
Gender	≤ 5yrs 2mos N (%)	5yrs 3mos - 5yrs 6mos N (%)	5yrs 7mos - 5yrs 10mos N (%)	> 5yrs 11mos N (%)	Total N (%)				
Fy	28 (7.3%)	66 (17.1%)	55 (14.2%)	39 (10.1%)	188 (48.7%)				
MS	23 (6.0%)	58 (15.0%)	67 (17.4%)	50 (13.0%)	198 (51.3%)				
FYMN	51 (13.2%)	124 (32.1%)	122 (31.6%)	89 (23.1%)	386 (100%)				

^{*} Please note: The total number of boys and girls in each category may not add up to an exact total because gender may not have been identifed in all questionnaires.

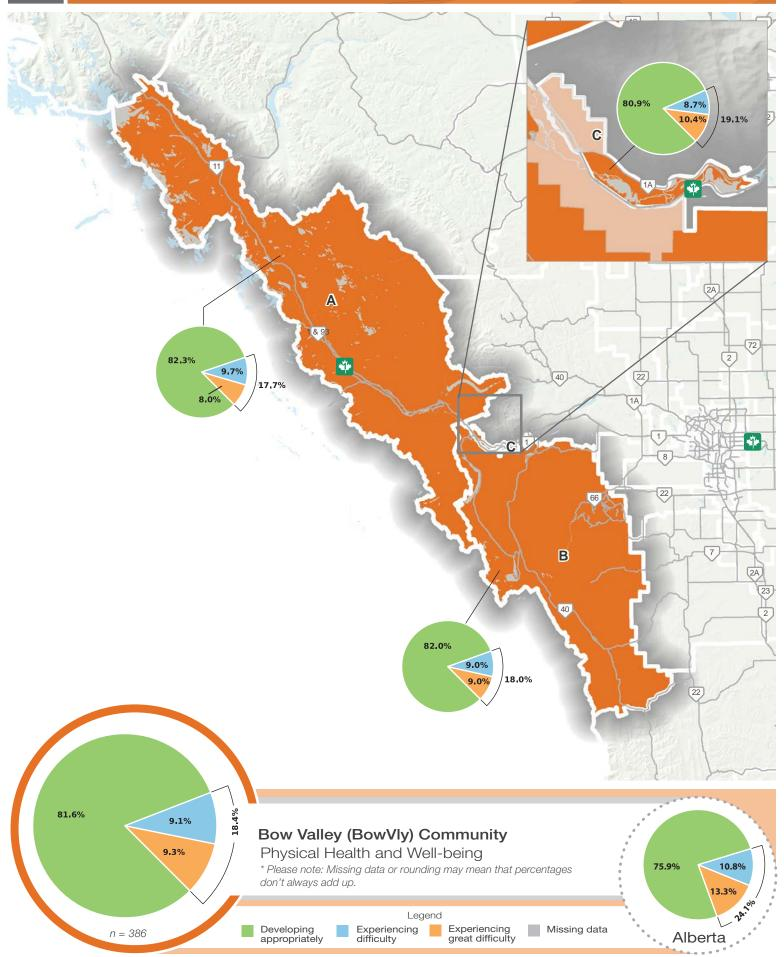
Bow Valley (BowVly) Demographics

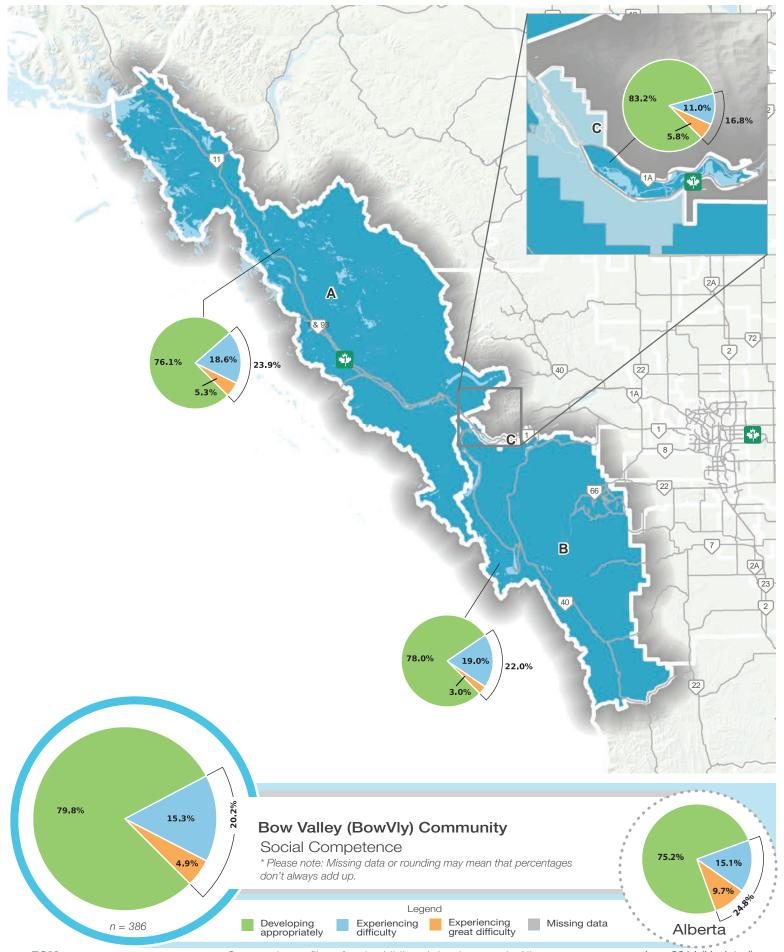
	BowVly	Alberta		BowVly	Alberta
Population	20,211	3,273,778	Unemployment rate	2.1%	4.4%
Children 0-4 years	985 (4.9%)	201,365 (6.2%)	Female labour force participation rate	77.3%	66.3%
Median income in 2005 of population 15 years and older	\$28,044.60	\$28,239.14	Percentage of residents with first language other than English/French	13.6%	16.8%
			Percentage of immigrants	15.6%	15.0%

Based on Statistics Canada 2006 census data, which provides the most recent reliable provincewide data.

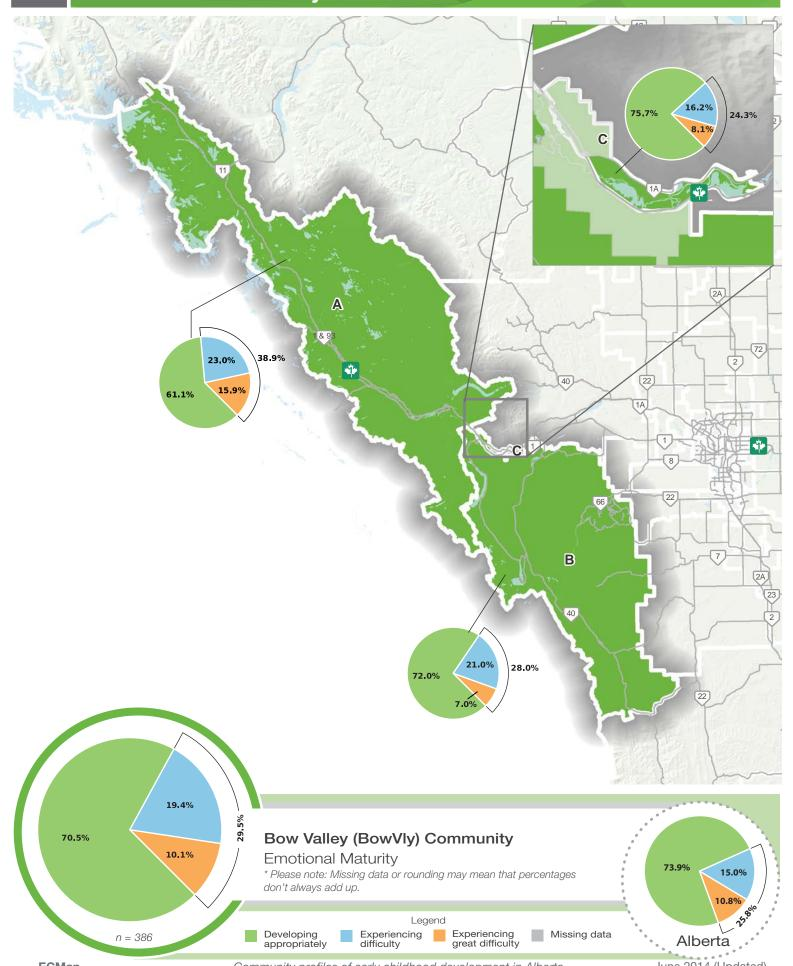
Bow Valley

EDI - Physical Health and Well-being

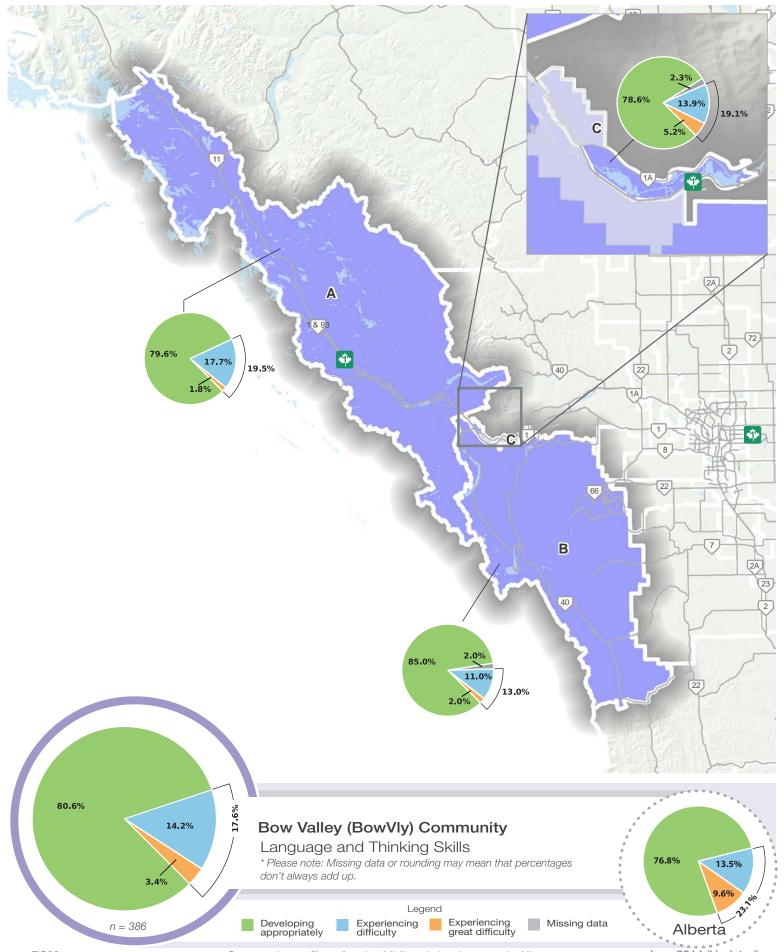




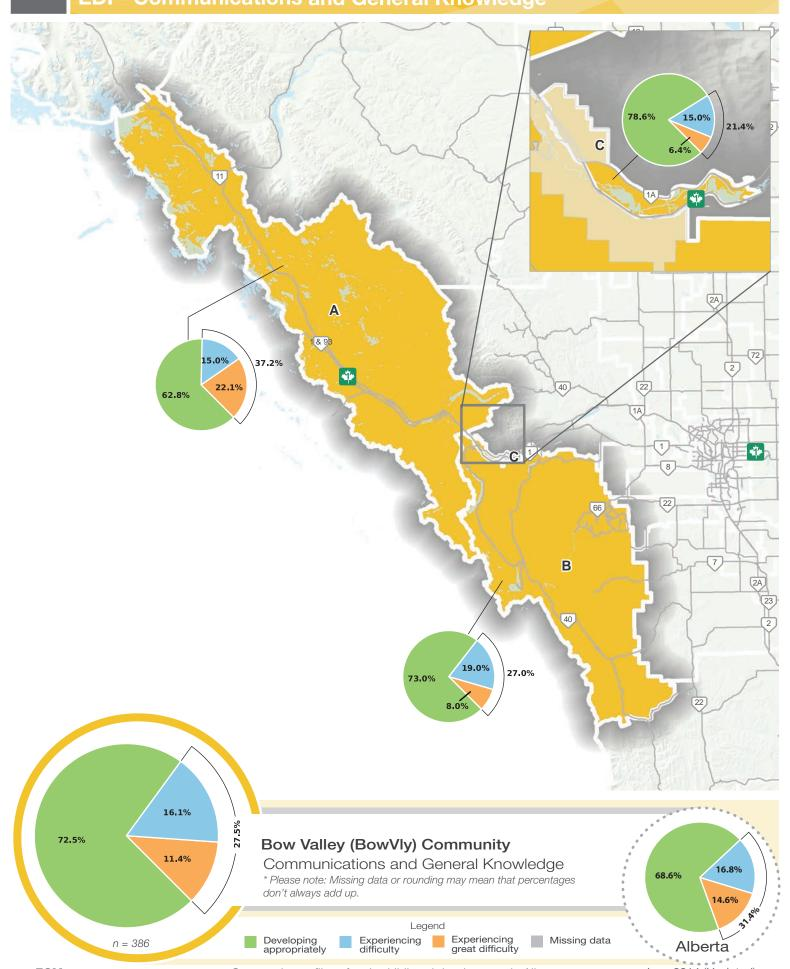
Bow Valley



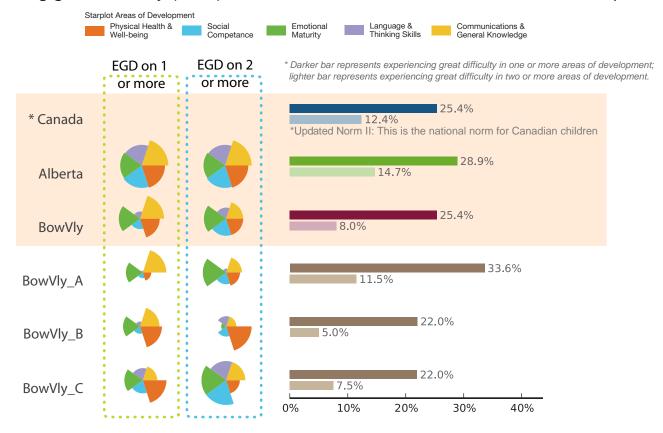
Bow Valley EDI - Language and Thinking Skills



Bow ValleyEDI - Communications and General Knowledge

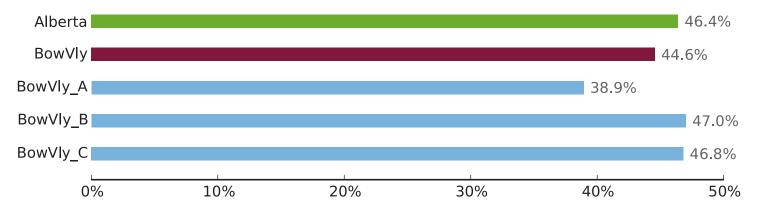


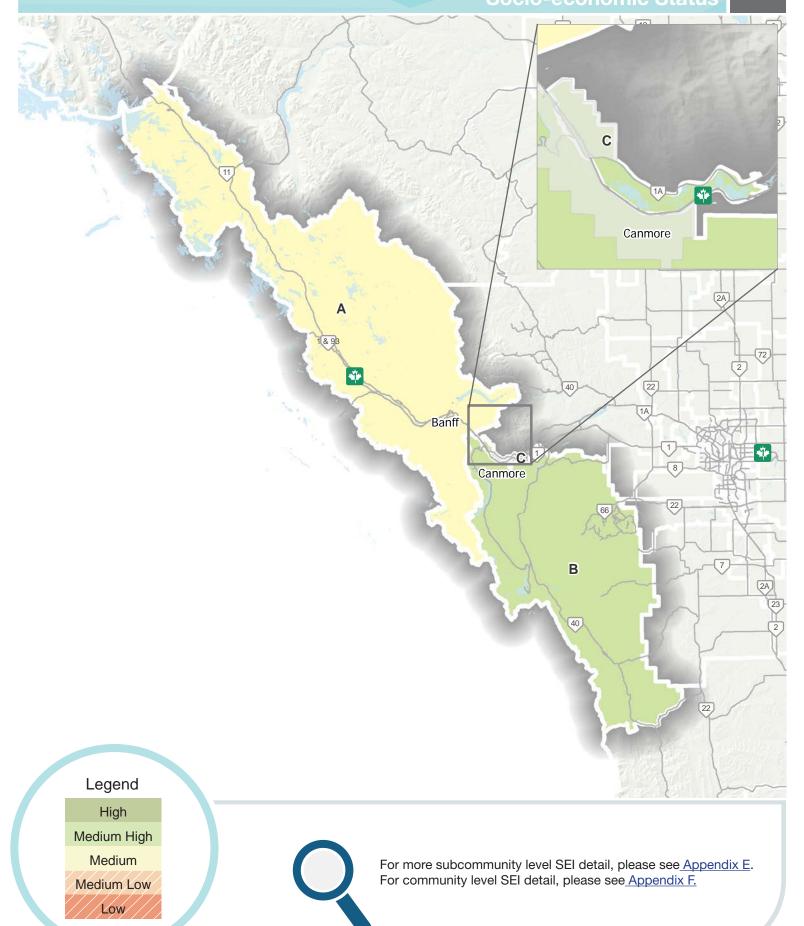
Experiencing great difficulty (EGD) in one or more and two or more areas of development



Developing appropriately in all areas of development

* Please note: Canadian norm not available.





Community resources summary

This is a list of the community resources accessed by the community both within and outside it's boundary as identified by coalitions using an ECMap template. Further research is being done on these resources.

of resources

mapped	Resource type		
14	Playground		
7	Other ECD asset		
7	Recreation centre or community centre		
6	Schools		
5	Other ECD parks; recreation; or community centre asset		
4	Food support		
4	4 Low income/poverty family support		
4	Playschool/Preschool		
3	Library		
3	Licensed day care centre		
3	Parent Link Centre		
3	Child- or family-serving agency or organization		
3	Community health centre or public health centre		
2	Hospital		
2	Mental health services centre		
2	Other early learning and care asset		
2	Disability organizations		
1	Addiction services centre		
1	Organizations providing services primarily for women		
1	Other ECD arts; music and culture asset		
1	Portable ECD parks; recreation or community centre asset		
1	Portable Parent Link Centre		
1 Settlement agency or other immigrant/refugee/newcomer			
1 Cultural/ethnic group organization or facility			
81	Total		

To see the community resource map for this community, please click here. This map can also be found on the report USB stick. Please refer to the README.pdf file on the report USB stick for more information.