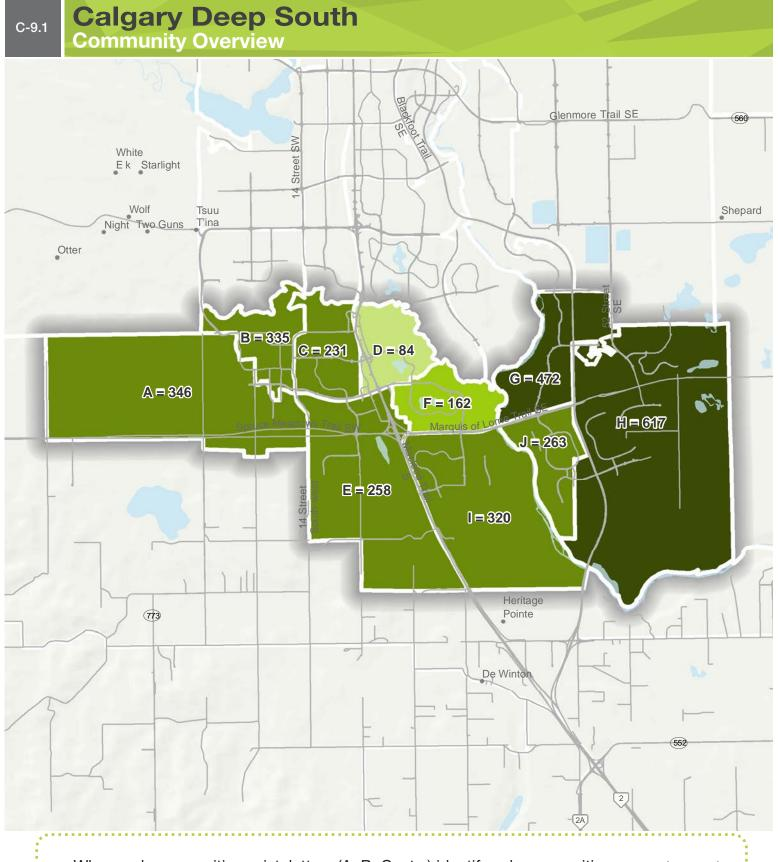


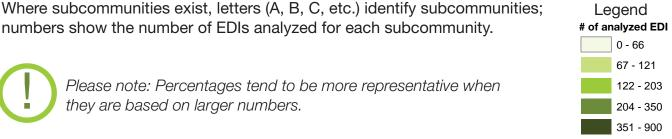
June 2014 (Updated)

# **Calgary Deep South**









## **EDI Summary:**

Number of EDIs available: 4,178 Number of EDIs used in analysis:3,088 % of special needs: 2.0%

# Age at EDI completion and gender

	Age Groups —								
Gender	≤ 5yrs 2mos N (%)	5yrs 3mos - 5yrs 6mos N (%)	5yrs 7mos - 5yrs 10mos N (%)	> 5yrs 11mos N (%)	Total N (%)				
F	201 (6.5%)	507 (16.4%)	538 (17.4%)	331 (10.7%)	1,577 (51.1%)				
MS	152 (4.9%)	452 (14.6%)	539 (17.5%)	368 (11.9%)	1,511 (48.9%)				
FM	353 (11.4%)	959 (31.1%)	1,077 (34.9%)	699 (22.6%)	3,088 (100%)				

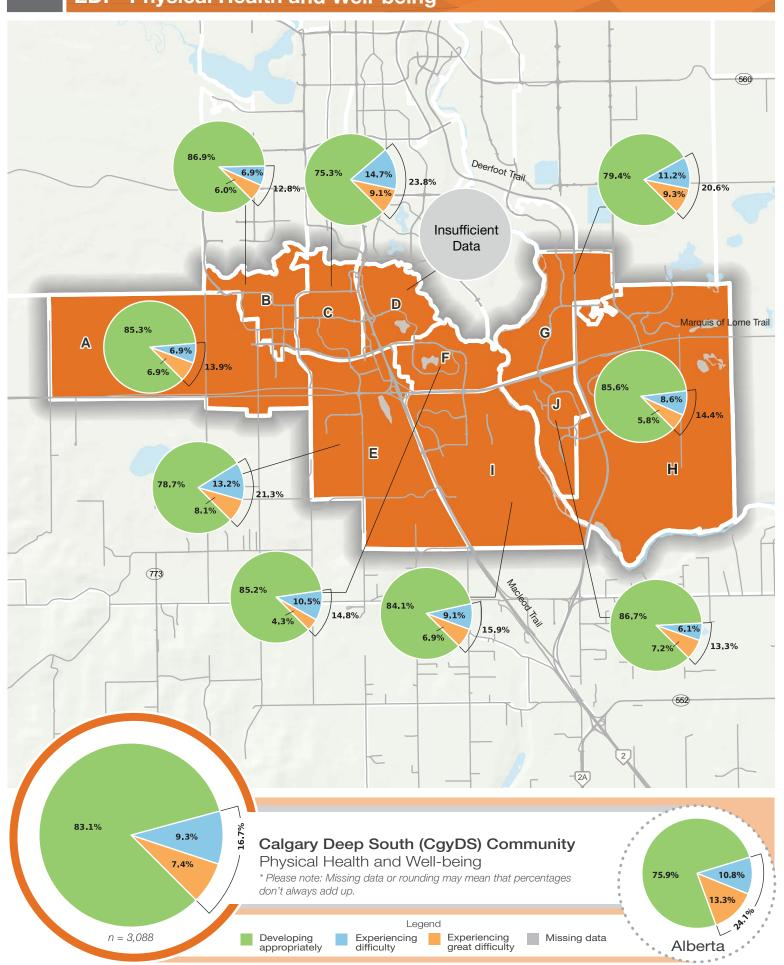
<sup>\*</sup> Please note: The total number of boys and girls in each category may not add up to an exact total because gender may not have been identifed in all questionnaires.

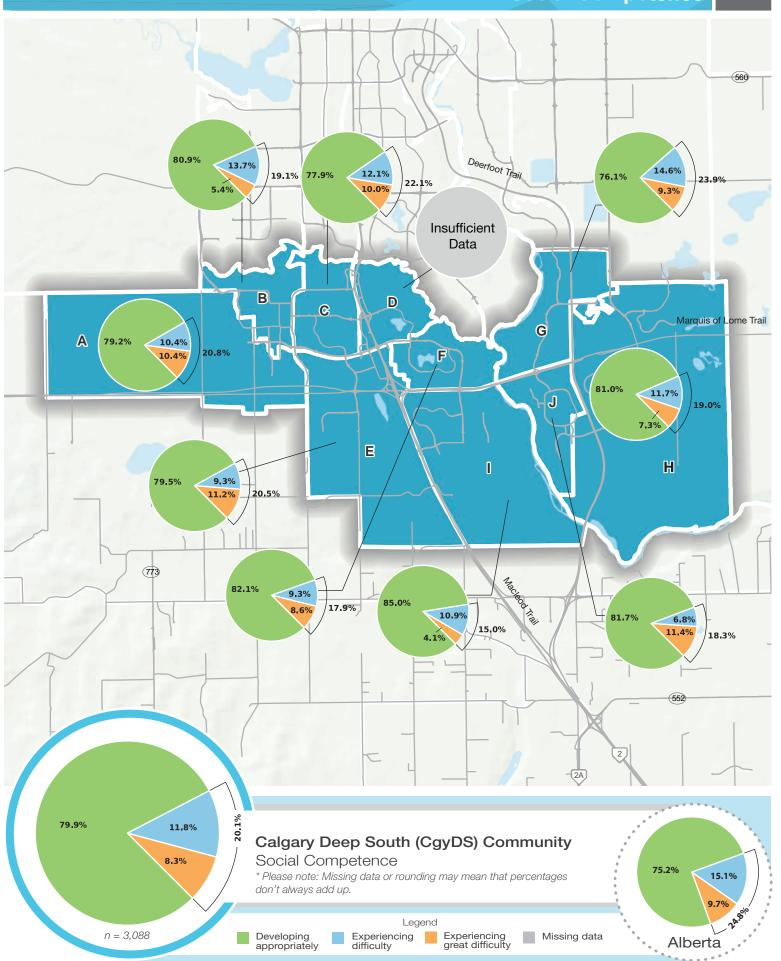
## Calgary Deep South (CgyDS) Demographics

	CgyDS	Alberta		CgyDS	Alberta
Population	108,648	3,273,778	Unemployment rate	3.4%	4.4%
Children 0-4 years	8,655 (8.0%)	201,365 (6.2%)	Female labour force participation rate	74.0%	66.3%
Median income in 2005 of population 15 years and older	\$34,062.07	\$28,239.14	Percentage of residents with first language other than English/French	16.6%	16.8%
			Percentage of immigrants	19.9%	15.0%

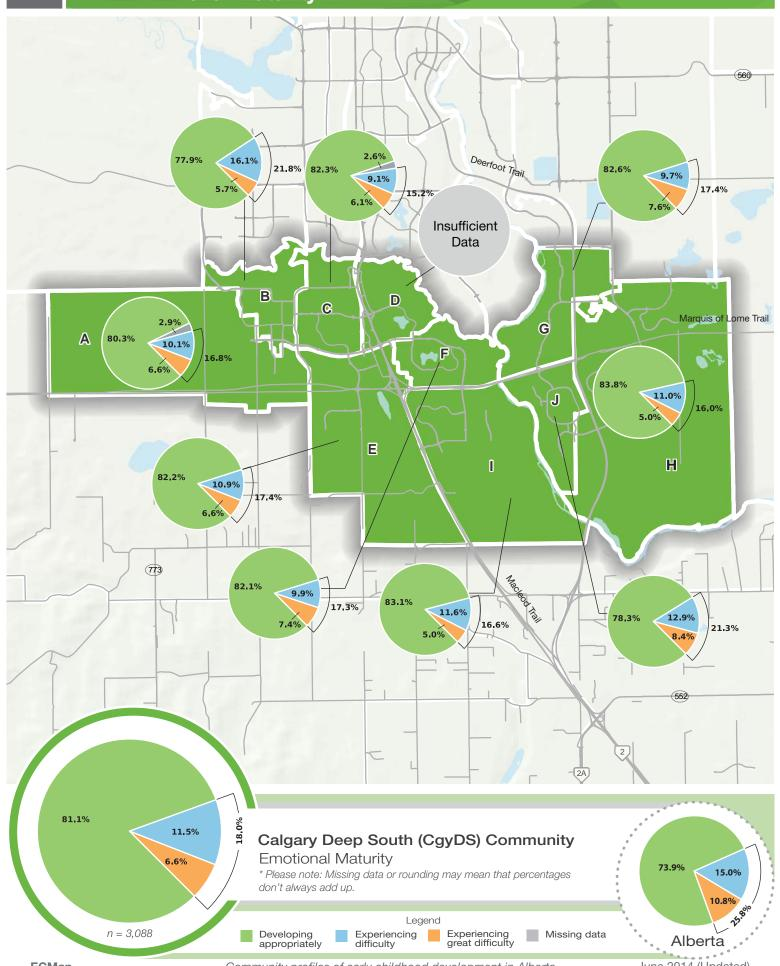
Based on Statistics Canada 2006 census data, which provides the most recent reliable provincewide data.

# Calgary Deep South EDI - Physical Health and Well-being

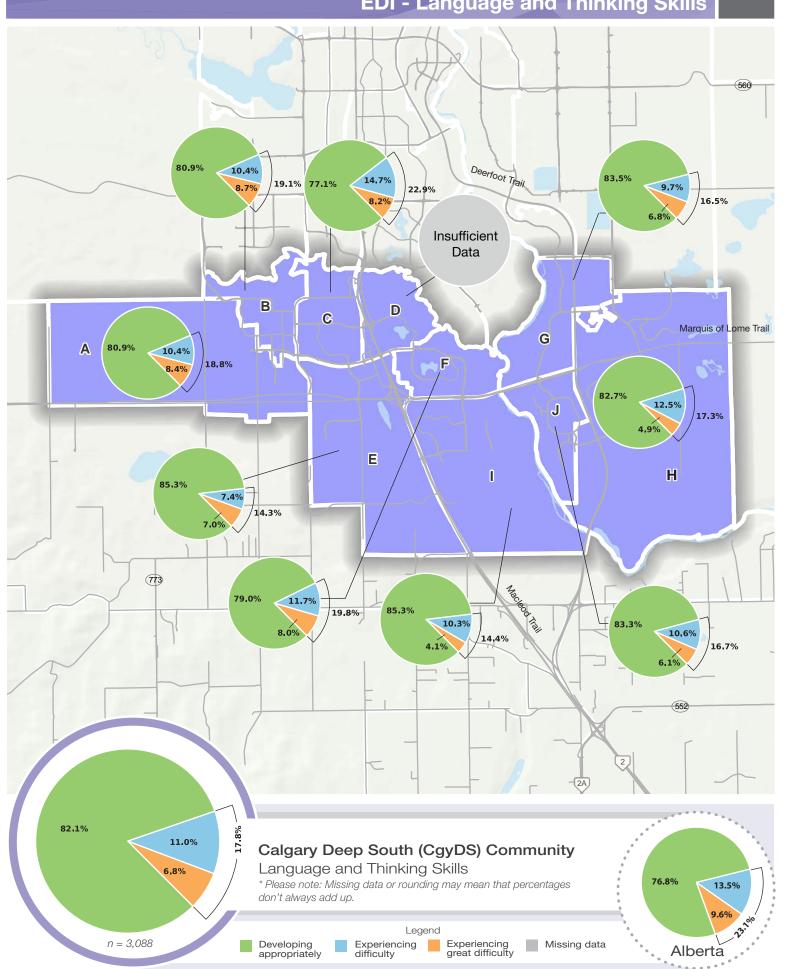




# Calgary Deep South EDI - Emotional Maturity

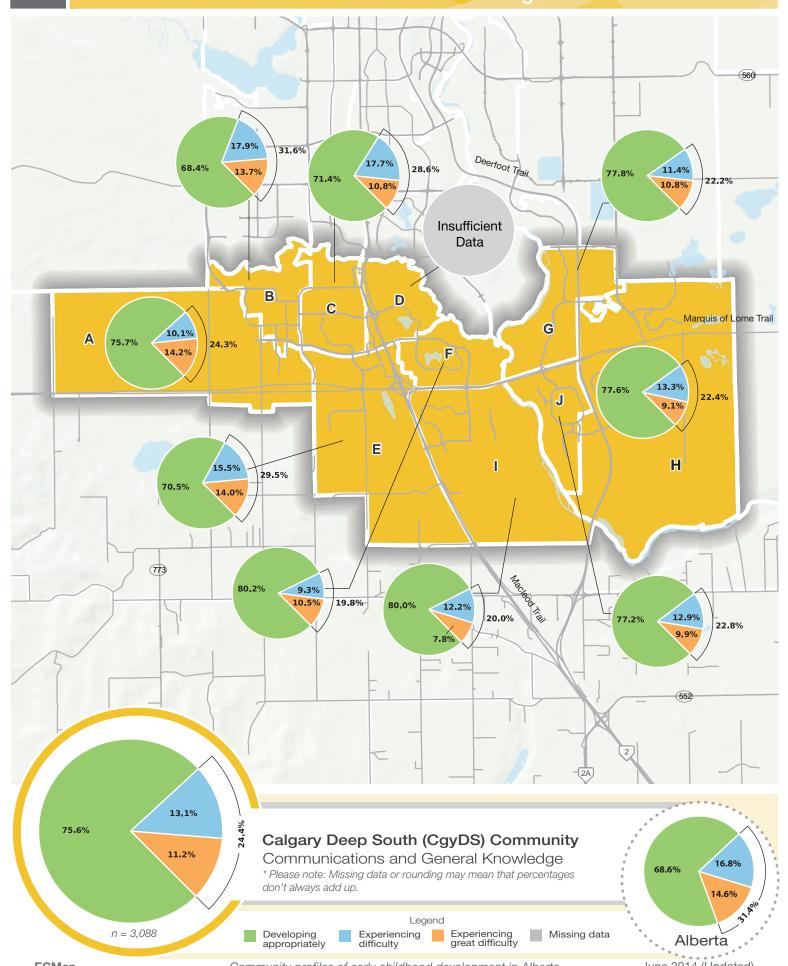


# Calgary Deep South EDI - Language and Thinking Skills



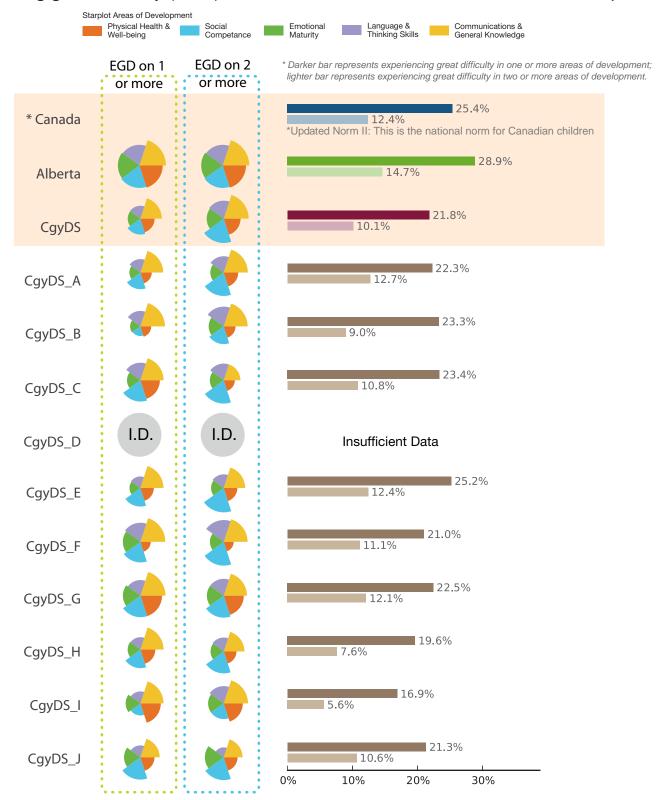
# **Calgary Deep South**

# **EDI - Communications and General Knowledge**



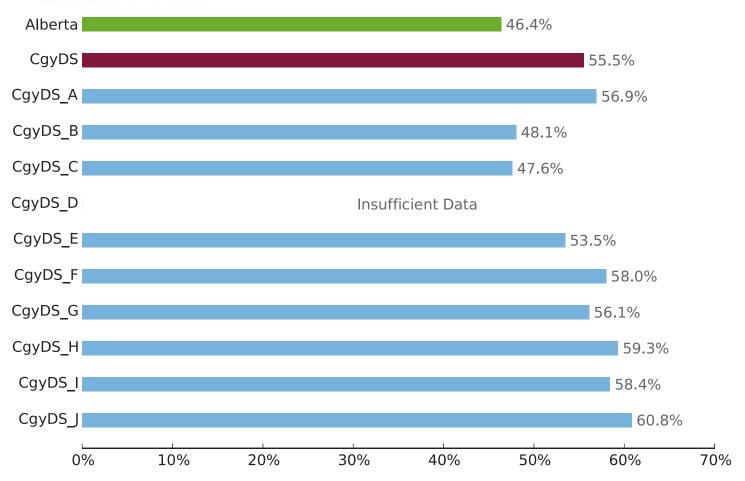
# Calgary Deep South EDI - Experiencing Great Difficulty

### Experiencing great difficulty (EGD) in one or more and two or more areas of development



## Developing appropriately in all areas of development

\* Please note: Canadian norm not available.



# **Calgary Deep South**

## **Community Resources**

## Community resources summary

This is a list of the community resources accessed by the community both within and outside it's boundary as identified by coalitions using an ECMap template. Further research is being done on these resources.

### # of resources

1082

**Total** 

### mapped Resource type 343 Park or trail 249 Other ECD parks; recreation; or community centre asset 164 Playground 113 Licensed family day homes 34 Spiritual centre 31 Schools 24 Licensed day care centre 20 Playschool/Preschool 18 Portable ECD parks; recreation or community centre asset 13 Other ECD arts; music and culture asset 11 Other ECD asset 10 Physician office only 10 Community hall or community league facility 8 Recreation centre or community centre 7 Other early learning and care asset 4 Head Start/Pre-Kindergarten 4 Child- or family-serving agency or organization 4 Disability organizations 3 Other ECD health asset 3 Portable ECD early learning and care 2 Child and Family Services Authority (CFSA) 2 Community health centre or public health centre 1 First Nations; Inuit and/or Métis organization Hospital 1 Library 1 Mental health services centre 1 Portable ECD health support

To see the community resource map for this community, please click here. This map can also be found on the report USB stick. Please refer to the README.pdf file on the report USB stick for more information.