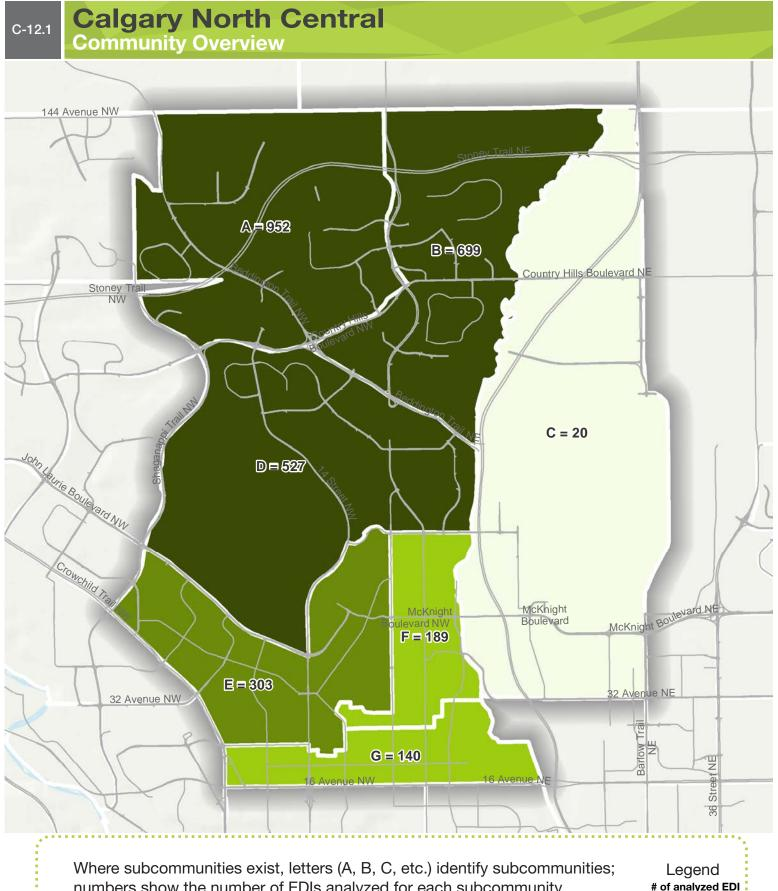


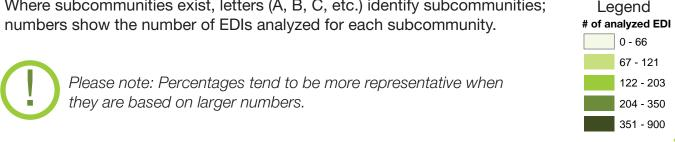
June 2014 (Updated)

Calgary North Central









Calgary North Central Additional Community Information

EDI Summary:

Number of EDIs available: 3,917

Number of EDIs used in analysis:2,830

% of special needs: 2.1%

Age at EDI completion and gender

	Age Groups —							
Gender	≤ 5yrs 2mos N (%)	5yrs 3mos - 5yrs 6mos N (%)	5yrs 7mos - 5yrs 10mos N (%)	> 5yrs 11mos N (%)	Total N (%)			
F	212 (7.5%)	471 (16.6%)	481 (17.0%)	264 (9.3%)	1,428 (50.5%)			
MS	163 (5.8%)	414 (14.6%)	446 (15.8%)	360 (12.7%)	1,383 (48.9%)			
FYMN	375 (13.3%)	885 (31.3%)	927 (32.8%)	624 (22.0%)	2,830 (100%)			

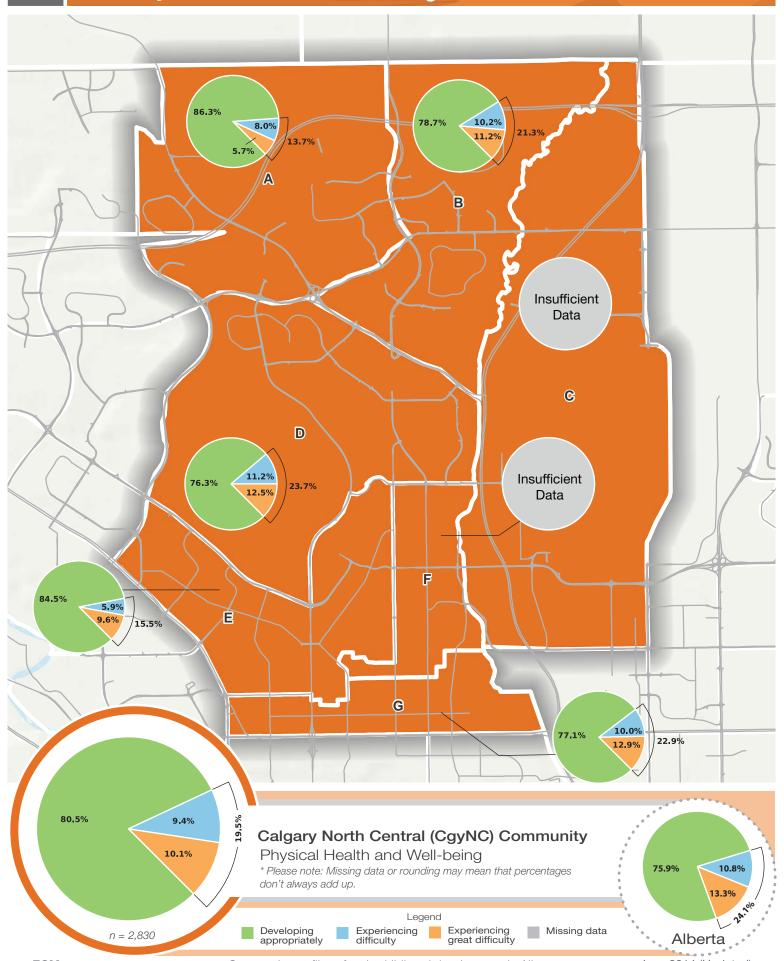
^{*} Please note: The total number of boys and girls in each category may not add up to an exact total because gender may not have been identifed in all questionnaires.

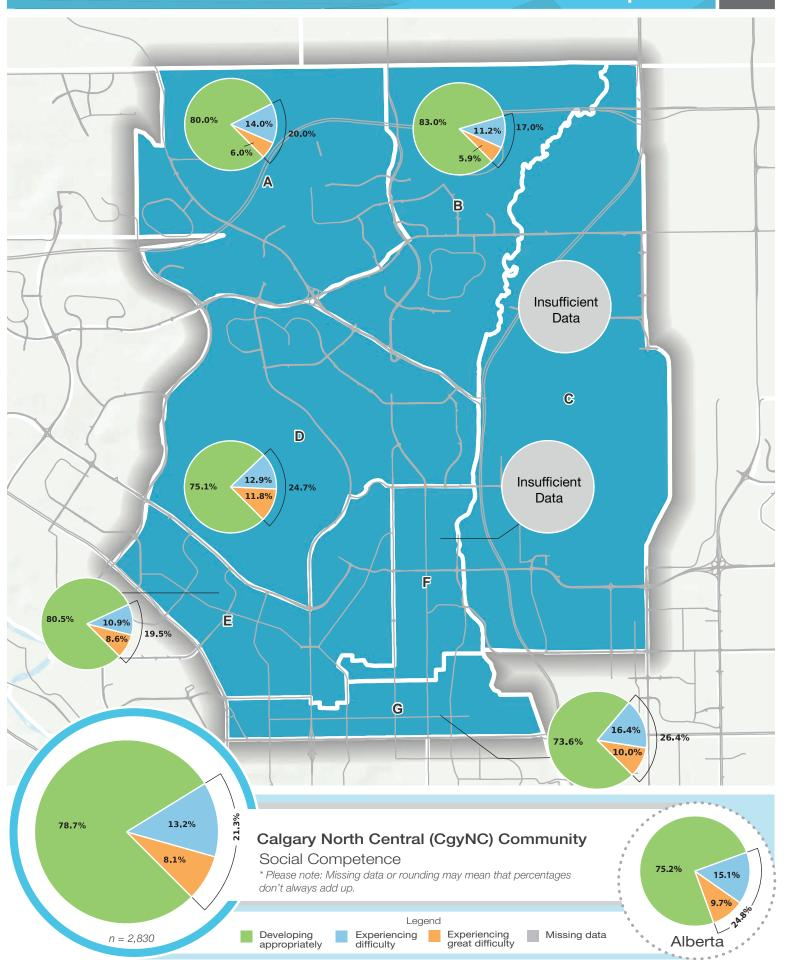
Calgary North Central (CgyNC) Demographics

	CgyNC	Alberta		CgyNC	Alberta
Population	145,506	3,273,778	Unemployment rate	3.8%	4.4%
Children 0-4 years	9,375 (6.4%)	201,365 (6.2%)	Female labour force participation rate	68.6%	66.3%
Median income in 2005 of population 15 years and older	\$30,374.84	\$28,239.14	Percentage of residents with first language other than English/French	22.1%	16.8%
			Percentage of immigrants	22.2%	15.0%

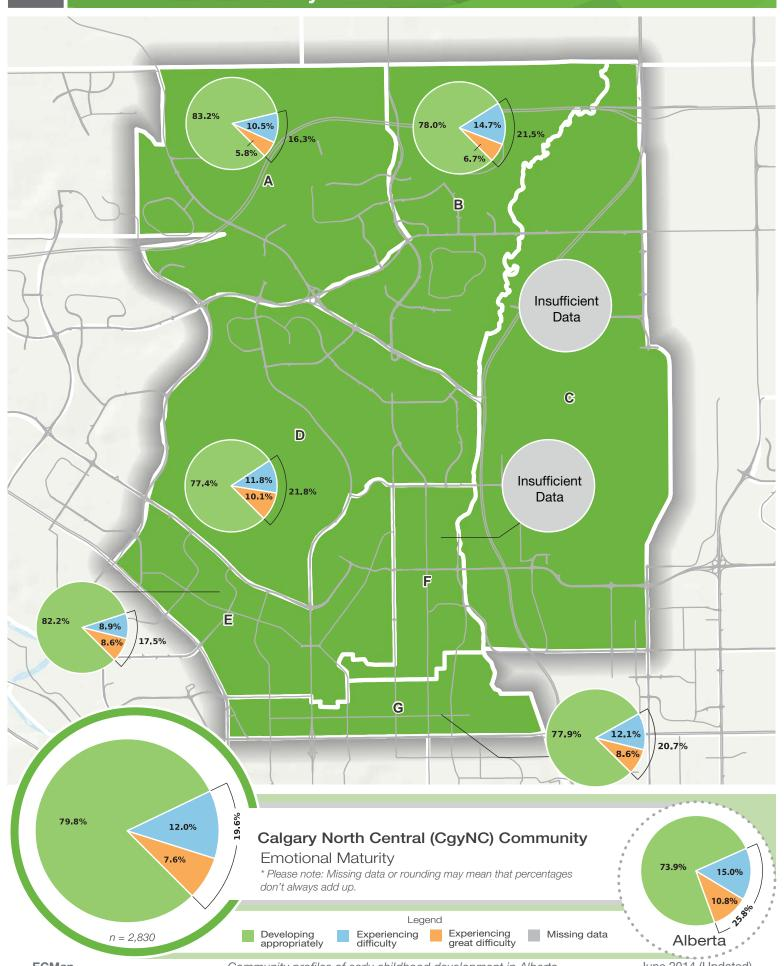
Based on Statistics Canada 2006 census data, which provides the most recent reliable provincewide data.

Calgary North Central EDI - Physical Health and Well-being

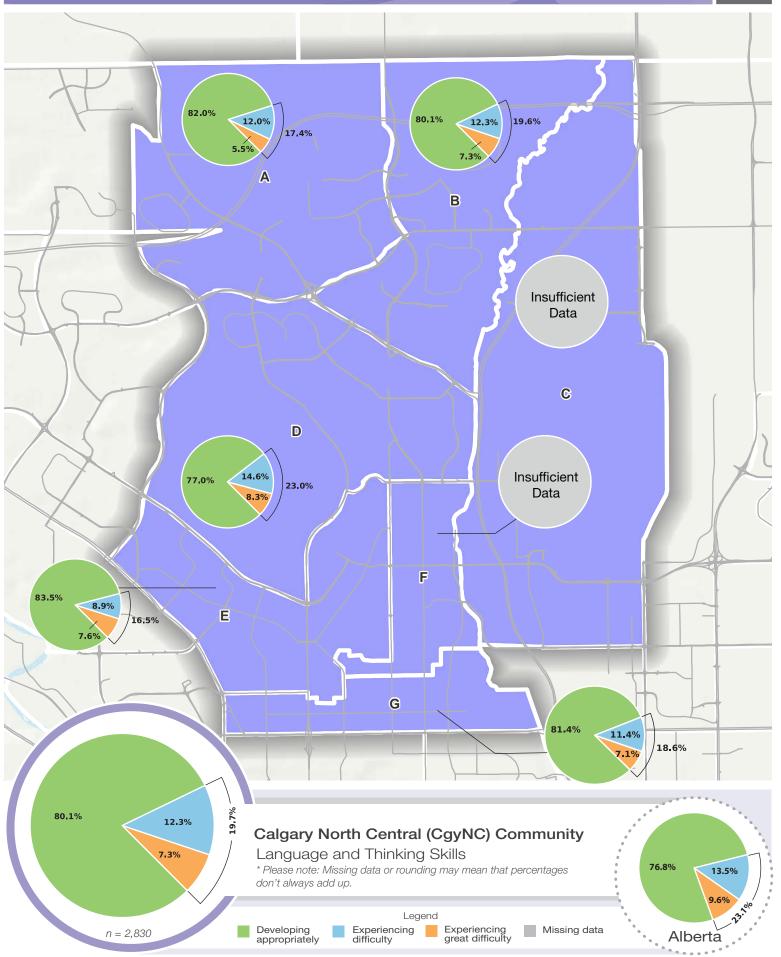




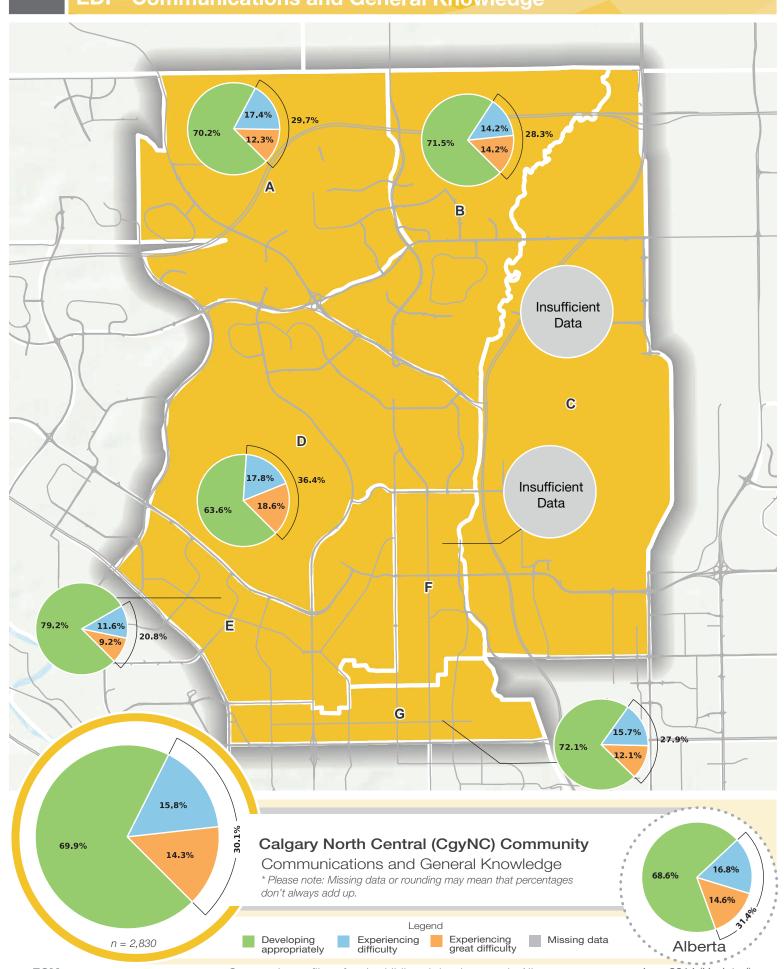
Calgary North Central EDI - Emotional Maturity



Calgary North Central EDI - Language and Thinking Skills

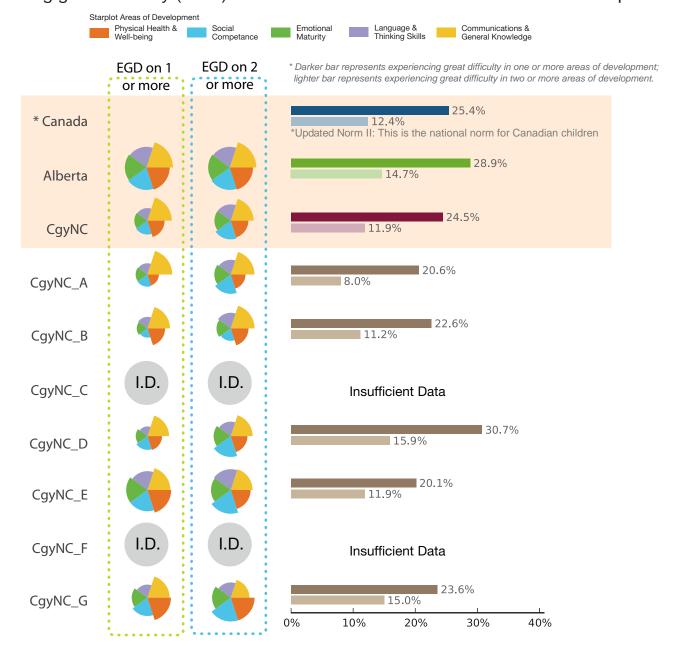


Calgary North Central
EDI - Communications and General Knowledge



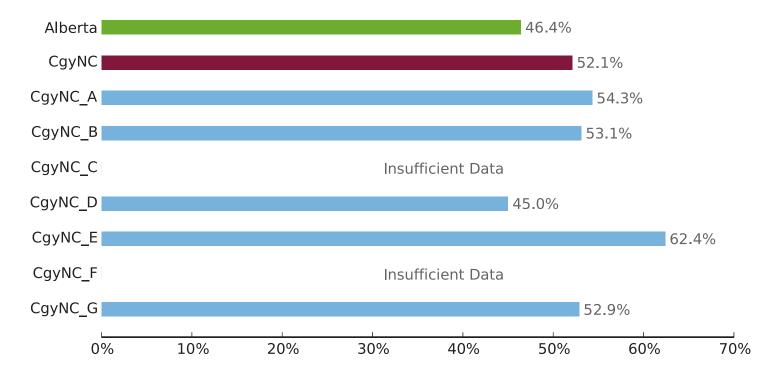
Calgary North Central EDI - Experiencing Great Difficulty

Experiencing great difficulty (EGD) in one or more and two or more areas of development



Developing appropriately in all areas of development

* Please note: Canadian norm not available.



Calgary North Central Community Resources

Community resources summary

This is a list of the community resources accessed by the community both within and outside it's boundary as identified by coalitions using an ECMap template. Further research is being done on these resources.

of

resources

mapped	Resource type		
328	Other ECD parks; recreation; or community centre asset		
174	Park or trail		
169	Playground		
70	Schools		
40 Other early learning and care asset			
24	Playschool/Preschool		
23	Licensed day care centre		
22	Child- or family-serving agency or organization		
21	Community hall or community league facility		
20	Food support		
10	Licensed family day homes		
9	Other ECD asset		
8	Recreation centre or community centre		
8	Spiritual centre		
6	Physician office only		
5	Cultural/ethnic group organization or facility		
4	Library		
4	Other ECD health asset		
2	Hospital		
2	Portable ECD parks; recreation or community centre asset		
2	Disability organizations		
1	First Nations; Inuit and/or Métis organization		
1	Head Start/Pre-Kindergarten		
1	Art gallery or museum		
1	Low income/poverty family support		
1	Other ECD arts; music and culture asset		
1	Child and Family Services Authority (CFSA)		
1	Other child- and family-serving asset		
1	Parent Link Centre		
1	Settlement agency or other immigrant/refugee/newcomer organization		
1	Community health centre or public health centre		
961	Total		
To	see the community resource map for this community, please click here.		

This map can also be found on the report USB stick. Please refer to the README.pdf file on the report USB stick for more information.