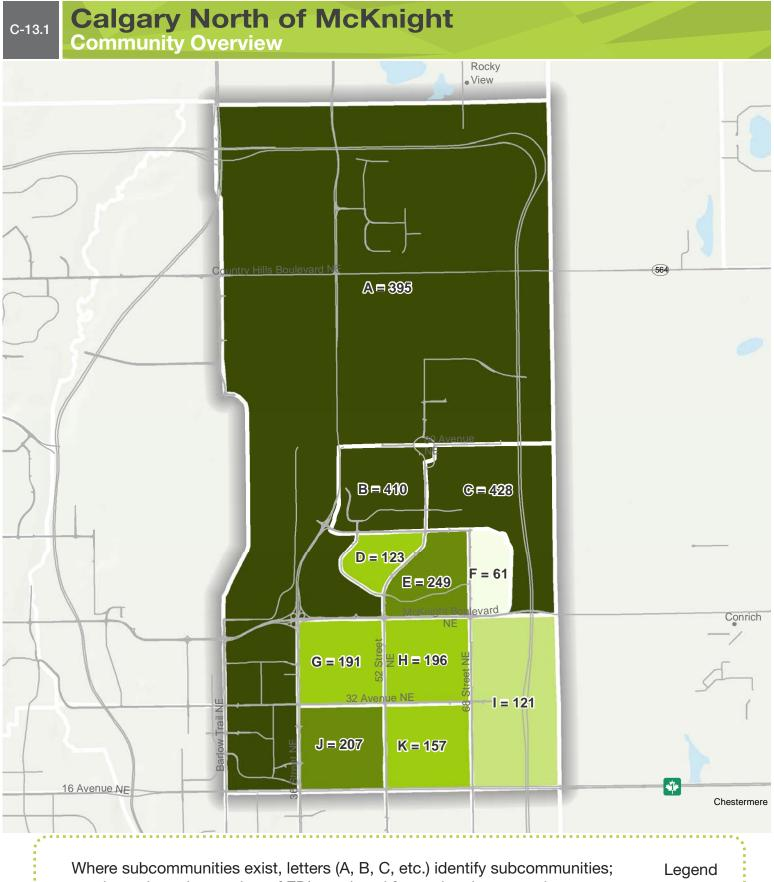


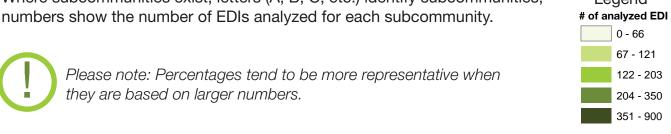
June 2014 (Updated)

Calgary North of McKnight









Calgary North of McKnight Additional Community Information

EDI Summary:

Number of EDIs available: 3,609

Number of EDIs used in analysis:2,538

% of special needs: 1.9%

Age at EDI completion and gender

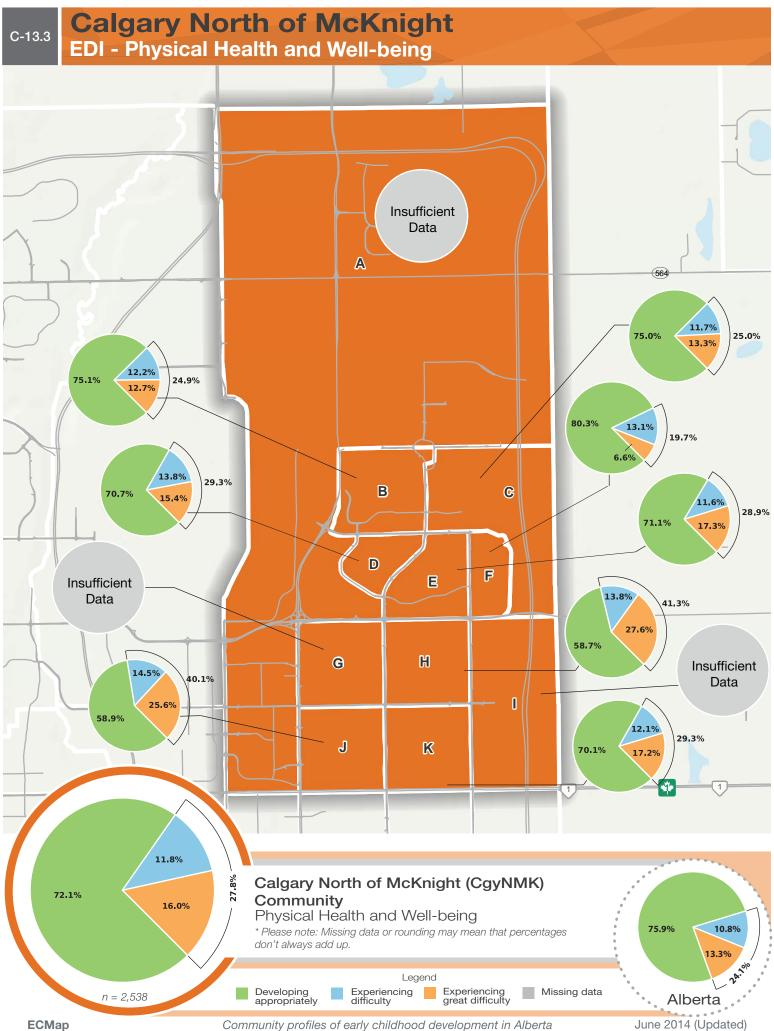
	Age Groups —						
Gender	≤ 5yrs 2mos N (%)	5yrs 3mos - 5yrs 6mos N (%)	5yrs 7mos - 5yrs 10mos N (%)	> 5yrs 11mos N (%)	Total N (%)		
FS	247 (9.7%)	426 (16.8%)	428 (16.9%)	125 (4.9%)	1,226 (48.3%)		
M	287 (11.3%)	430 (16.9%)	405 (16.0%)	190 (7.5%)	1,312 (51.7%)		
FYMS	534 (21.0%)	856 (33.7%)	833 (32.8%)	315 (12.4%)	2,538 (100%)		

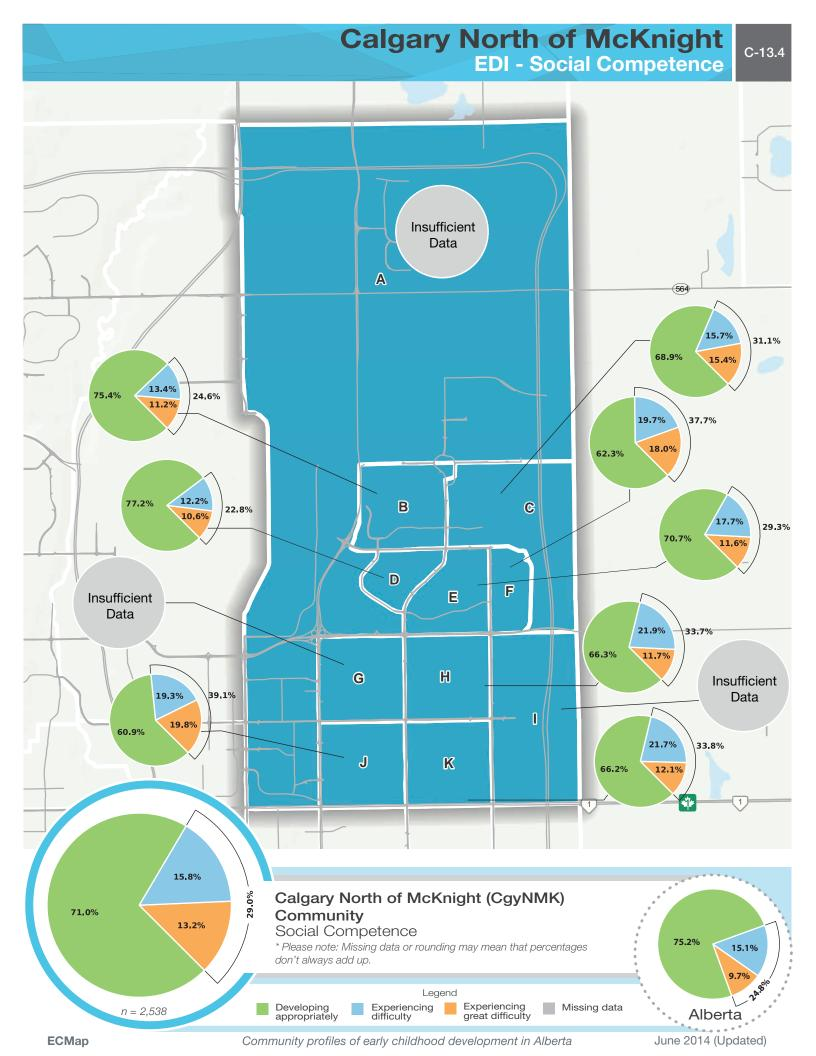
^{*} Please note: The total number of boys and girls in each category may not add up to an exact total because gender may not have been identifed in all questionnaires.

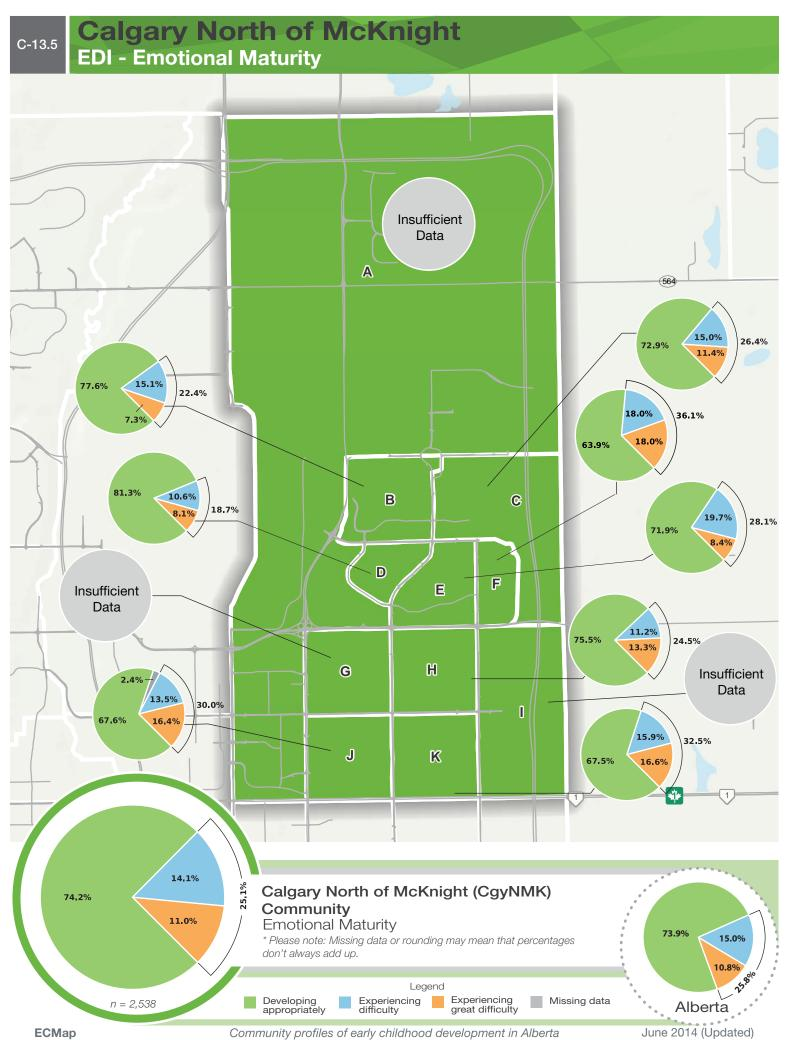
Calgary North of McKnight (CgyNMK) Demographics

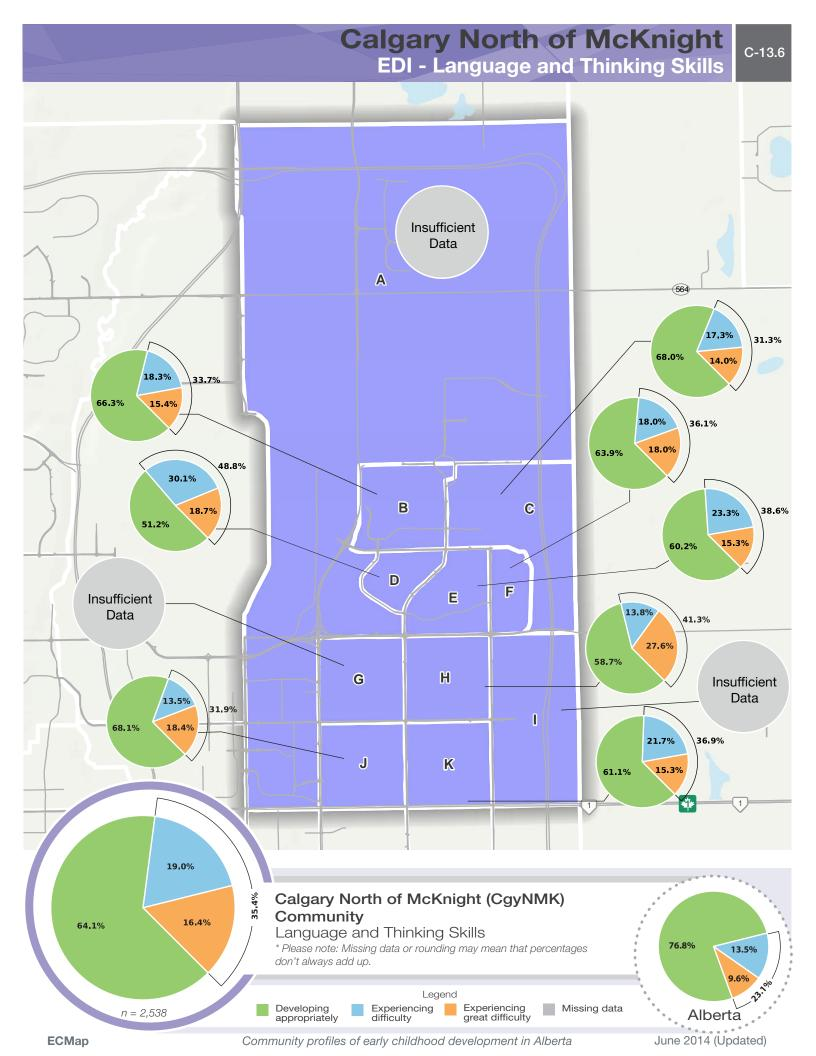
	CgyNMK	Alberta		CgyNMK	Alberta
Population	105,450	3,273,778	Unemployment rate	4.5%	4.4%
Children 0-4 years	8,225 (7.8%)	201,365 (6.2%)	Female labour force participation rate	71.0%	66.3%
Median income in 2005 of population 15 years and older	\$23,851.56	\$28,239.14	Percentage of residents with first language other than English/French	42.9%	16.8%
			Percentage of immigrants	38.5%	15.0%

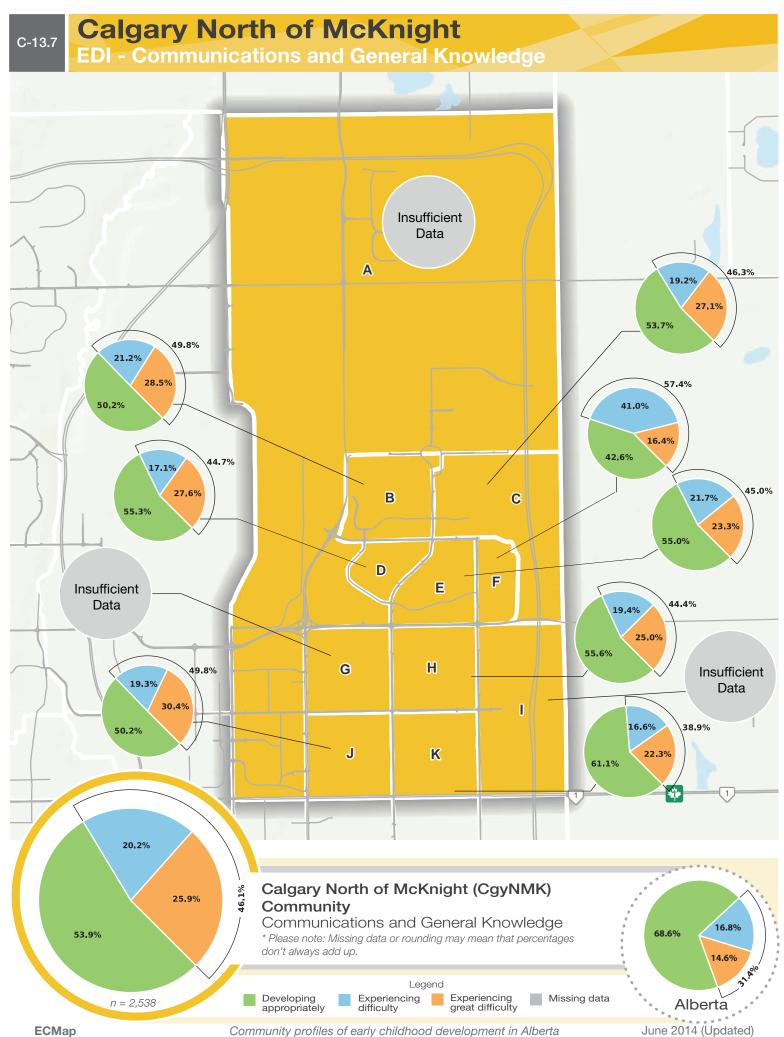
Based on Statistics Canada 2006 census data, which provides the most recent reliable provincewide data.





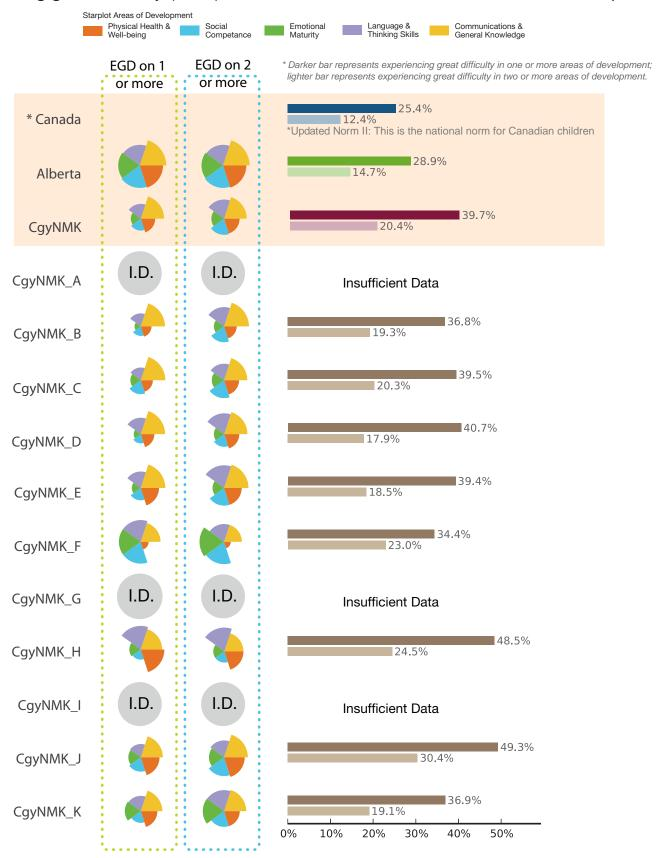






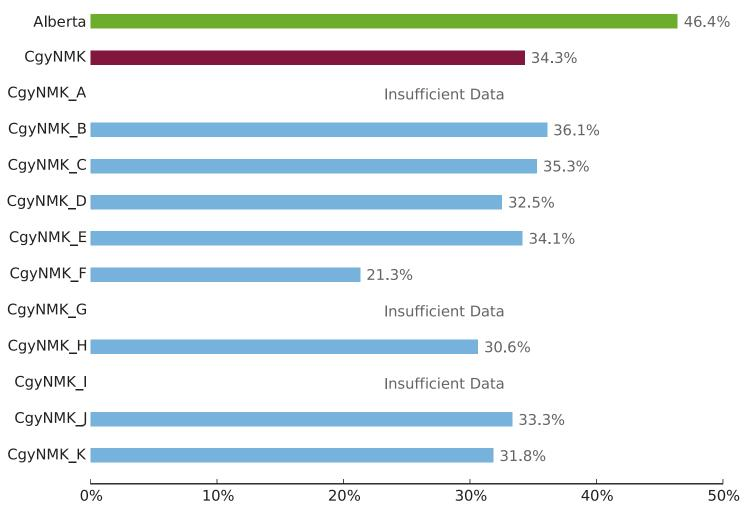
Calgary North of McKnight EDI - Experiencing Great Difficulty

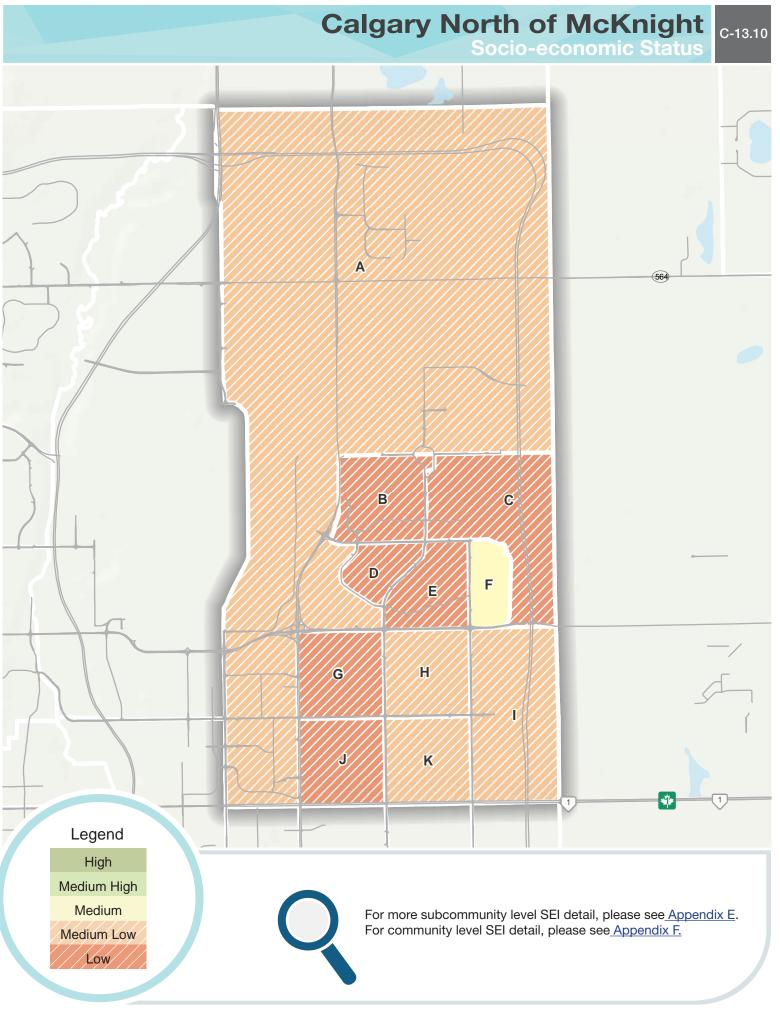
Experiencing great difficulty (EGD) in one or more and two or more areas of development



Developing appropriately in all areas of development

* Please note: Canadian norm not available.





Calgary North of McKnight Community Resources

Community resources summary

This is a list of the community resources accessed by the community both within and outside it's boundary as identified by coalitions using an ECMap template. Further research is being done on these resources.

of

resources

mapped	Resource type
147	Other ECD parks; recreation; or community centre asset
121	Park or trail
87	Playground
87	Schools
37	Licensed family day homes
36	Spiritual centre
35	Licensed day care centre
29	Other ECD asset
25	Community hall or community league facility
20	Physician office only
19	Playschool/Preschool
18	Other early learning and care asset
12	Cultural/ethnic group organization or facility
6	Other ECD health asset
4	Head Start/Pre-Kindergarten
3	Library
3	Child and Family Services Authority (CFSA)
3	Recreation centre or community centre
3	Settlement agency or other immigrant/refugee/newcomer organization
2	Hospital
2	Community health centre or public health centre
2	Disability organizations
1	Other ECD arts; music and culture asset
1	Other ECD religious or spiritual asset
1	Parent Link Centre
1	Child- or family-serving agency or organization
705	Total

To see the community resource map for this community, please click here. This map can also be found on the report USB stick. Please refer to the README.pdf file on the report USB stick for more information.