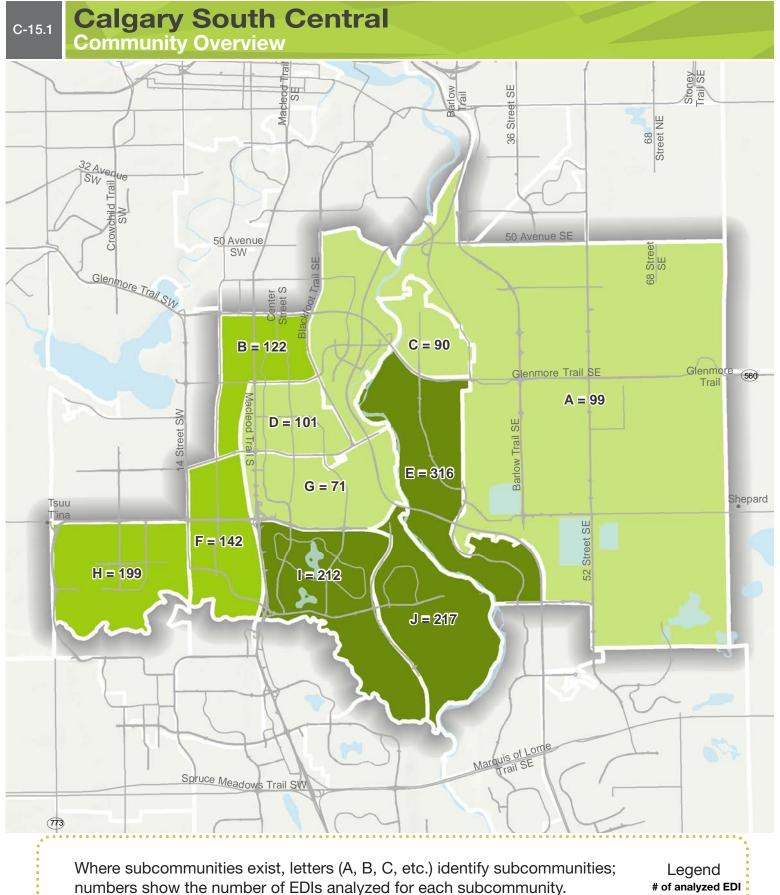


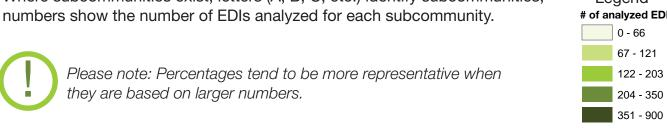
June 2014 (Updated)

Calgary South Central









Calgary South Central Additional Community Information

EDI Summary:

Number of EDIs available: 2,063

Number of EDIs used in analysis: 1,569

% of special needs: 2.7%

Age at EDI completion and gender

	Age Groups —							
Gender	≤ 5yrs 2mos N (%)	5yrs 3mos - 5yrs 6mos N (%)	5yrs 7mos - 5yrs 10mos N (%)	> 5yrs 11mos N (%)	Total N (%)			
F	101 (6.4%)	235 (15.0%)	245 (15.6%)	167 (10.6%)	748 (47.7%)			
MS	84 (5.4%)	244 (15.6%)	271 (17.3%)	222 (14.1%)	821 (52.3%)			
FM	185 (11.8%)	479 (30.5%)	516 (32.9%)	389 (24.8%)	1,569 (100%)			

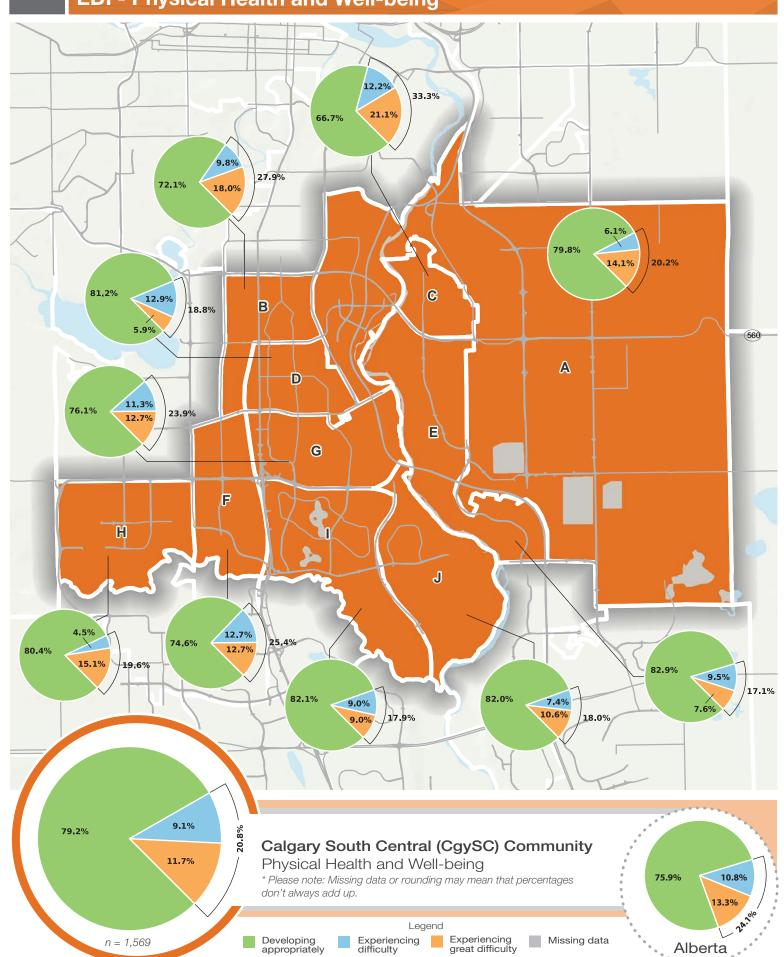
^{*} Please note: The total number of boys and girls in each category may not add up to an exact total because gender may not have been identifed in all questionnaires.

Calgary South Central (CgySC) Demographics

	CgySC	Alberta		CgySC	Alberta
Population	122,024	3,273,778	Unemployment rate	3.6%	4.4%
Children 0-4 years	5,645 (4.6%)	201,365 (6.2%)	Female labour force participation rate	68.8%	66.3%
Median income in 2005 of population 15 years and older	\$31,925.24	\$28,239.14	Percentage of residents with first language other than English/French	15.0%	16.8%
			Percentage of immigrants	18.0%	15.0%

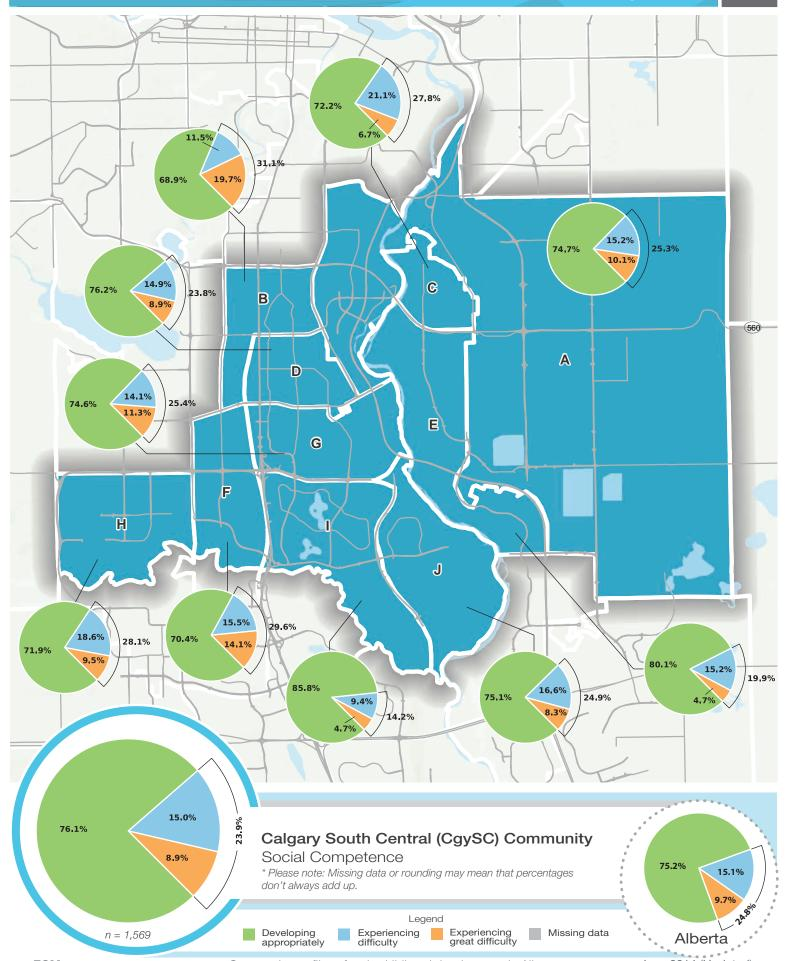
Based on Statistics Canada 2006 census data, which provides the most recent reliable provincewide data.

Calgary South Central EDI - Physical Health and Well-being



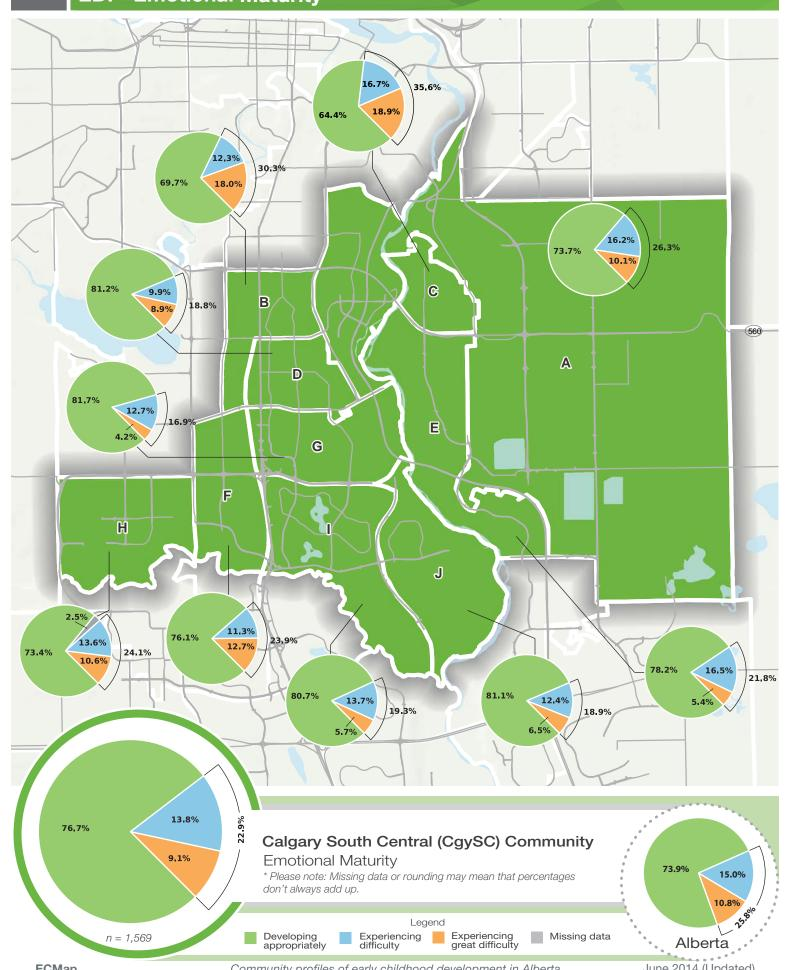
Calgary South Central EDI - Social Competence



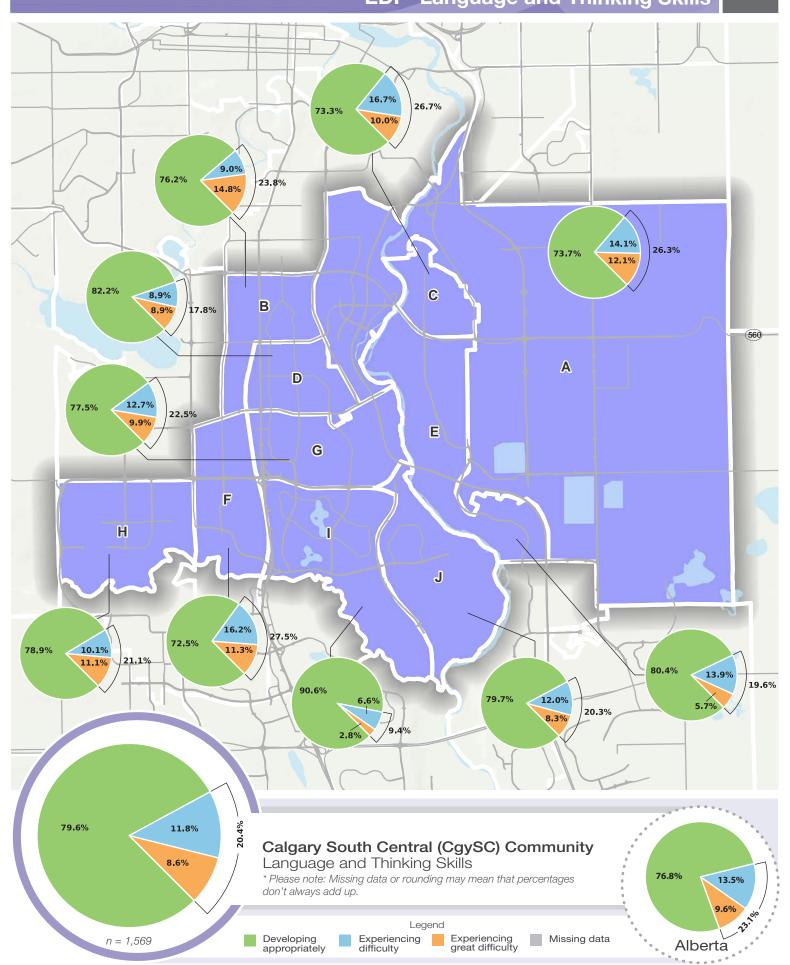


C-15.5

Calgary South Central EDI - Emotional Maturity

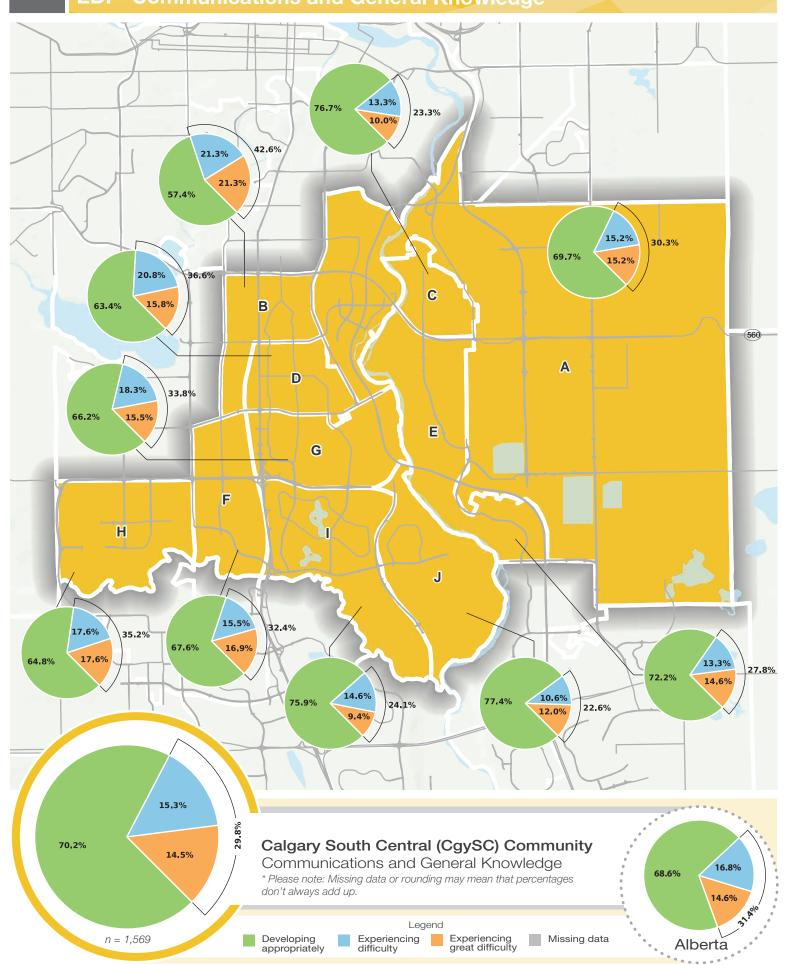


Calgary South Central EDI - Language and Thinking Skills



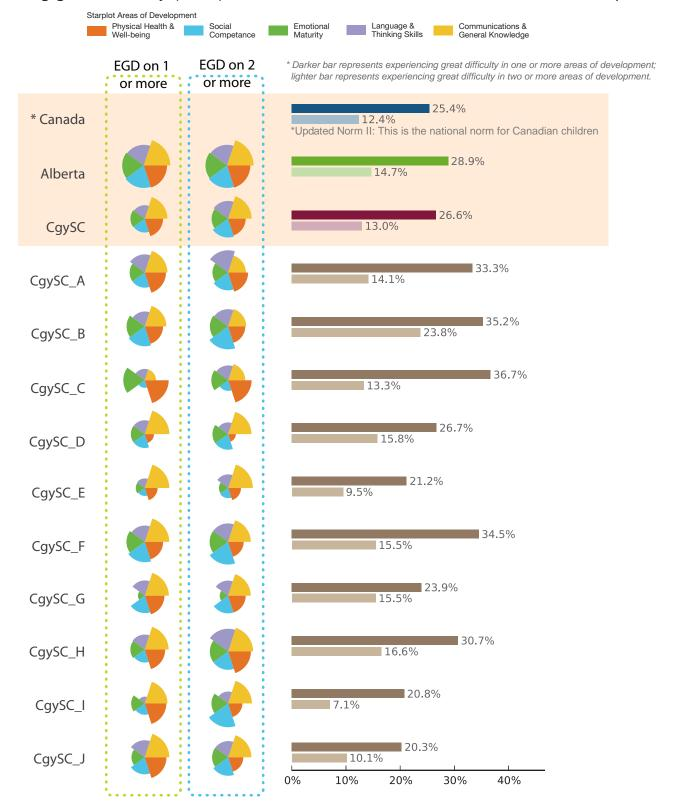
Calgary South Central

EDI - Communications and General Knowledge



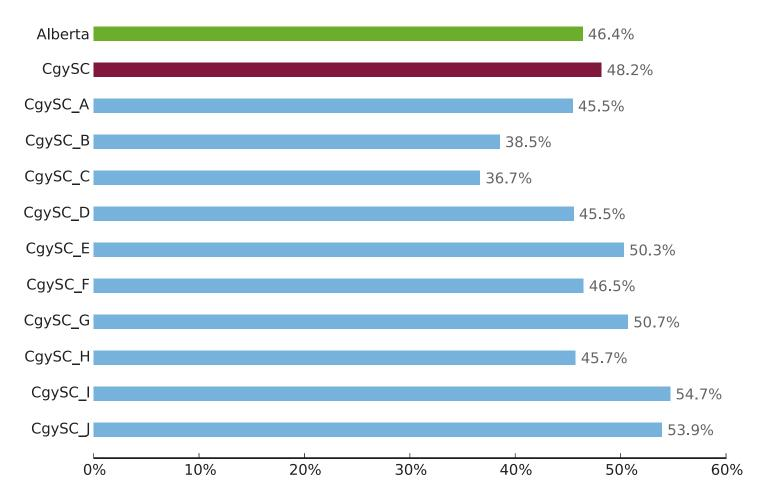
Calgary South Central EDI - Experiencing Great Difficulty

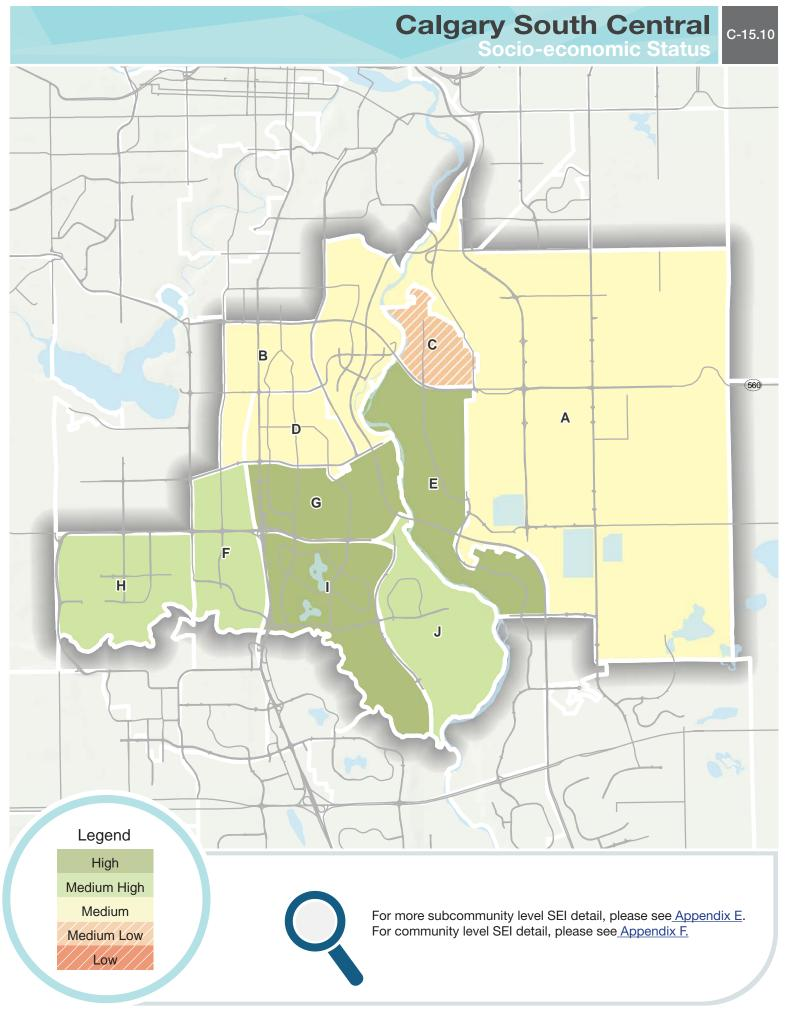
Experiencing great difficulty (EGD) in one or more and two or more areas of development



Developing appropriately in all areas of development

* Please note: Canadian norm not available.





Calgary South Central Community Resources

Community resources summary

This is a list of the community resources accessed by the community both within and outside it's boundary as identified by coalitions using an ECMap template. Further research is being done on these resources.

of

resources

mapped	Resource type
306	Other ECD parks; recreation; or community centre asset
254	Park or trail
126	Playground
74	Schools
34	Playschool/Preschool
31	Licensed day care centre
19	Community hall or community league facility
17	Recreation centre or community centre
16	Other early learning and care asset
10	Spiritual centre
5	Child- or family-serving agency or organization
3	Food support
3	Hospital
3	Other ECD health asset
3	Disability organizations
2	Library
2	Child and Family Services Authority (CFSA)
908	Total

To see the community resource map for this community, please click here. This map can also be found on the report USB stick. Please refer to the README.pdf file on the report USB stick for more information.