

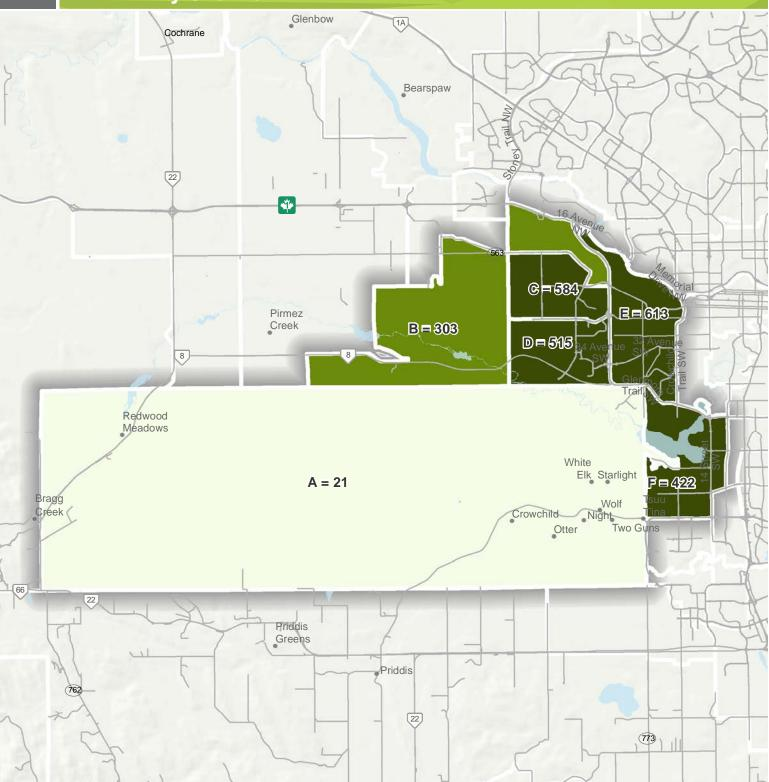
## **Calgary Southwest**





**ECMap** Early Child Development Mapping Project Alberta

### C-16.1 Calgary Southwest Community Overview



Where subcommunities exist, letters (A, B, C, etc.) identify subcommunities; numbers show the number of EDIs analyzed for each subcommunity.

Legend # of analyzed EDI 0 - 66 67 - 121 122 - 203 204 - 350 351 - 900



Please note: Percentages tend to be more representative when they are based on larger numbers.

**ECM**ap

### **EDI Summary:**

Number of EDIs available: 3,207 Number of EDIs used in analysis:2,458 % of special needs: 2.2%

### Age at EDI completion and gender

Age Groups						
5yrs 7mos - 5yrs 10mos   > 5yrs 11mos   Total     N (%)   N (%)   N (%)	5	5yrs 3mos - 5yrs 6mos N (%)	≤ 5yrs 2mos N (%)	Gender		
428 (17.4%) 248 (10.1%) 1,185 (48.2%)		363 (14.8%)	146 (5.9%)	F		
430 (17.5%) 335 (13.6%) 1,273 (51.8%)		374 (15.2%)	134 (5.5%)	MS		
858 (34.9%) 583 (23.7%) 2,458 (100%)		737 (30.0%)	280 (11.4%)	FEMA		
430 (17.5%) 335 (13.6%) 1	in each c	374 (15.2%) 737 (30.0%)	134 (5.5%) 280 (11.4%)			

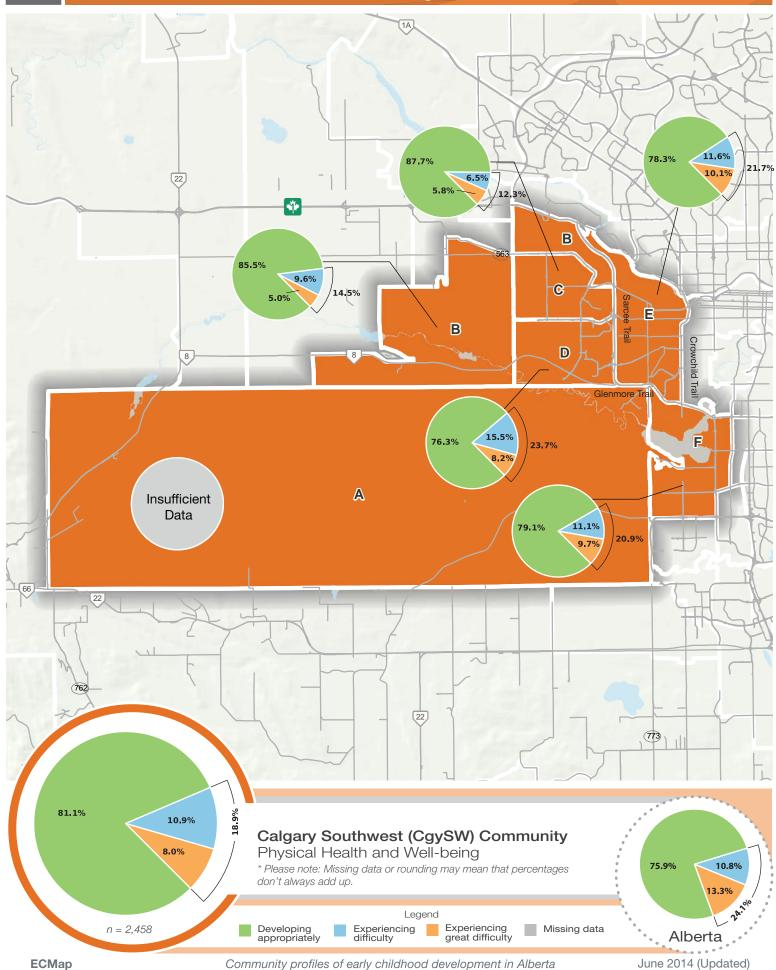
\* Please note: The total number of boys and girls in each category may not add up to an exact total because gender may not have been identifed in all questionnaires.

## Calgary Southwest (CgySW) Demographics

	CgySW	Alberta		CgySW	Alberta
Population	135,255	3,273,778	Unemployment rate	3.8%	4.4%
Children 0-4 years	7,880 (5.8%)	201,365 (6.2%)	Female labour force participation rate	65.7%	66.3%
Median income in 2005 of population 15 years and older	\$35,813.52	\$28,239.14	Percentage of residents with first language other than English/French	18.0%	16.8%
			Percentage of immigrants	19.9%	15.0%
	Ba	sed on Statistics Canada	2006 census data, which provides the most recent	t reliable provinc	cewide data.

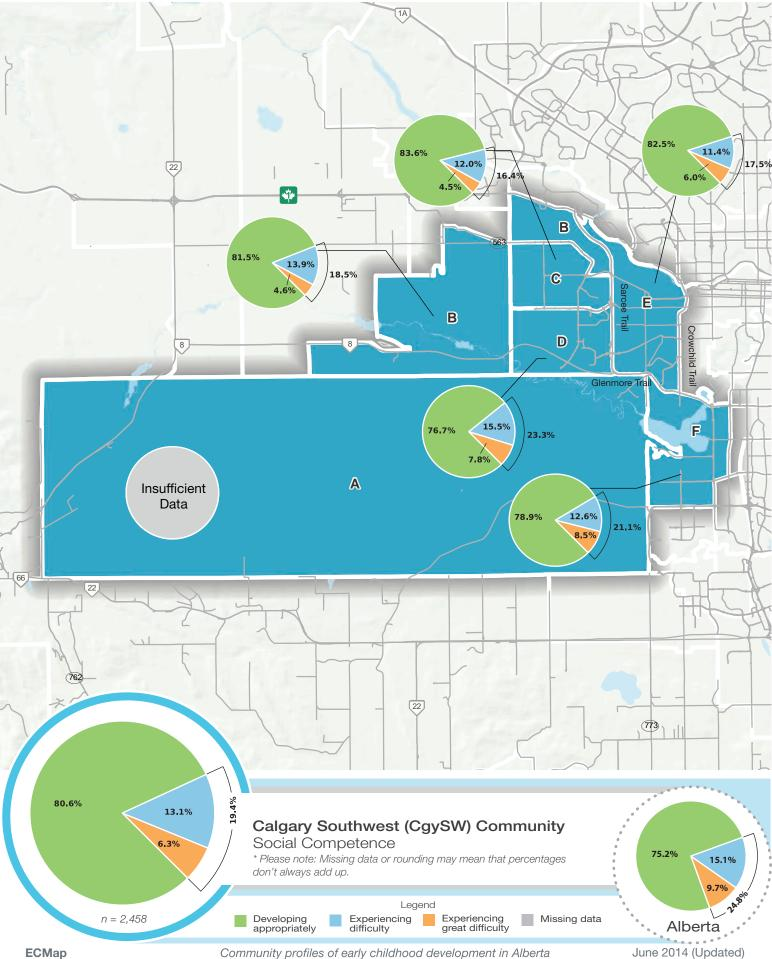
## **Calgary Southwest** EDI - Physical Health and Well-being

C-16.3



# Calgary Southwest EDI - Social Competence

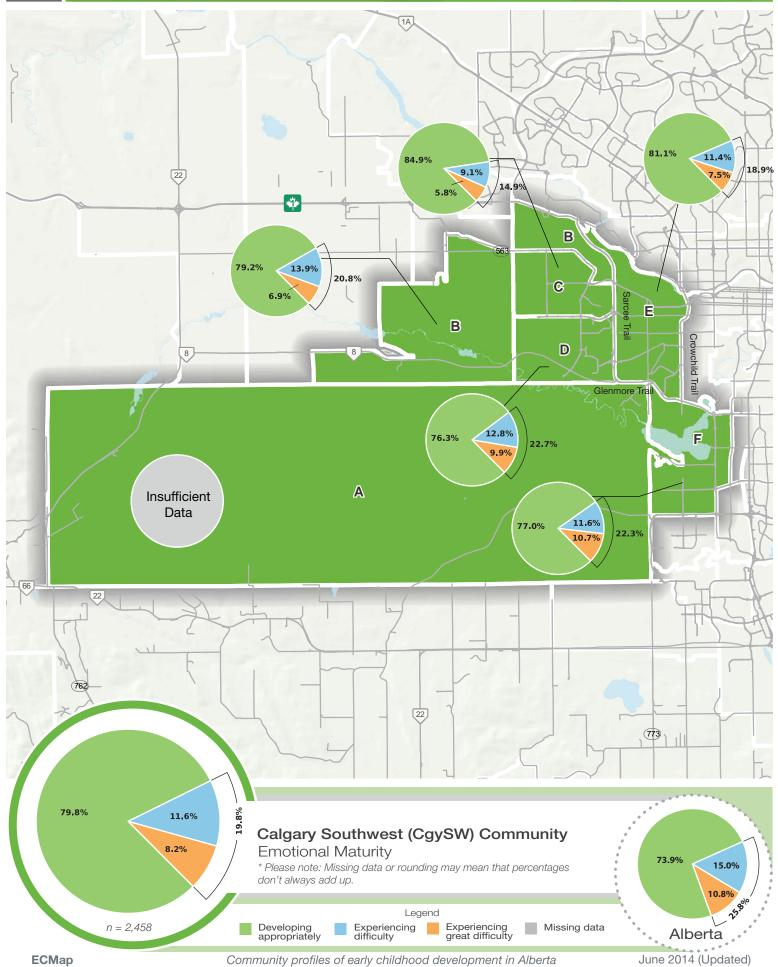
C-16.4



**ECM**ap

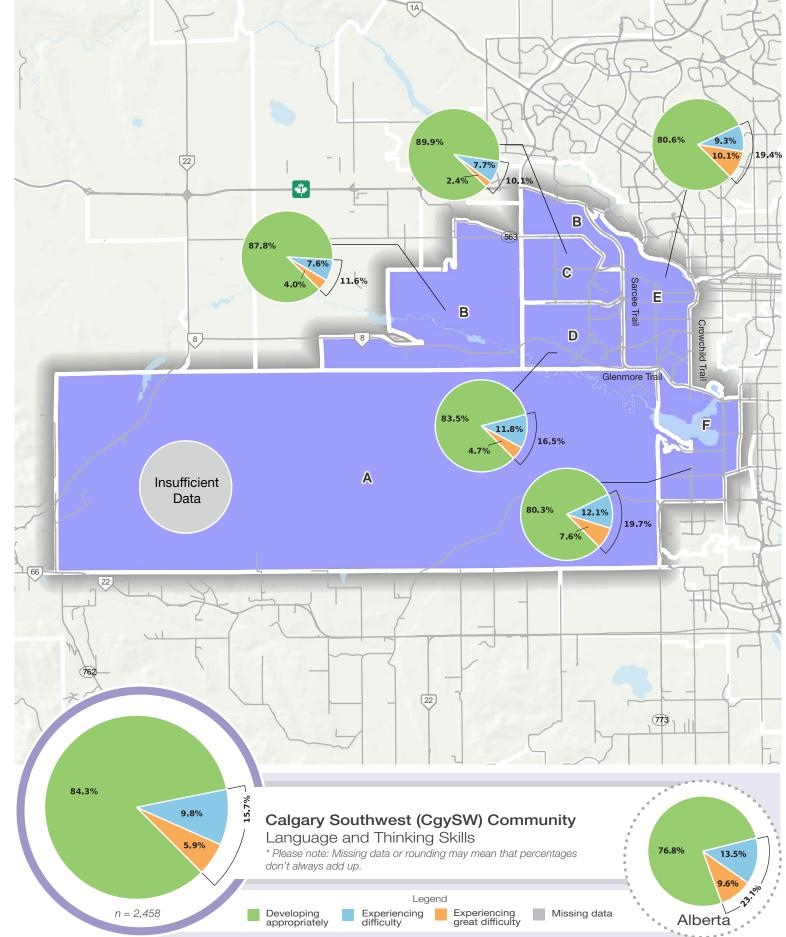
Community profiles of early childhood development in Alberta

## C-16.5 Calgary Southwest EDI - Emotional Maturity



**Calgary Southwest** EDI - Language and Thinking Skills

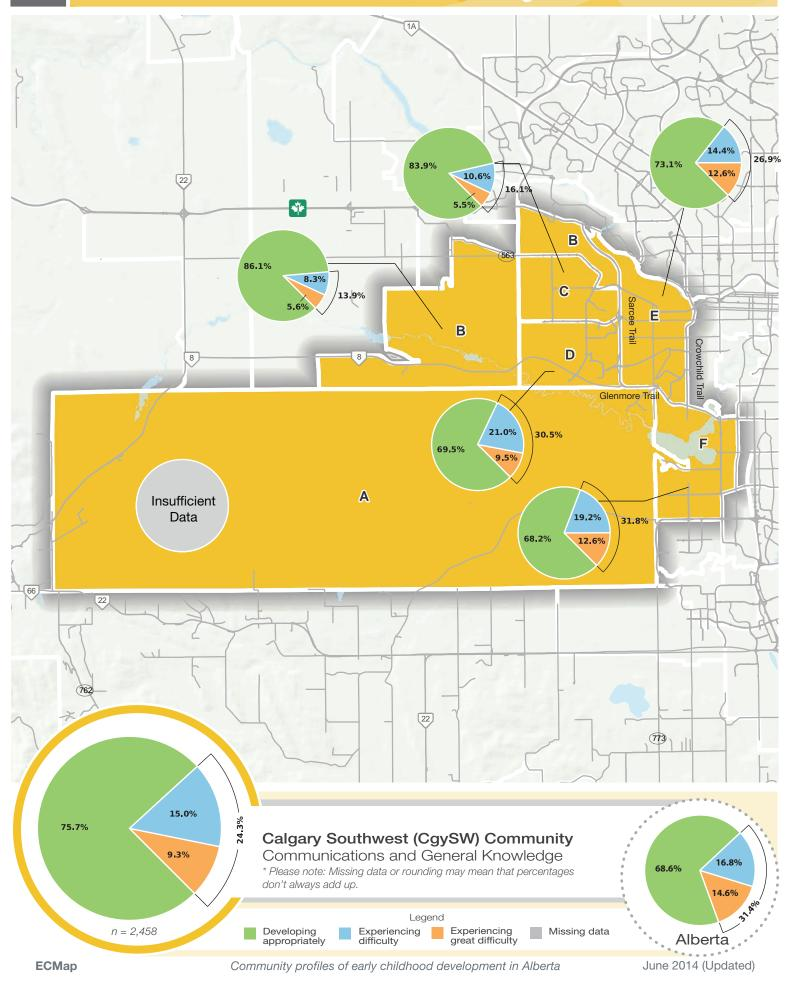




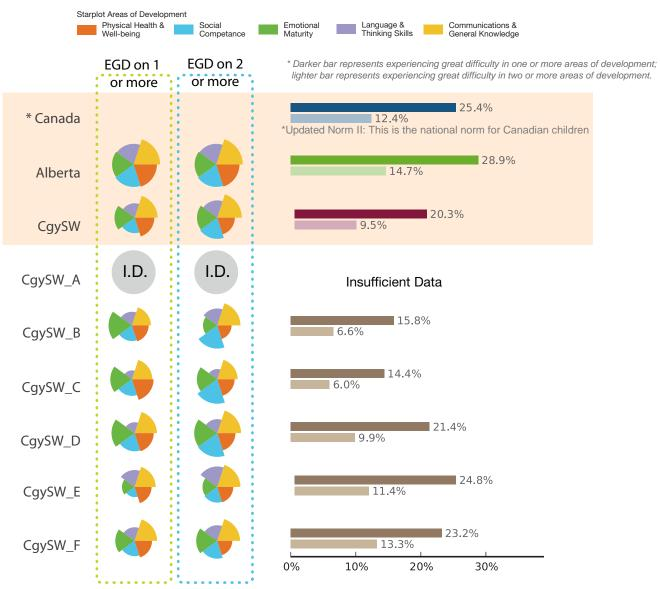
**ECM**ap

Community profiles of early childhood development in Alberta

June 2014 (Updated)



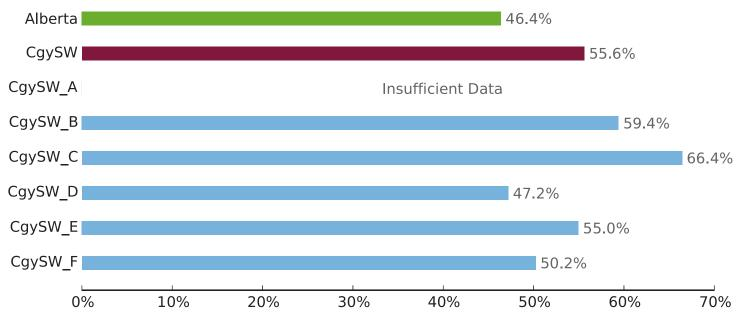
Experiencing great difficulty (EGD) in one or more and two or more areas of development

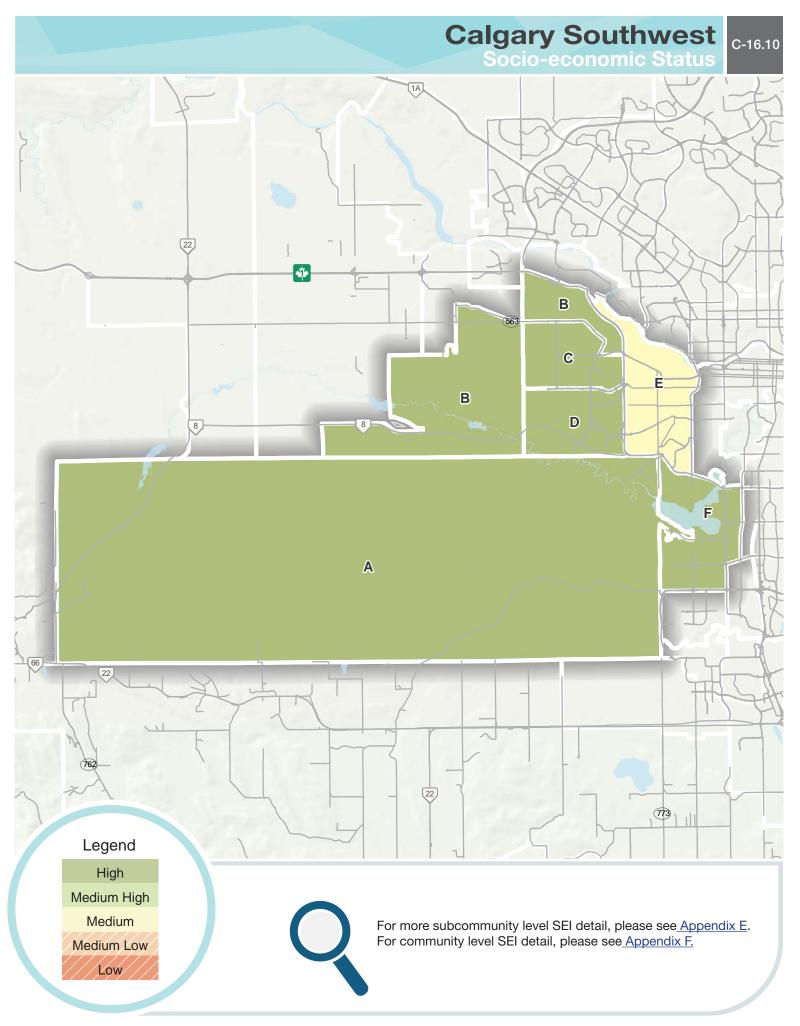


### Calgary Southwest EDI - Developing Appropriately

#### Developing appropriately in all areas of development

\* Please note: Canadian norm not available.





### Community resources summary

This is a list of the community resources accessed by the community both within and outside it's boundary as identified by coalitions using an ECMap template. Further research is being done on these resources.

resources					
mapped	Resource type				
273	Other ECD parks; recreation; or community centre asset				
202	Park or trail				
128	Playground				
73	Schools				
42	Playschool/Preschool				
41	Other early learning and care asset				
26	Licensed day care centre				
22	Community hall or community league facility				
17	Other medical practitioner office				
14	Spiritual centre				
10	Child- or family-serving agency or organization				
7	Art gallery or museum				
5	Other ECD health asset				
5	Physician office only				
4	Hospital				
4	Other ECD asset				
4	Recreation centre or community centre				
4	Disability organizations				
3	Library				
3	Other ECD arts; music and culture asset				
3	Child and Family Services Authority (CFSA)				
3	Cultural/ethnic group organization or facility				
2	Head Start/Pre-Kindergarten				
2	Other ECD marginalized community support asset				
2	Other child- and family-serving asset				
1	Other ECD religious or spiritual asset				
1	Parent Link Centre				
1	Community health centre or public health centre				
1	Delegated First Nation Agencies				
903	Total				