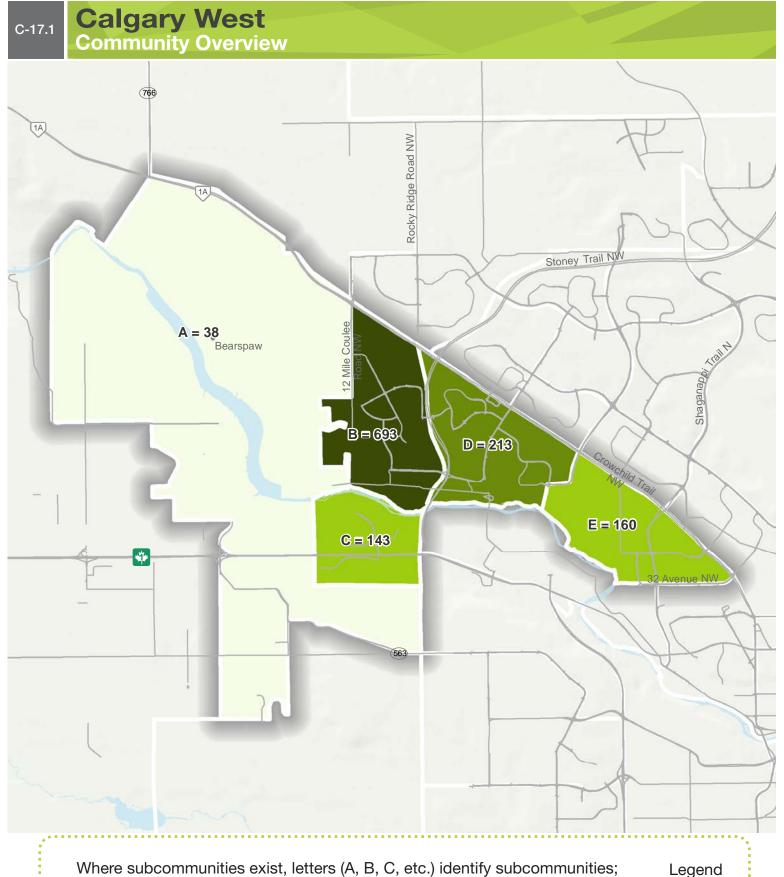


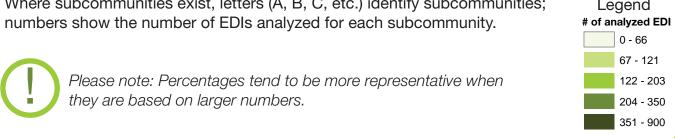
June 2014 (Updated)

# **Calgary West**









## **EDI Summary:**

Number of EDIs available: 1,501

Number of EDIs used in analysis: 1,247

% of special needs: 1.8%

### Age at EDI completion and gender

	Age Groups —							
Gender	≤ 5yrs 2mos N (%)	5yrs 3mos - 5yrs 6mos N (%)	5yrs 7mos - 5yrs 10mos N (%)	> 5yrs 11mos N (%)	Total N (%)			
F	78 (6.3%)	177 (14.2%)	210 (16.8%)	133 (10.7%)	598 (48.0%)			
MS	45 (3.6%)	206 (16.5%)	236 (18.9%)	162 (13.0%)	649 (52.0%)			
FM	123 (9.9%)	383 (30.7%)	446 (35.8%)	295 (23.7%)	1,247 (100%)			

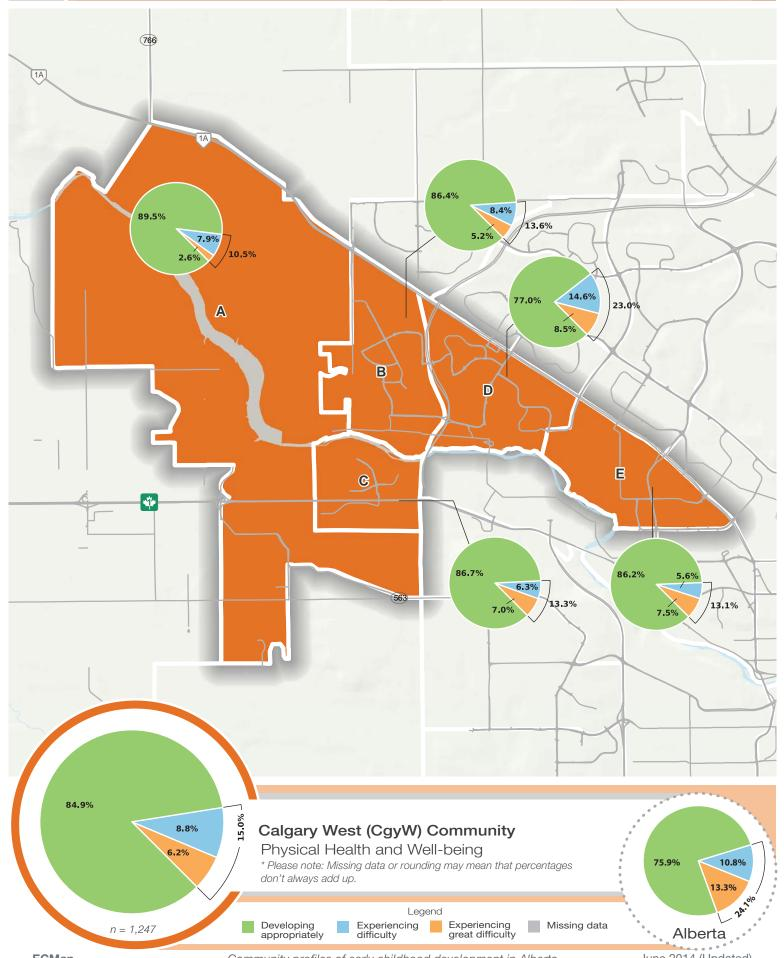
<sup>\*</sup> Please note: The total number of boys and girls in each category may not add up to an exact total because gender may not have been identifed in all questionnaires.

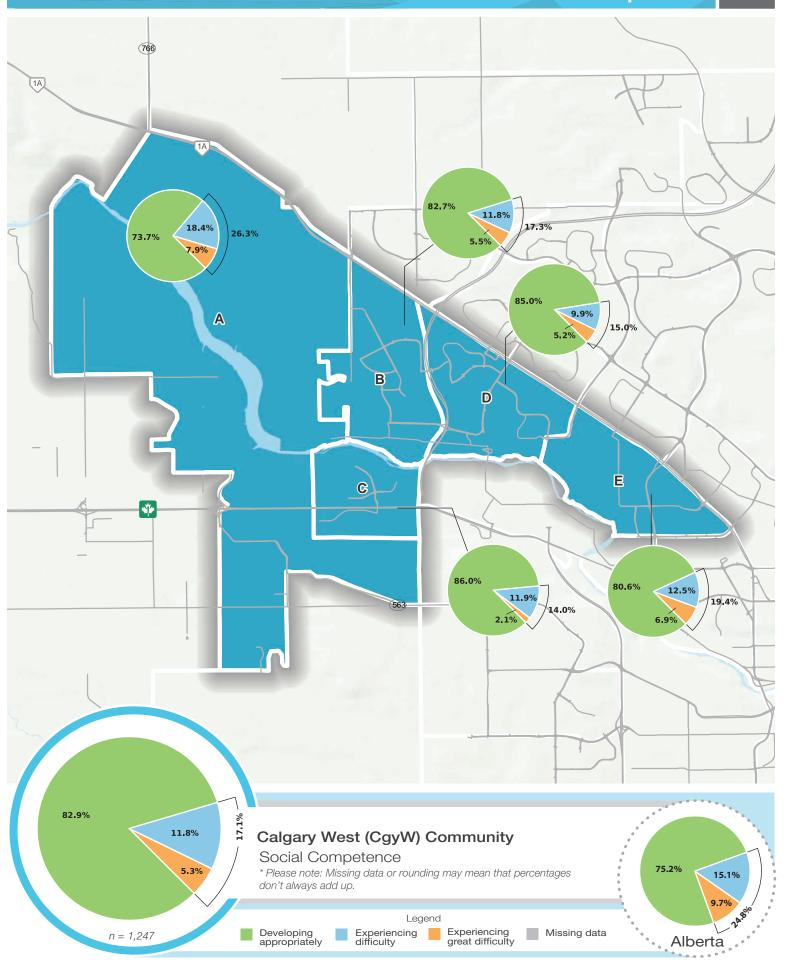
## Calgary West (CgyW) Demographics

	CgyW	Alberta		CgyW	Alberta
Population	54,448	3,273,778	Unemployment rate	3.3%	4.4%
Children 0-4 years	3,770 (6.9%)	201,365 (6.2%)	Female labour force participation rate	67.6%	66.3%
Median income in 2005 of population 15 years and older	\$34,838.04	\$28,239.14	Percentage of residents with first language other than English/French	17.2%	16.8%
			Percentage of immigrants	20.3%	15.0%

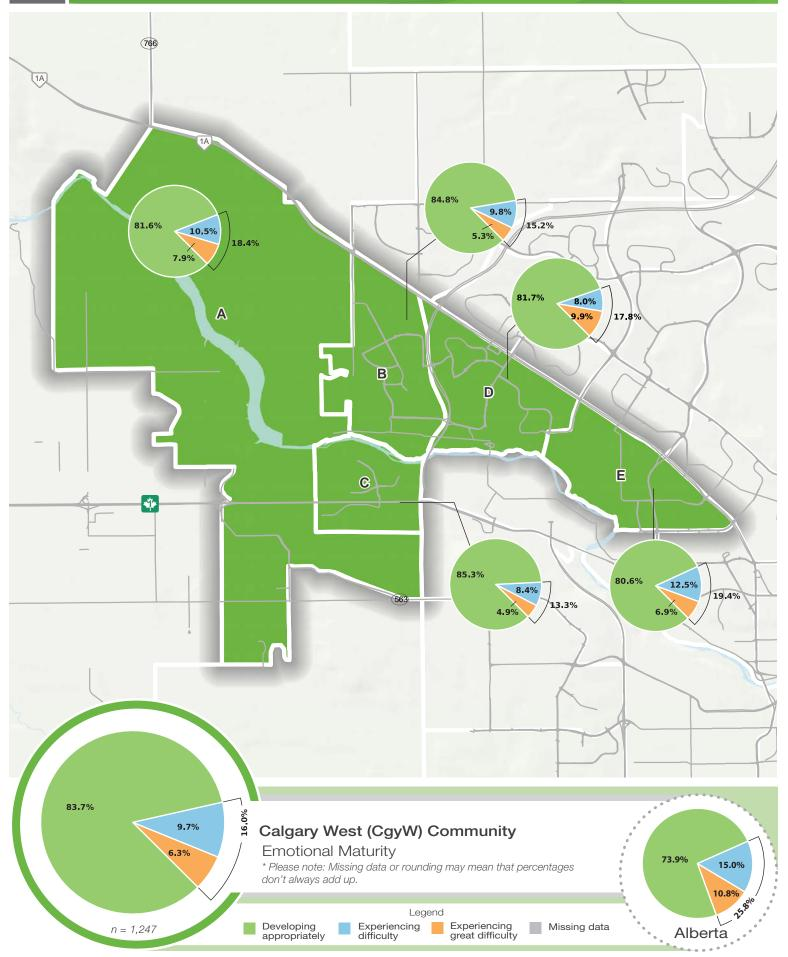
Based on Statistics Canada 2006 census data, which provides the most recent reliable provincewide data.

# Calgary West EDI - Physical Health and Well-being

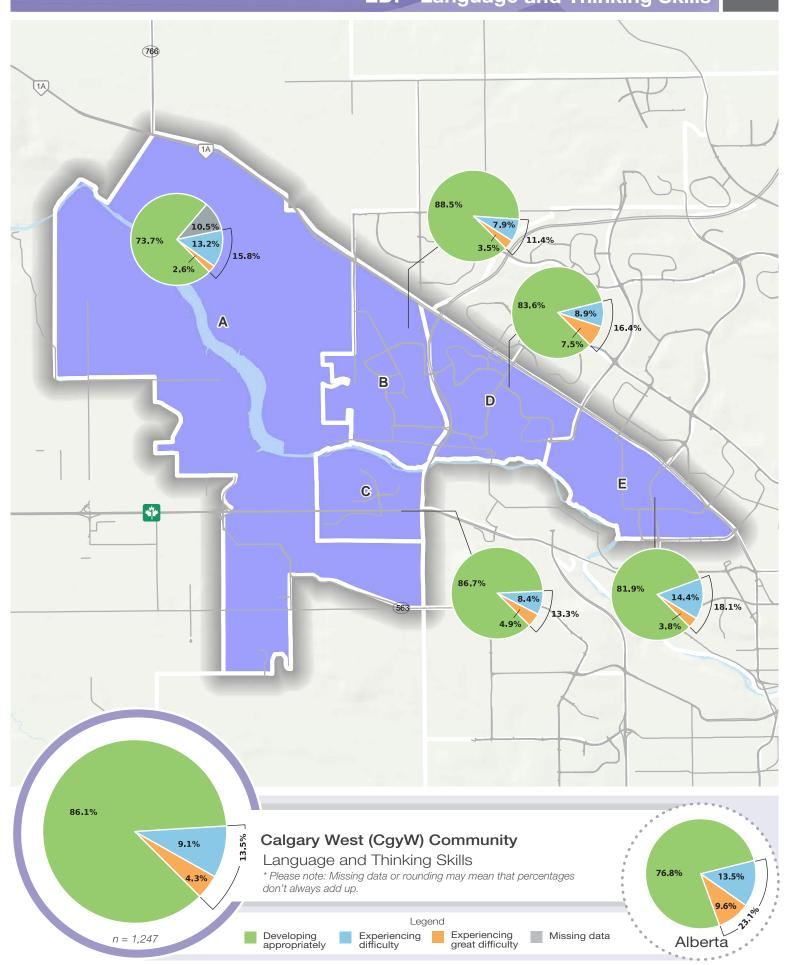




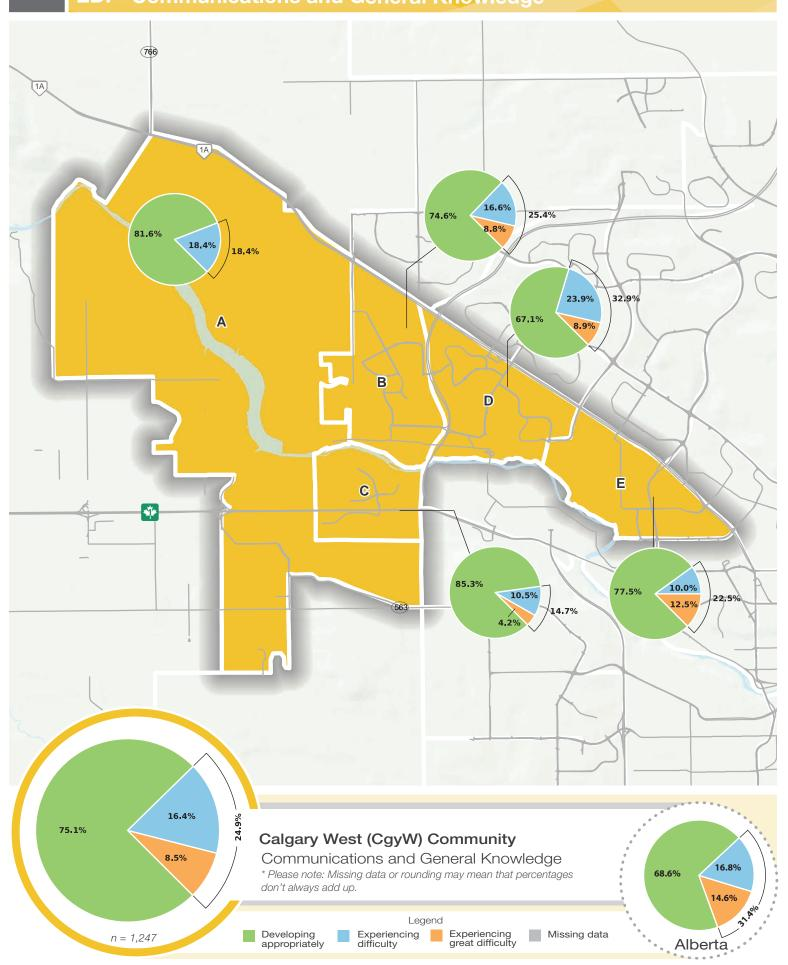
# Calgary West EDI - Emotional Maturity



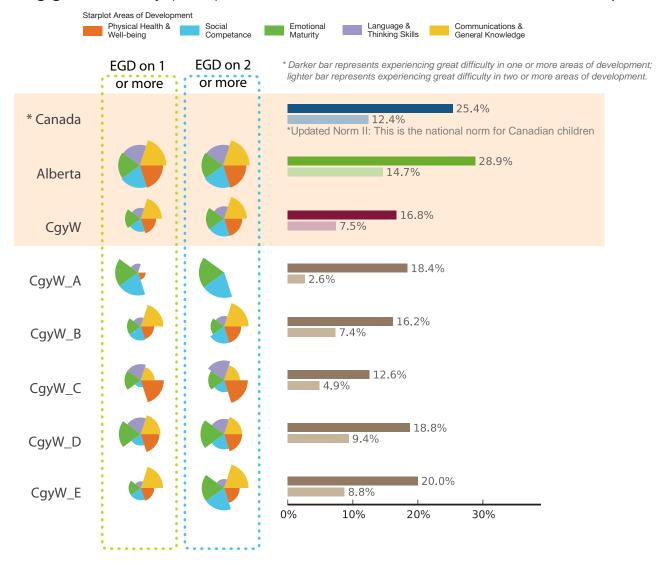
# Calgary West EDI - Language and Thinking Skills



# Calgary West EDI - Communications and General Knowledge

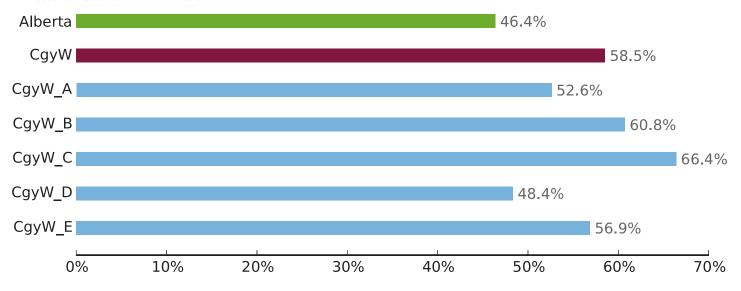


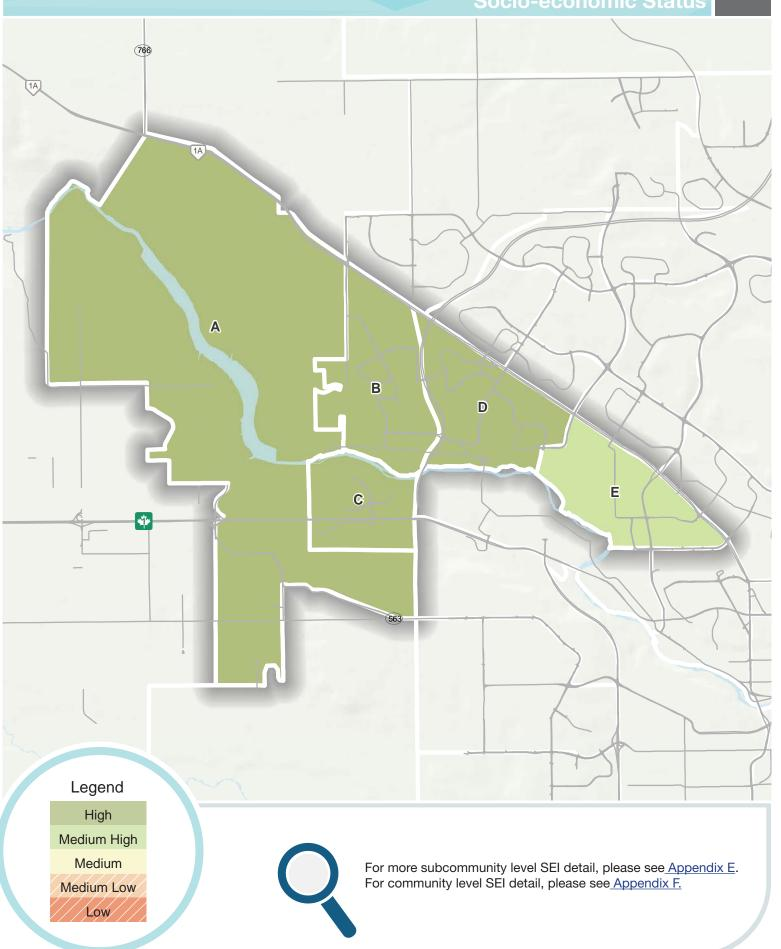
### Experiencing great difficulty (EGD) in one or more and two or more areas of development



### Developing appropriately in all areas of development

\* Please note: Canadian norm not available.





## Community resources summary

This is a list of the community resources accessed by the community both within and outside it's boundary as identified by coalitions using an ECMap template. Further research is being done on these resources.

# # of resources

mapped	Resource type	
92	Other ECD parks; recreation; or community centre asset	
17	Schools	
10	Playschool/Preschool	
6	Other early learning and care asset	
4	Licensed day care centre	
4	4 Community hall or community league facility	
3	Park or trail	
2	Other ECD health asset	
1	Disability organizations	
139	Total	

To see the community resource map for this community, please click <a href="here">here</a>. This map can also be found on the report USB stick. Please refer to the README.pdf file on the report USB stick for more information.