June 2014 (Updated)

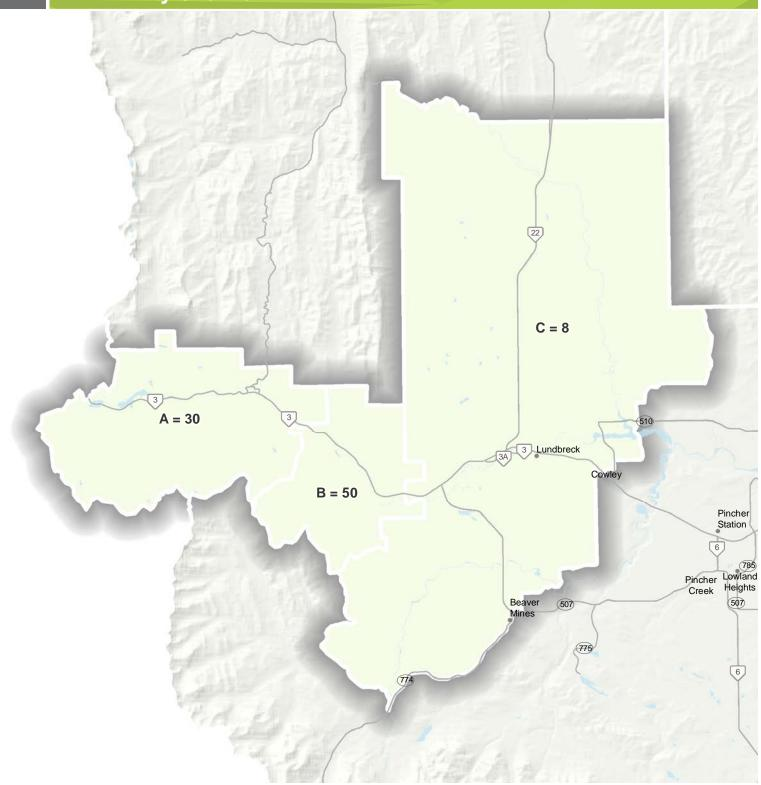
Crowsnest Pass and Area

Government

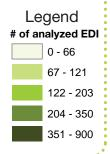


ECMap Early Child Development Mapping Project Alberta

C-24.1 Crowsnest Pass and Area Community Overview



Where subcommunities exist, letters (A, B, C, etc.) identify subcommunities; numbers show the number of EDIs analyzed for each subcommunity.



Please note: Percentages tend to be more representative when they are based on larger numbers.

ECMap

Community profiles of early childhood development in Alberta

EDI Summary:

Number of EDIs available: 105 Number of EDIs used in analysis:88 % of special needs: 1.0%

Age at EDI completion and gender

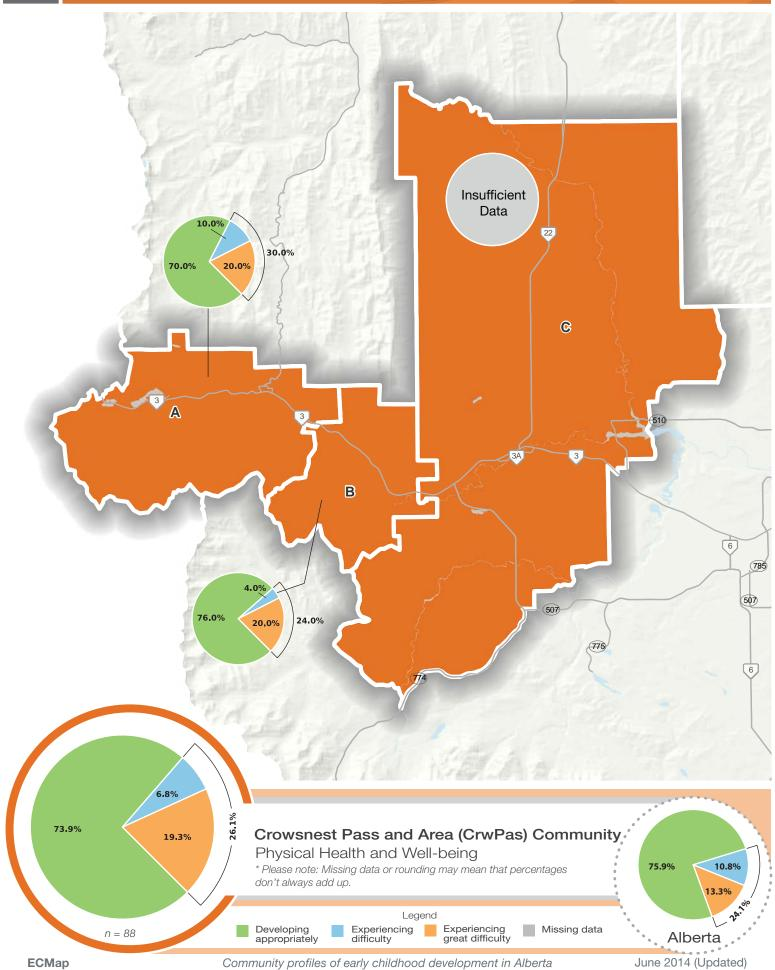
	Age Groups					
Gender	≤ 5yrs 2mos N (%)	5yrs 3mos - 5yrs 6mos N (%)	5yrs 7mos - 5yrs 10mos N (%)	> 5yrs 11mos N (%)	Total N (%)	
FS	2 (2.3%)	9 (10.2%)	17 (19.3%)	13 (14.8%)	41 (46.6%)	
	1 (1.1%)	15 (17.0%)	16 (18.2%)	15 (17.0%)	47 (53.4%)	
FMMS	3 (3.4%)	24 (27.3%)	33 (37.5%)	28 (31.8%)	88 (100%)	
	* Please note: The tr	ntal number of boys and girls in e	each category may not add un to	an exact total		

* Please note: The total number of boys and girls in each category may not add up to an exact total because gender may not have been identifed in all questionnaires.

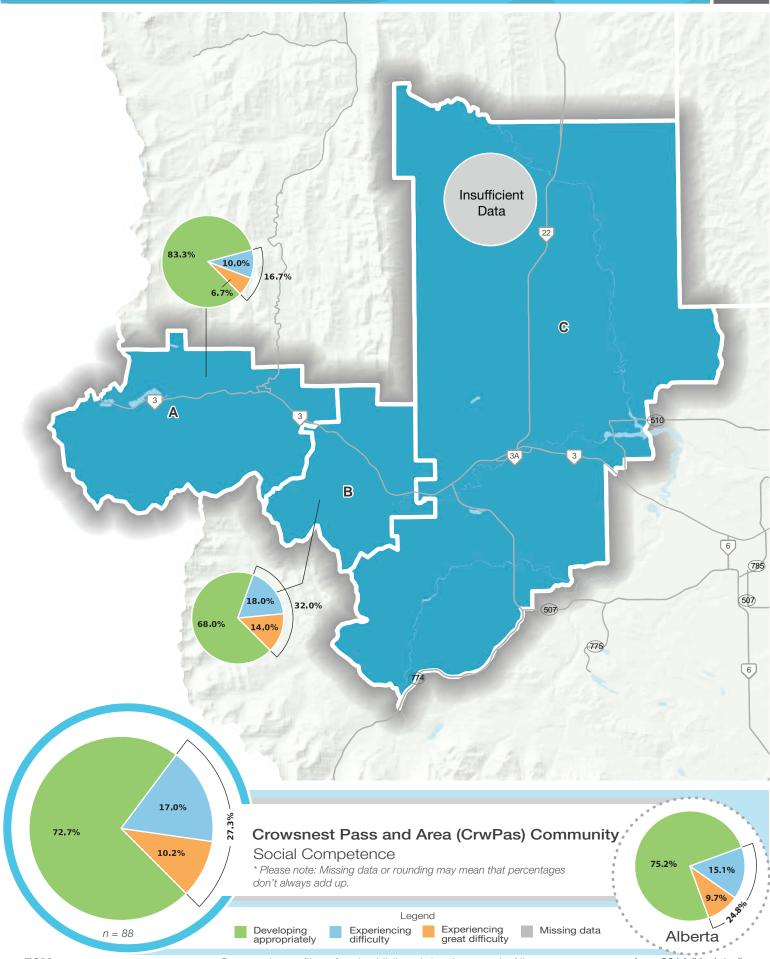
Crowsnest Pass and Area (CrwPas) Demographics

	CrwPas	Alberta		CrwPas	Alberta
Population	6,979	3,273,778	Unemployment rate	4.3%	4.4%
Children 0-4 years	235 (3.4%)	201,365 (6.2%)	Female labour force participation rate	55.8%	66.3%
Median income in 2005 of population 15 years and older	\$23,628.43	\$28,239.14	Percentage of residents with first language other than English/French	10.8%	16.8%
			Percentage of immigrants	9.8%	15.0%
Based on Statistics Canada 2006 census data, which provides the most recent reliable provincewide data.					

C-24.3 Crowsnest Pass and Area EDI - Physical Health and Well-being



Crowsnest Pass and Area EDI - Social Competence C-24.4

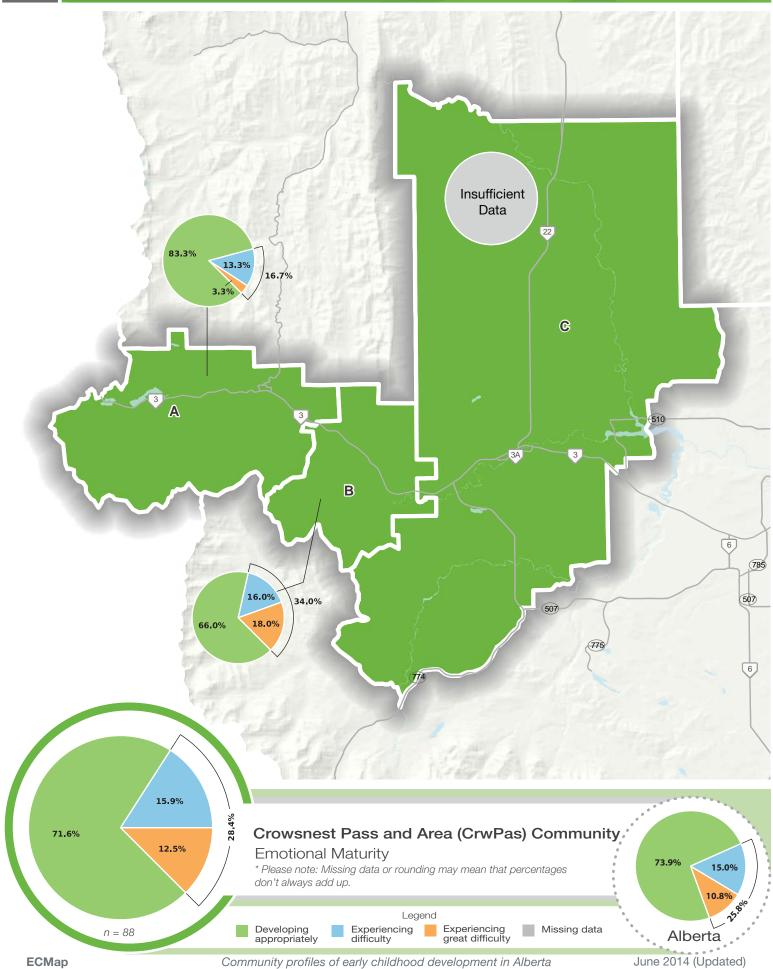


ЕСМар

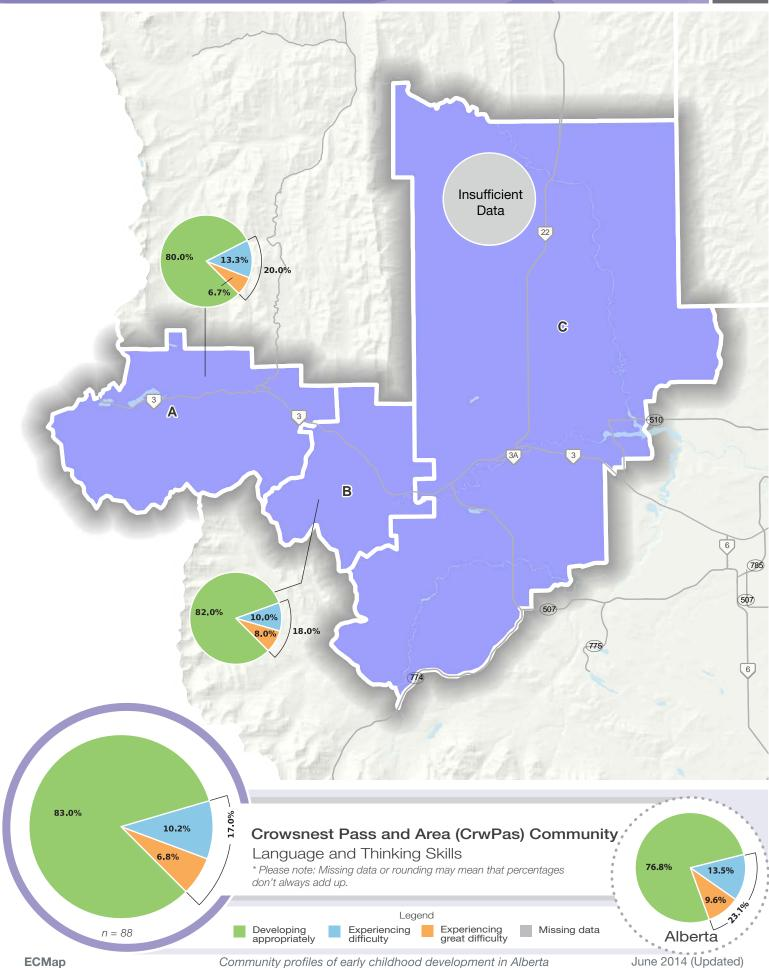
Community profiles of early childhood development in Alberta

June 2014 (Updated)

C-24.5 Crowsnest Pass and Area EDI - Emotional Maturity



Crowsnest Pass and Area EDI - Language and Thinking Skills C-24.6

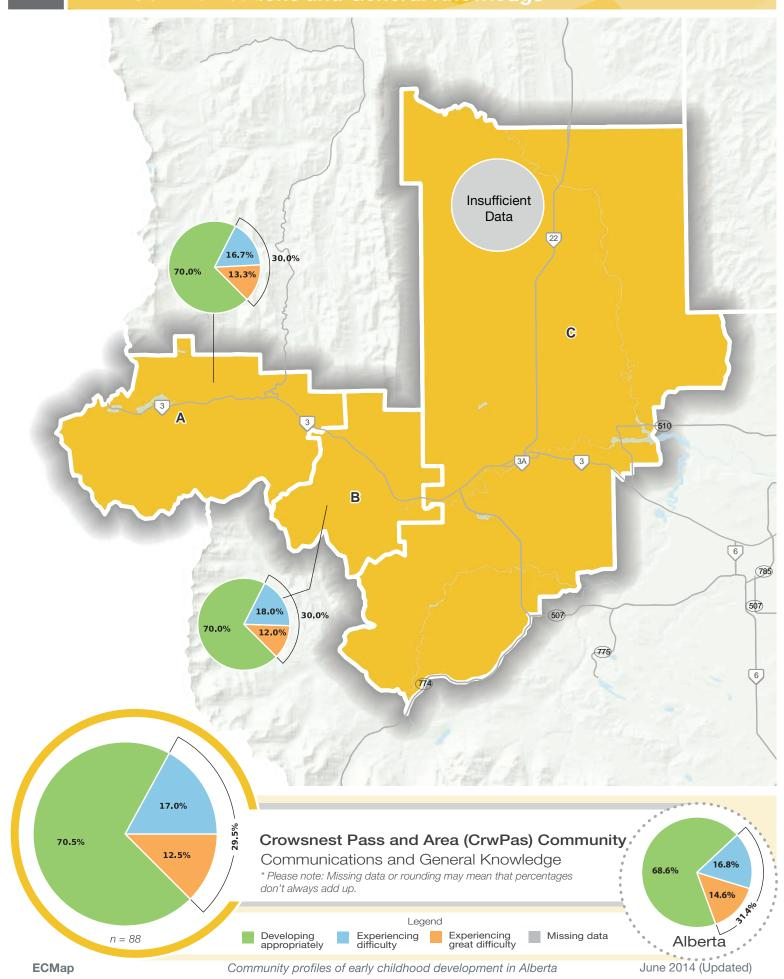


ЕСМар

Community profiles of early childhood development in Alberta

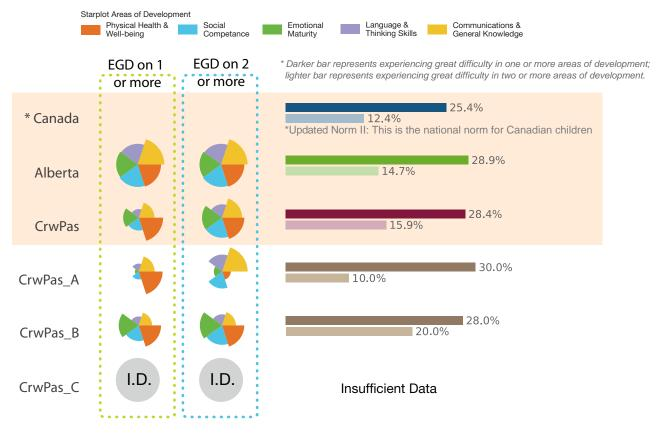
Crowsnest Pass and Area EDI - Communications and General Knowledge

C-24.7



C-24.8

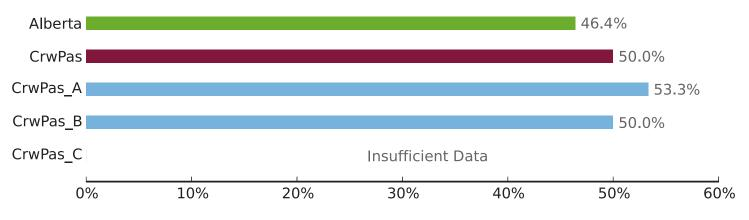
Experiencing great difficulty (EGD) in one or more and two or more areas of development



Crowsnest Pass and Area EDI - Developing Appropriately

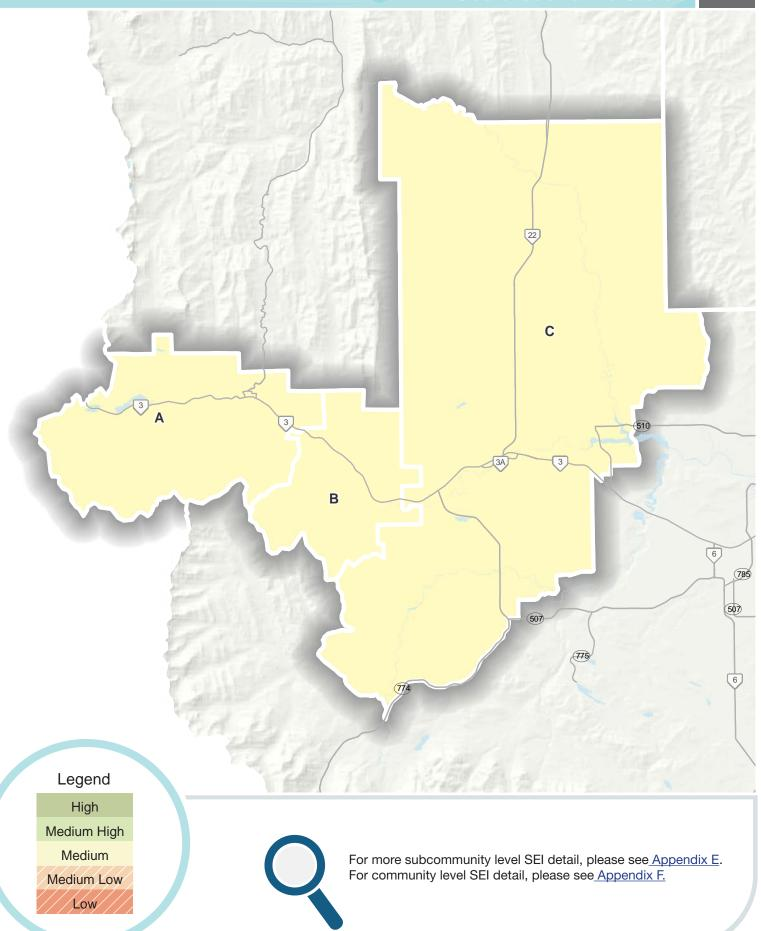
Developing appropriately in all areas of development

* Please note: Canadian norm not available.



Crowsnest Pass and Area C-24.10

Socio-economic Status



Community profiles of early childhood development in Alberta

Crowsnest Pass and Area

Community Resources

Community resources summary

This is a list of the community resources accessed by the community both within and outside it's boundary as identified by coalitions using an ECMap template. Further research is being done on these resources.

# of	# of			
resources	Recourse type			
mapped	Resource type			
10	Park or trail			
10	Playground			
9	Other ECD parks; recreation; or community centre asset			
8	Spiritual centre			
5	Recreation centre or community centre			
4	Schools			
3	Art gallery or museum			
2	Licensed day care centre			
2	Other ECD asset			
2	Other child- and family-serving asset			
2	Parent Link Centre			
1	Food support			
1	Hospital			
1	Library			
1	Other ECD arts; music and culture asset			
1	Other ECD religious or spiritual asset			
62	Total			

To see the community resource map for this community, please click <u>here</u>. This map can also be found on the report USB stick. Please refer to the README.pdf file on the report USB stick for more information.