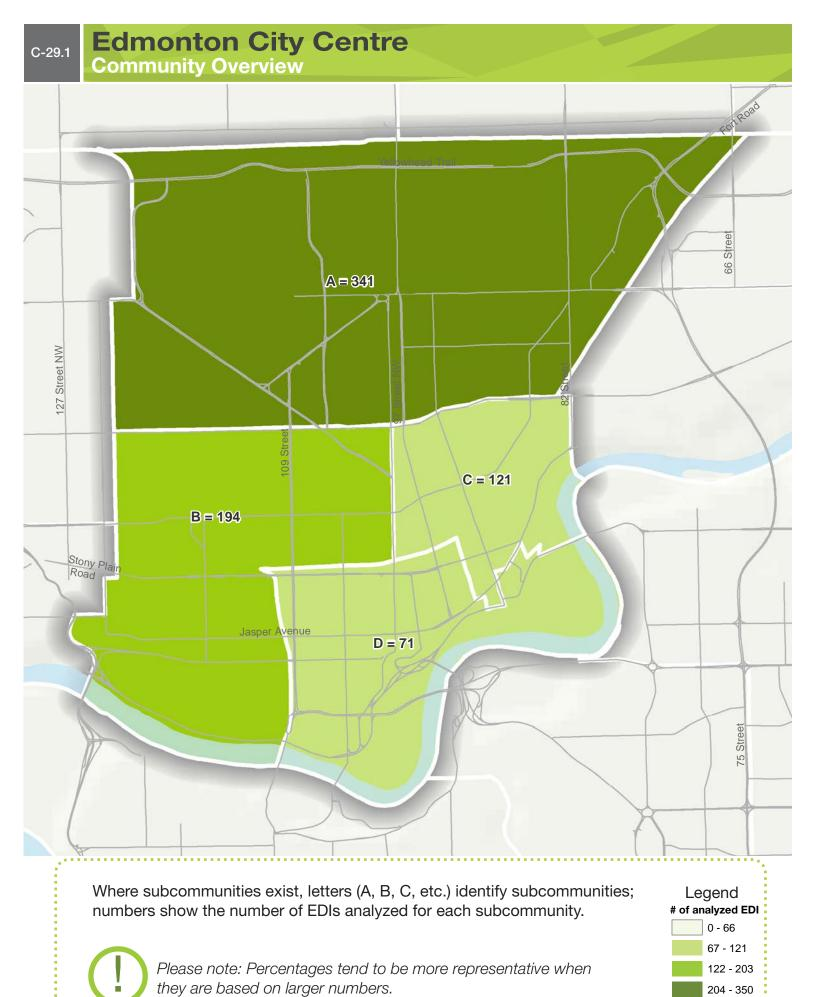


June 2014 (Updated)

Edmonton City Centre







351 - 900

Edmonton City CentreAdditional Community Information

EDI Summary:

Number of EDIs available: 968

Number of EDIs used in analysis:727

% of special needs: 3.1%

Age at EDI completion and gender

	Age Groups —						
Gender	≤ 5yrs 2mos N (%)	5yrs 3mos - 5yrs 6mos N (%)	5yrs 7mos - 5yrs 10mos N (%)	> 5yrs 11mos N (%)	Total N (%)		
F	69 (9.5%)	103 (14.2%)	136 (18.7%)	55 (7.6%)	363 (49.9%)		
MS	57 (7.8%)	130 (17.9%)	114 (15.7%)	63 (8.7%)	364 (50.1%)		
FYMS	126 (17.3%)	233 (32.0%)	250 (34.4%)	118 (16.2%)	727 (100%)		

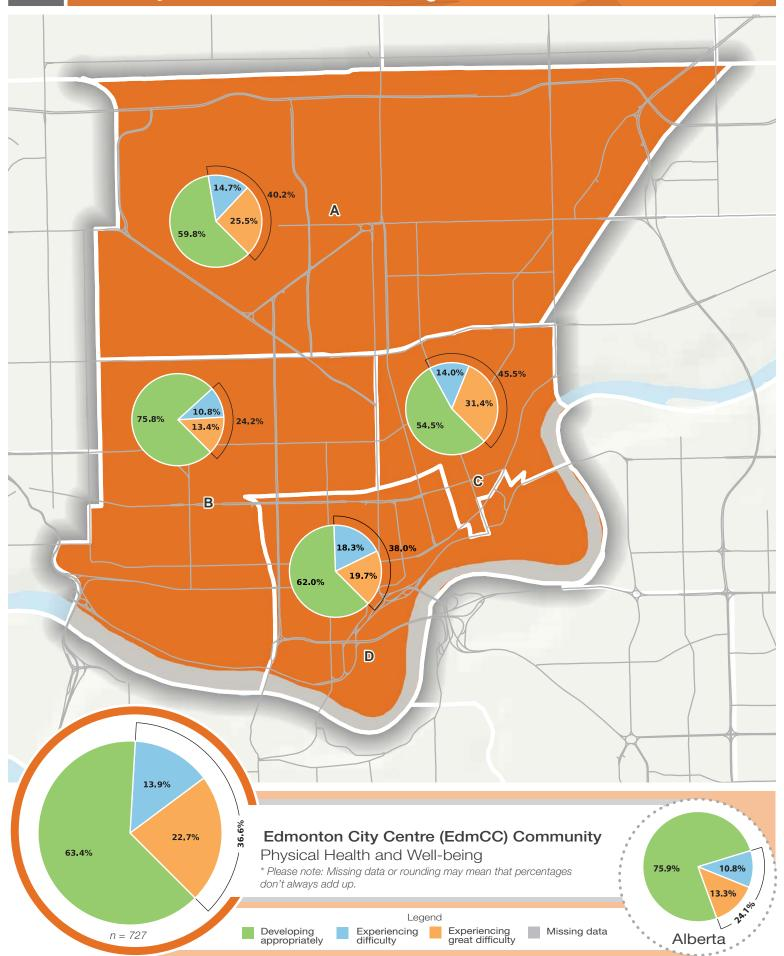
^{*} Please note: The total number of boys and girls in each category may not add up to an exact total because gender may not have been identifed in all questionnaires.

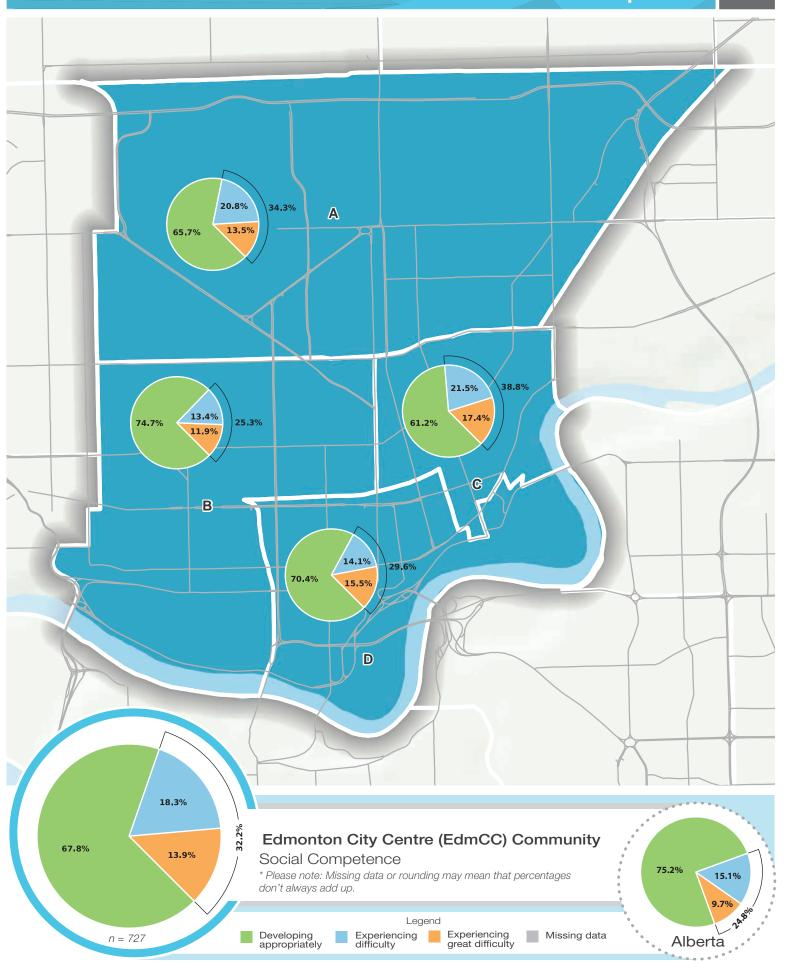
Edmonton City Centre (EdmCC) Demographics

	EdmCC	Alberta		EdmCC	Alberta
Population	79,515	3,273,778	Unemployment rate	6.3%	4.4%
Children 0-4 years	2,740 (3.4%)	201,365 (6.2%)	Female labour force participation rate	62.8%	66.3%
Median income in 2005 of population 15 years and older	\$22,849.84	\$28,239.14	Percentage of residents with first language other than English/French	29.6%	16.8%
			Percentage of immigrants	25.9%	15.0%

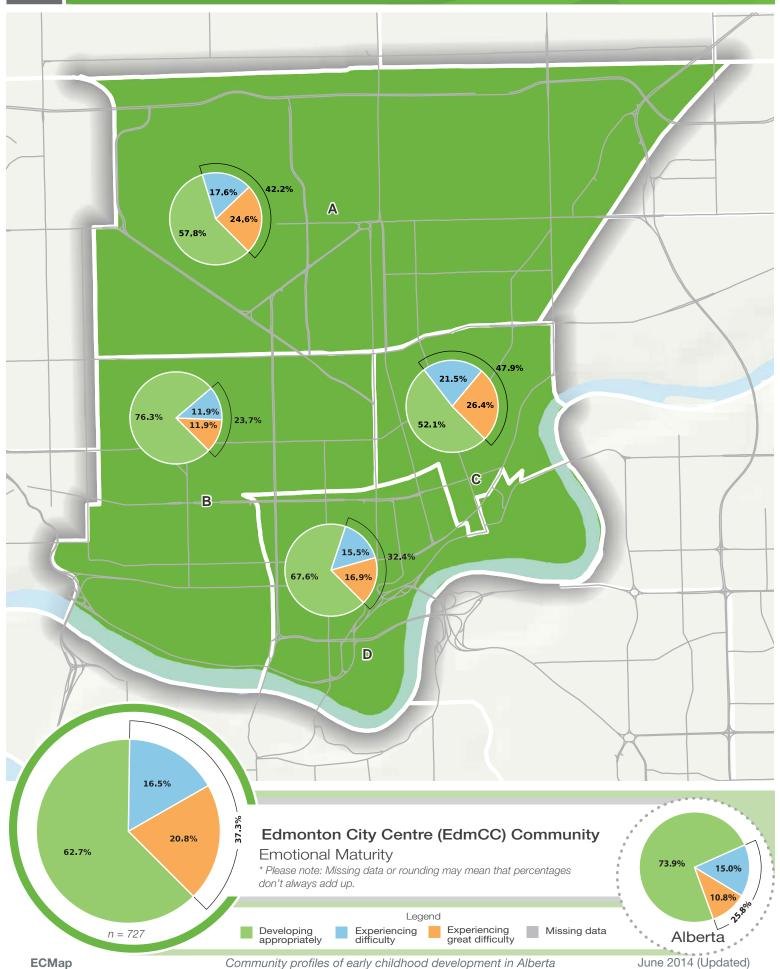
Based on Statistics Canada 2006 census data, which provides the most recent reliable provincewide data.

Edmonton City Centre EDI - Physical Health and Well-being

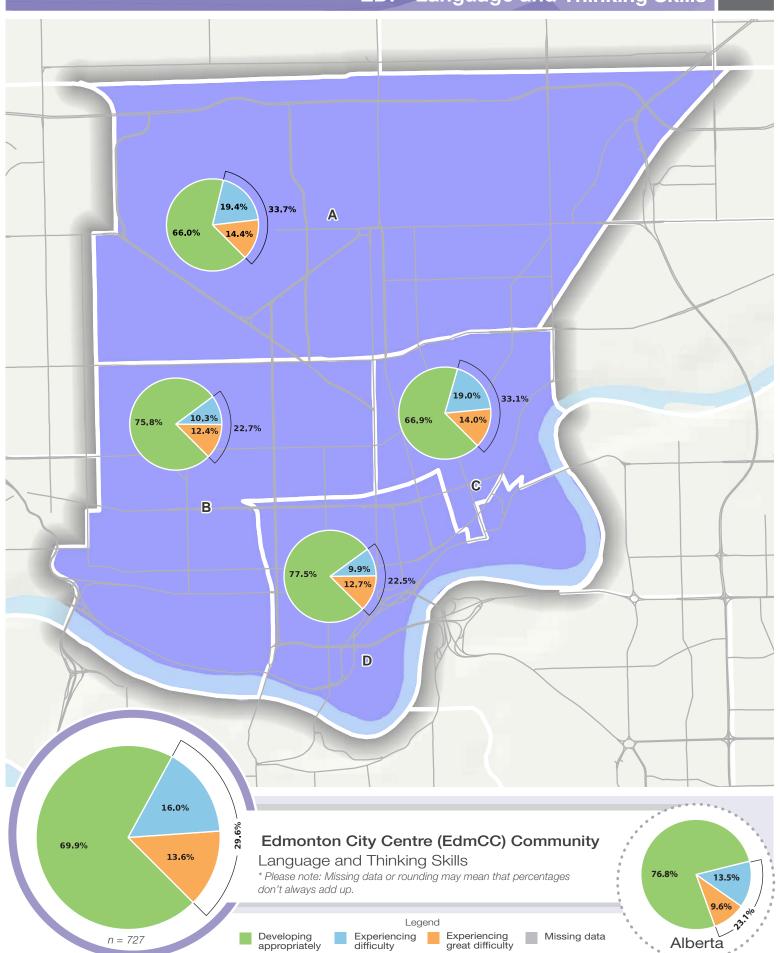




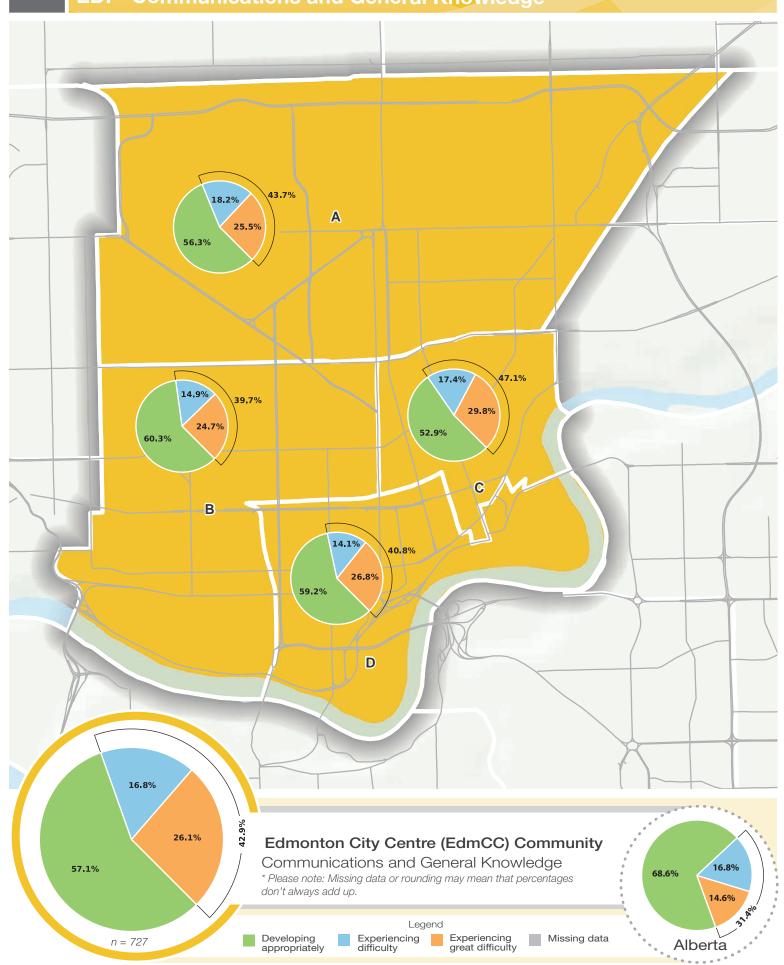
Edmonton City Centre EDI - Emotional Maturity



Edmonton City Centre EDI - Language and Thinking Skills

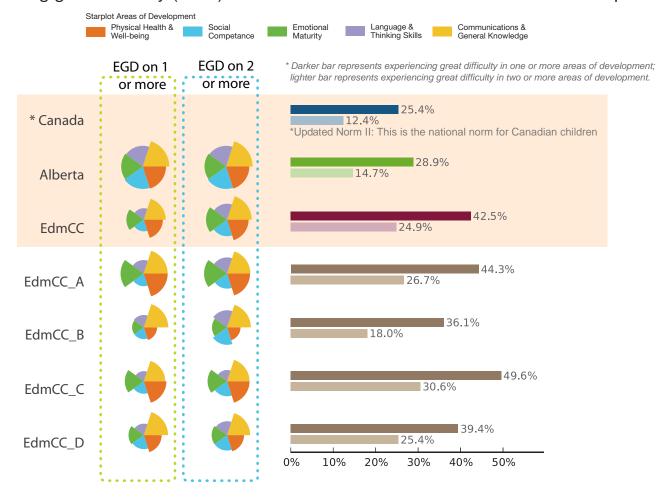


Edmonton City CentreEDI - Communications and General Knowledge



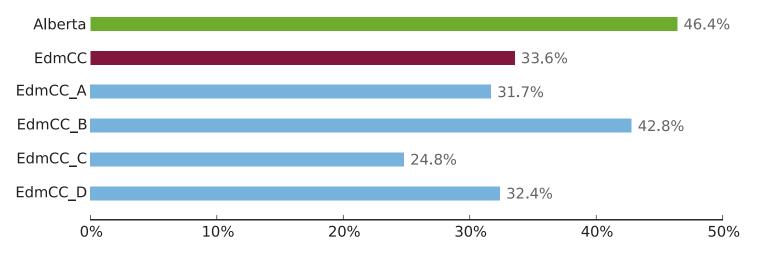
Edmonton City Centre EDI - Experiencing Great Difficulty

Experiencing great difficulty (EGD) in one or more and two or more areas of development



Developing appropriately in all areas of development

* Please note: Canadian norm not available.



Edmonton City Centre

Community Resources

Community resources summary

This is a list of the community resources accessed by the community both within and outside it's boundary as identified by coalitions using an ECMap template. Further research is being done on these resources.

of resources

mapped	Resource type
116	Park or trail
83	Spiritual centre
51	Playground
49	Other ECD parks; recreation; or community centre asset
38	Schools
31	Licensed day care centre
31	Child- or family-serving agency or organization
26	Cultural/ethnic group organization or facility
22	Food support
20	Community hall or community league facility
18	Other early learning and care asset
13	Other ECD asset
10	Disability organizations
9	Recreation centre or community centre
7	Low income/poverty family support
6	Settlement agency or other immigrant/refugee/newcomer organization
5	First Nations; Inuit and/or Métis organization
5	Head Start/Pre-Kindergarten
4	Live performance space
4	Art gallery or museum
3	Mental health services centre
3	Playschool/Preschool
2	Addiction services centre
2	Hospital
2	Housing support
2	Library
2	Licensed family day homes
2	Organizations providing services primarily for women
2	Child and Family Services Authority (CFSA)
1	LGBTQ organization
1	Parent Link Centre
1	Portable ECD arts; music and culture asset
571	Total

To see the community resource map for this community, please click here. This map can also be found on the report USB stick. Please refer to the README.pdf file on the report USB stick for more information.