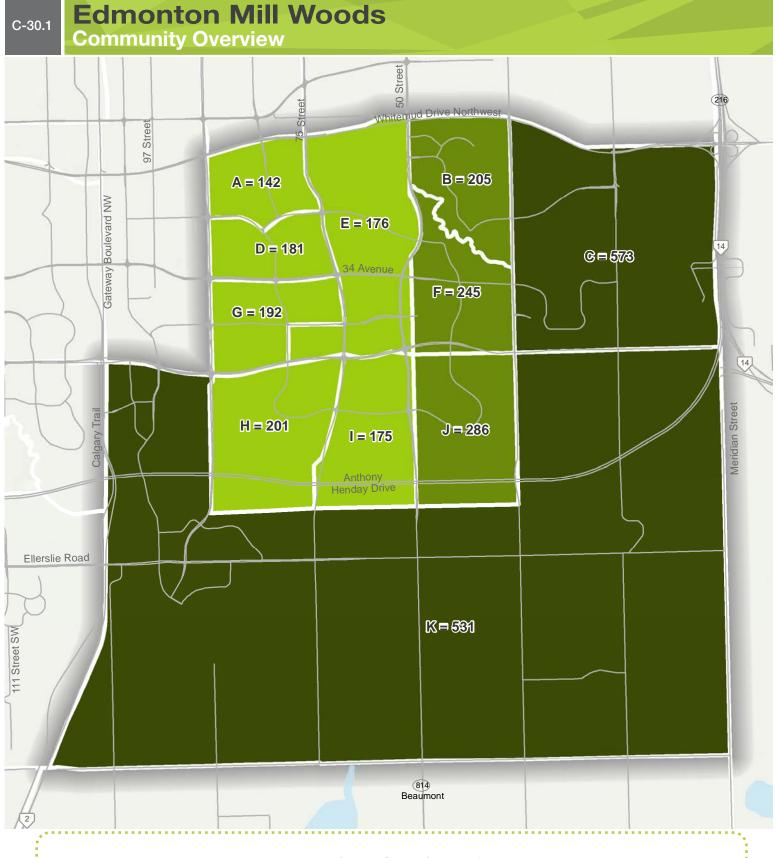


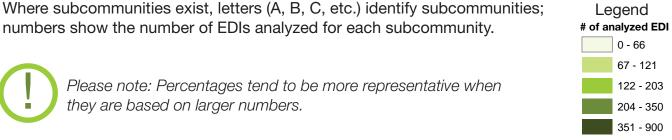
June 2014 (Updated)

# **Edmonton Mill Woods**









# **Edmonton Mill Woods**Additional Community Information

#### **EDI Summary:**

Number of EDIs available: 3,430

Number of EDIs used in analysis:2,907

% of special needs: 2.2%

#### Age at EDI completion and gender

	Age Groups —						
Gender	≤ 5yrs 2mos N (%)	5yrs 3mos - 5yrs 6mos N (%)	5yrs 7mos - 5yrs 10mos N (%)	> 5yrs 11mos N (%)	Total N (%)		
F	244 (8.4%)	447 (15.4%)	464 (16.0%)	223 (7.7%)	1,378 (47.4%)		
MS	248 (8.5%)	493 (17.0%)	470 (16.2%)	318 (10.9%)	1,529 (52.6%)		
FYMN	492 (16.9%)	940 (32.3%)	934 (32.1%)	541 (18.6%)	2,907 (100%)		

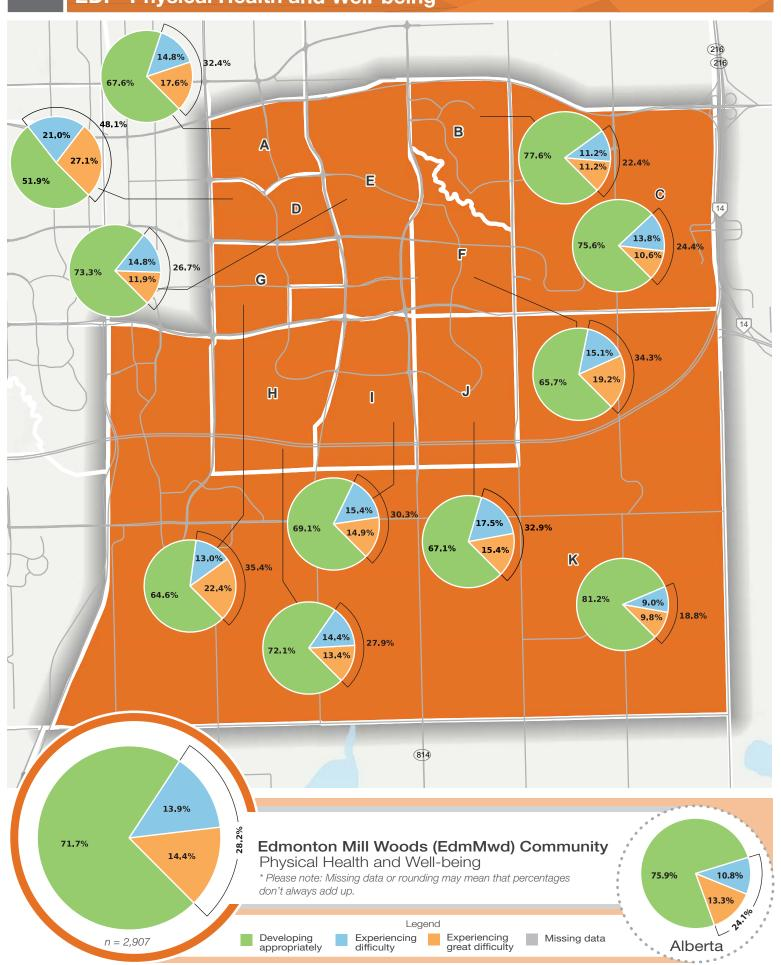
<sup>\*</sup> Please note: The total number of boys and girls in each category may not add up to an exact total because gender may not have been identifed in all questionnaires.

### **Edmonton Mill Woods (EdmMwd) Demographics**

	EdmMwd	Alberta		EdmMwd	Alberta
Population	103,096	3,273,778	Unemployment rate	4.6%	4.4%
Children 0-4 years	7,325 (7.1%)	201,365 (6.2%)	Female labour force participation rate	70.9%	66.3%
Median income in 2005 of population 15 years and older	\$27,162.46	\$28,239.14	Percentage of residents with first language other than English/French	28.9%	16.8%
			Percentage of immigrants	27.9%	15.0%

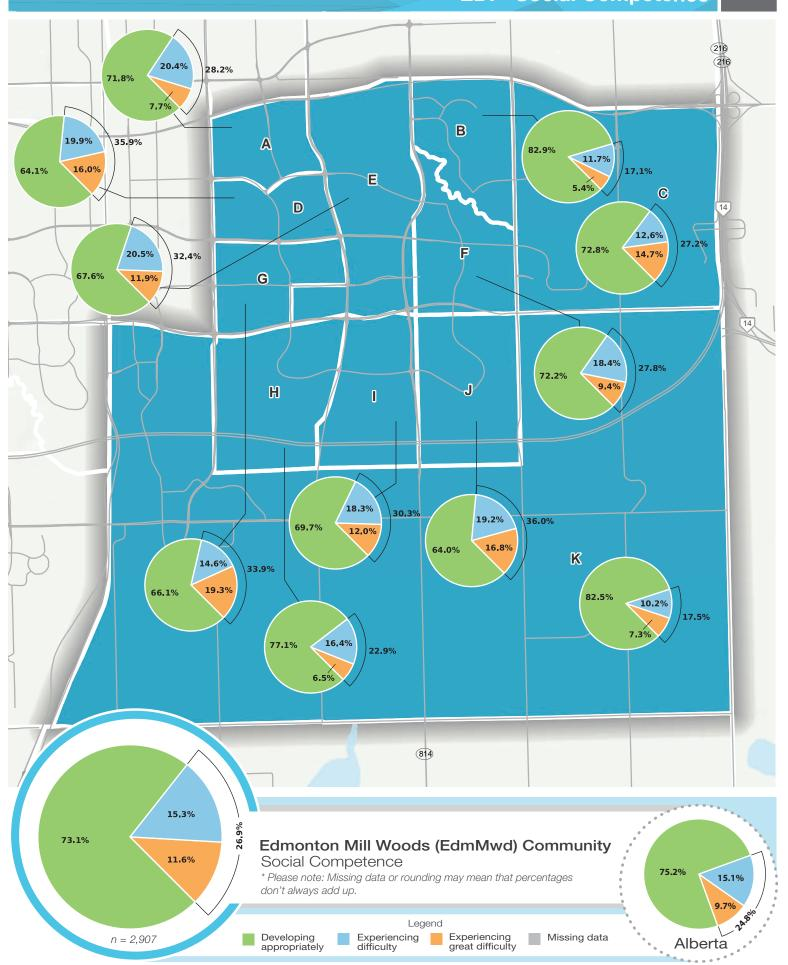
Based on Statistics Canada 2006 census data, which provides the most recent reliable provincewide data.

## **EDI - Physical Health and Well-being**



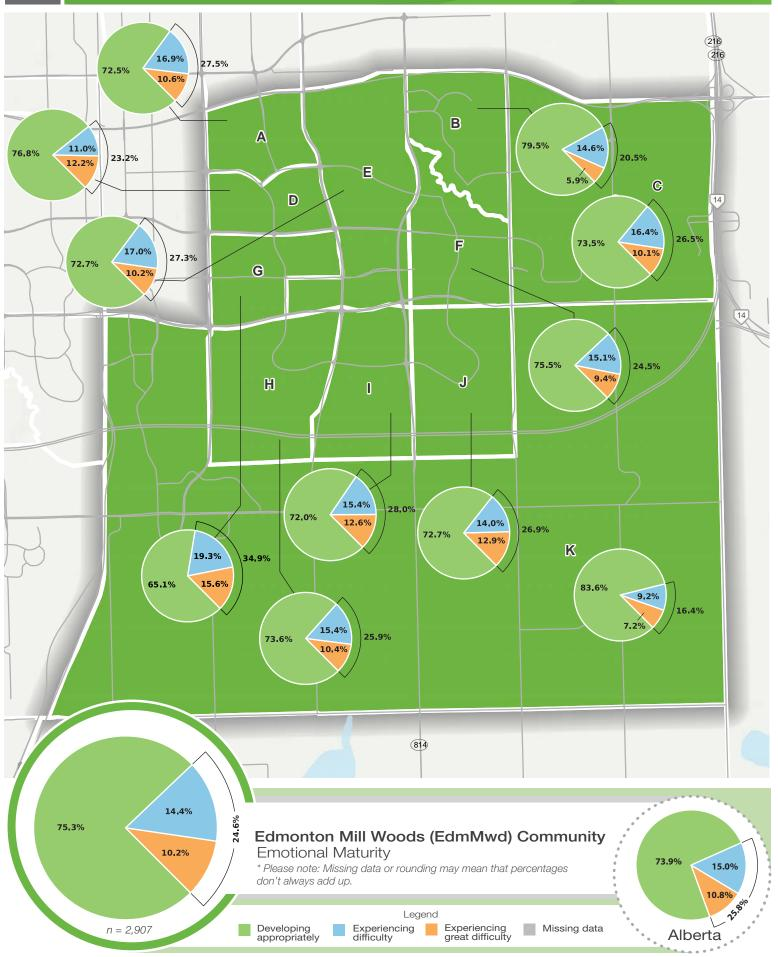
**EDI - Social Competence** 

C-30.4

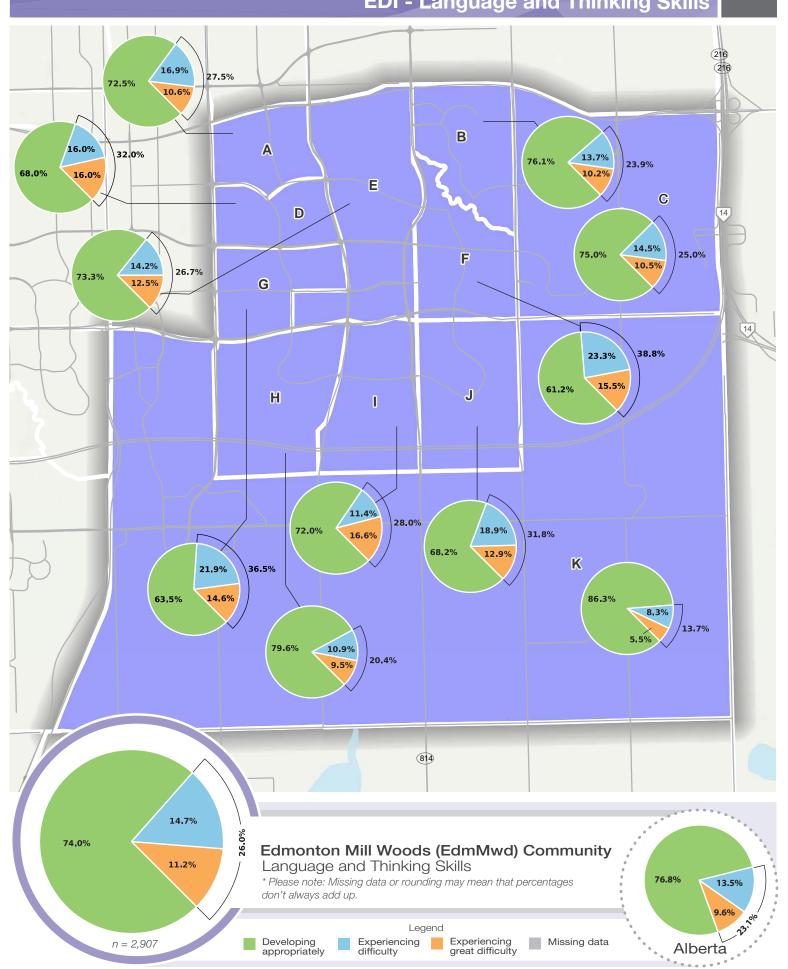




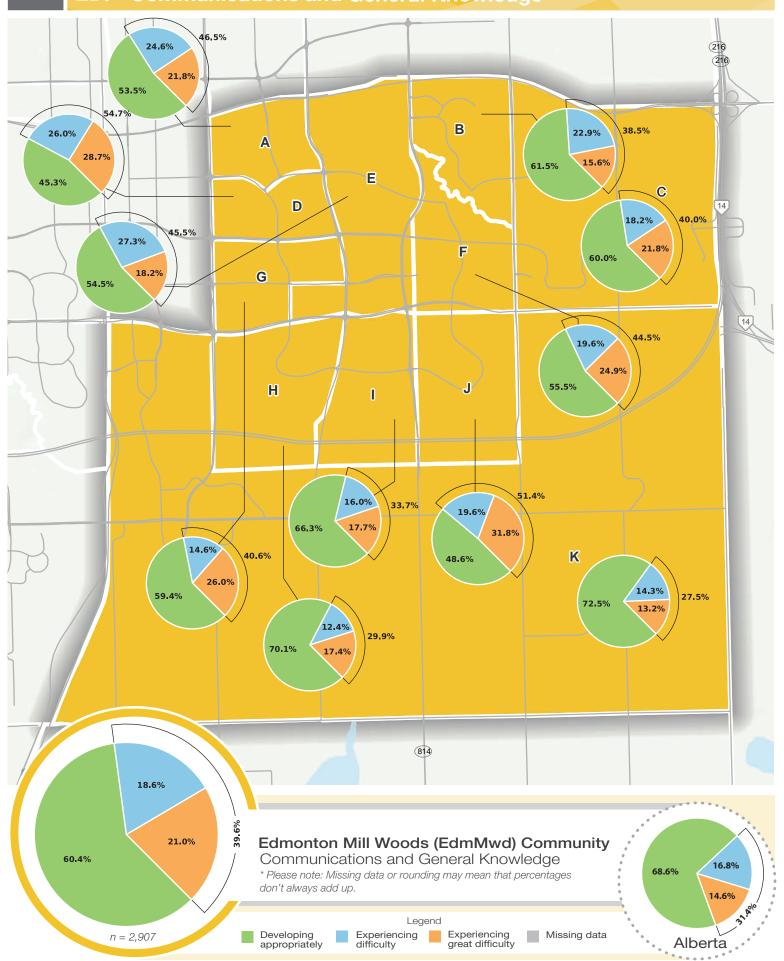
## **EDI - Emotional Maturity**



**EDI - Language and Thinking Skills** 

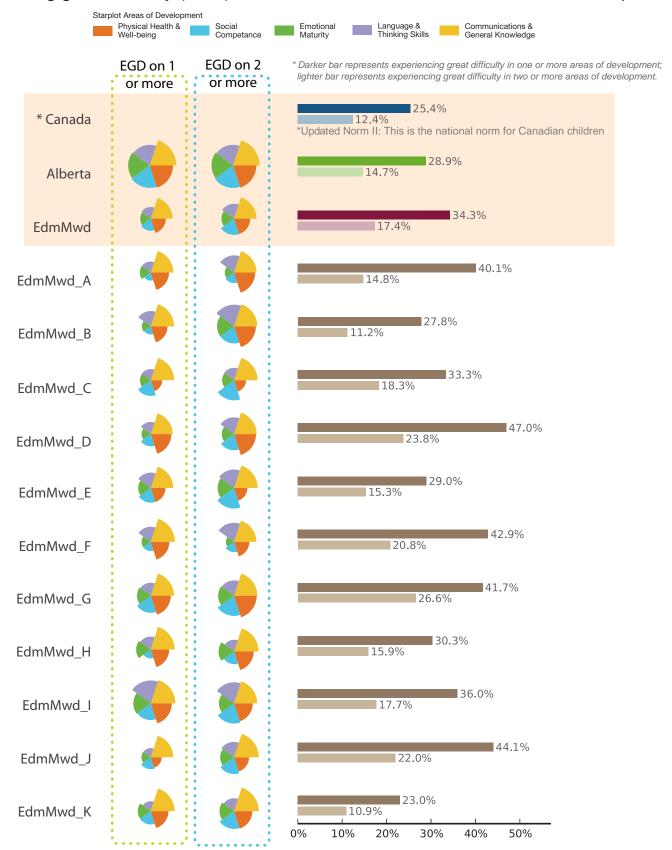


### **EDI - Communications and General Knowledge**



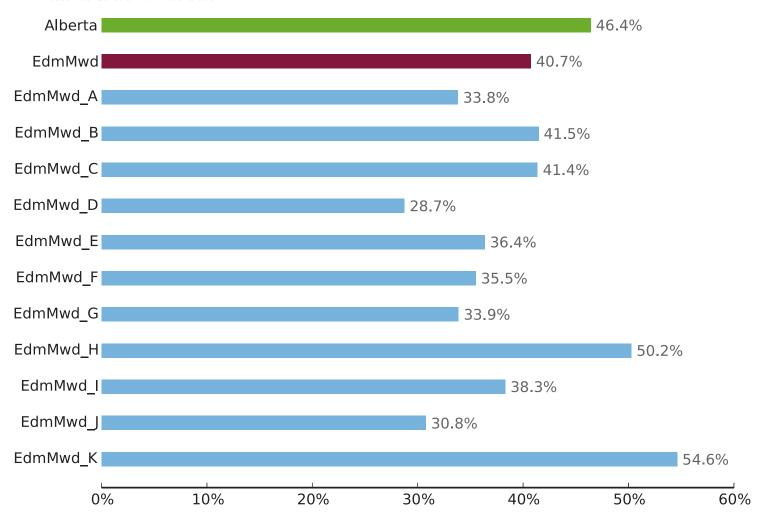
# Edmonton Mill Woods EDI - Experiencing Great Difficulty

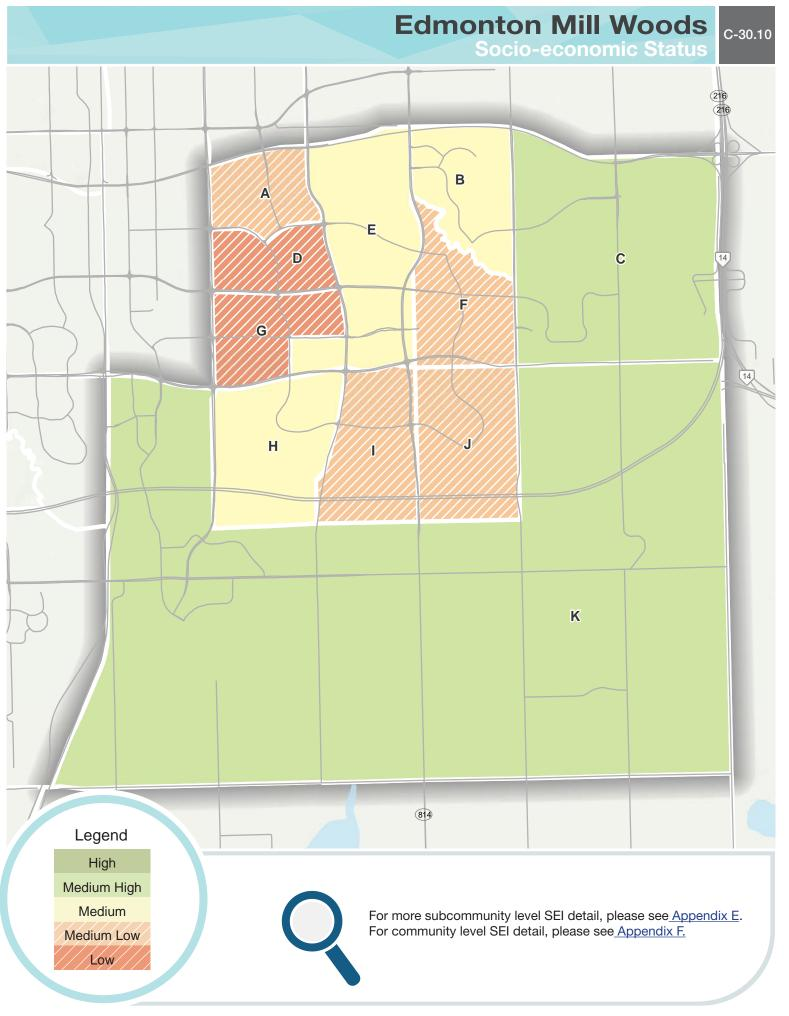
#### Experiencing great difficulty (EGD) in one or more and two or more areas of development



#### Developing appropriately in all areas of development

\* Please note: Canadian norm not available.





#### Community Resources

#### Community resources summary

This is a list of the community resources accessed by the community both within and outside it's boundary as identified by coalitions using an ECMap template. Further research is being done on these resources.

# # of resources

725

**Total** 

resources	
mapped	Resource type
194	Park or trail
142	Other ECD parks; recreation; or community centre asset
47	Playground
46	Schools
33	Spiritual centre
29	Other early learning and care asset
29	Other medical practitioner office
27	Licensed day care centre
23	Food support
20	Community hall or community league facility
17	Physician office only
14	Playschool/Preschool
13	Head Start/Pre-Kindergarten
12	Other ECD asset
9	Nursery schools
9	Other child- and family-serving asset
8	Licensed family day homes
8	Cultural/ethnic group organization or facility
7	Low income/poverty family support
7	Other ECD health asset
5	Recreation centre or community centre
4	Other ECD arts; music and culture asset
3	Parent Link Centre
3	Child- or family-serving agency or organization
3	Portable ECD parks; recreation or community centre asset
3	Community health centre or public health centre
2	Child and Family Services Authority (CFSA)
2	Disability organizations
1	Hospital
1	Library
1	Mental health services centre
1	Other ECD religious or spiritual asset
1	Portable Child and Family Services Authority (CFSA)
1	Settlement agency or other immigrant/refugee/newcomer organization

To see the community resource map for this community, please click <a href="here">here</a>. This map can also be found on the report USB stick. Please refer to the README.pdf file on the report USB stick for more information.