

Edmonton North Central Additional Community Information

EDI Summary:

Number of EDIs available: 3,436

Number of EDIs used in analysis:2,757

% of special needs: 2.8%

Age at EDI completion and gender

	Age Groups —						
Gender	≤ 5yrs 2mos N (%)	5yrs 3mos - 5yrs 6mos N (%)	5yrs 7mos - 5yrs 10mos N (%)	> 5yrs 11mos N (%)	Total N (%)		
F	224 (8.1%)	442 (16.0%)	416 (15.1%)	228 (8.3%)	1,310 (47.5%)		
MS	245 (8.9%)	421 (15.3%)	489 (17.7%)	292 (10.6%)	1,447 (52.5%)		
FXM	469 (17.0%)	863 (31.3%)	905 (32.8%)	520 (18.9%)	2,757 (100%)		

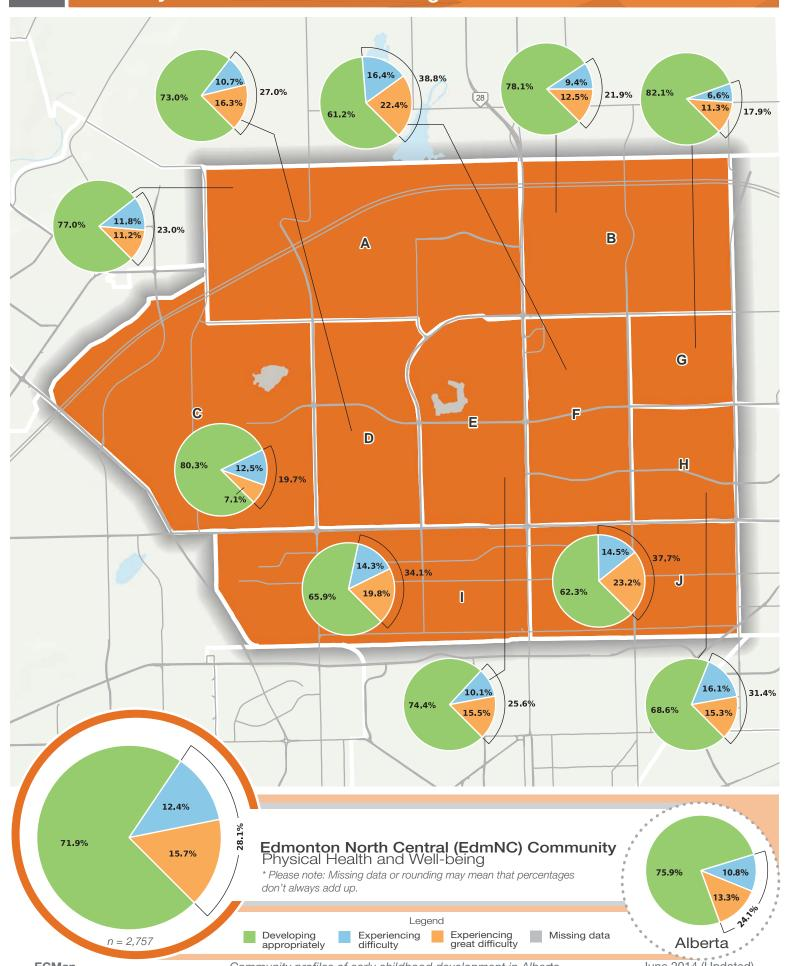
^{*} Please note: The total number of boys and girls in each category may not add up to an exact total because gender may not have been identifed in all questionnaires.

Edmonton North Central (EdmNC) Demographics

	EdmNC	Alberta		EdmNC	Alberta
Population	123,986	3,273,778	Unemployment rate	5.5%	4.4%
Children 0-4 years	7,830 (6.3%)	201,365 (6.2%)	Female labour force participation rate	61.5%	66.3%
Median income in 2005 of population 15 years and older	\$25,377.47	\$28,239.14	Percentage of residents with first language other than English/French	29.2%	16.8%
			Percentage of immigrants	23.8%	15.0%

Based on Statistics Canada 2006 census data, which provides the most recent reliable provincewide data.

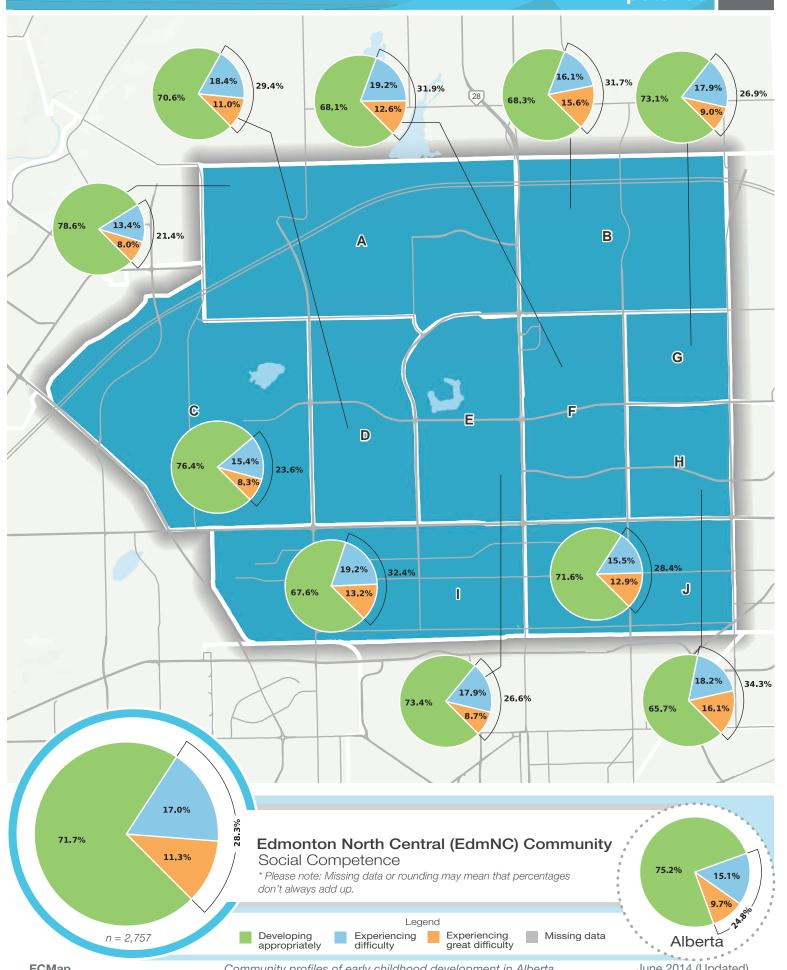
Edmonton North Central EDI - Physical Health and Well-being

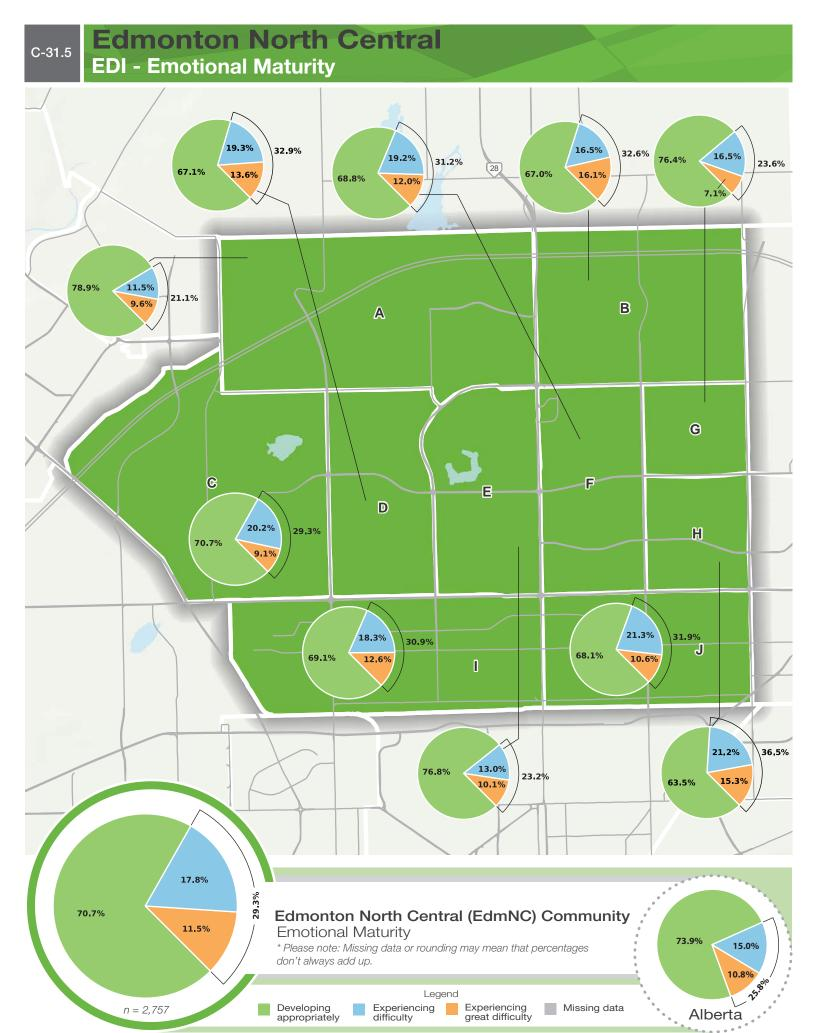


Edmonton North Central

EDI - Social Competence

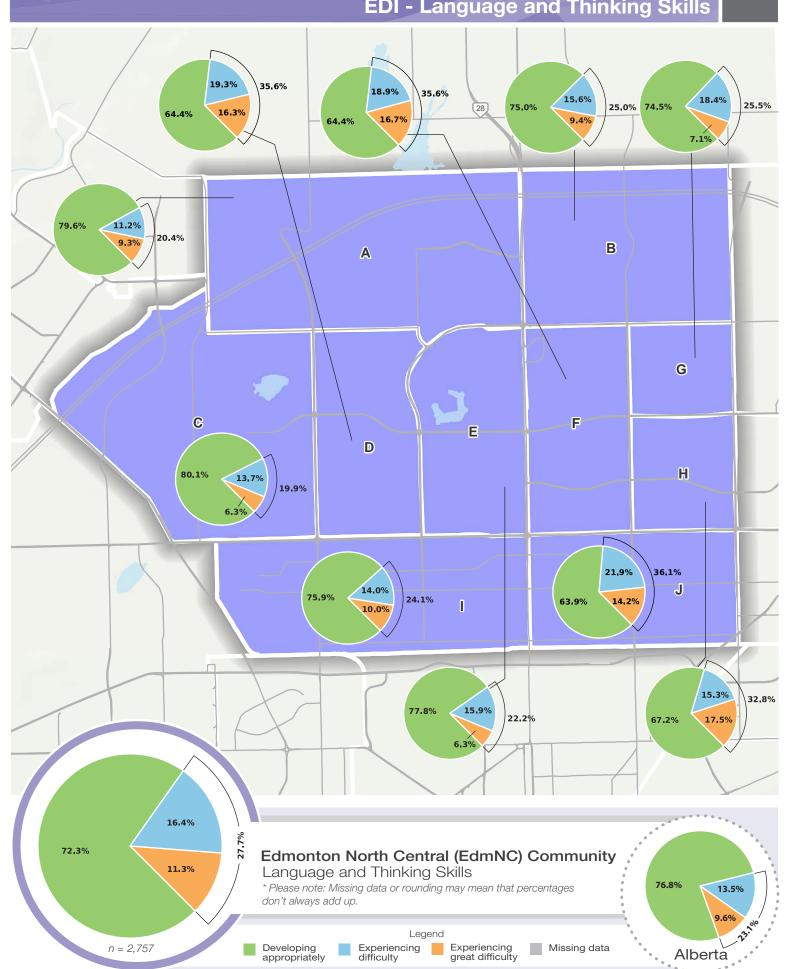






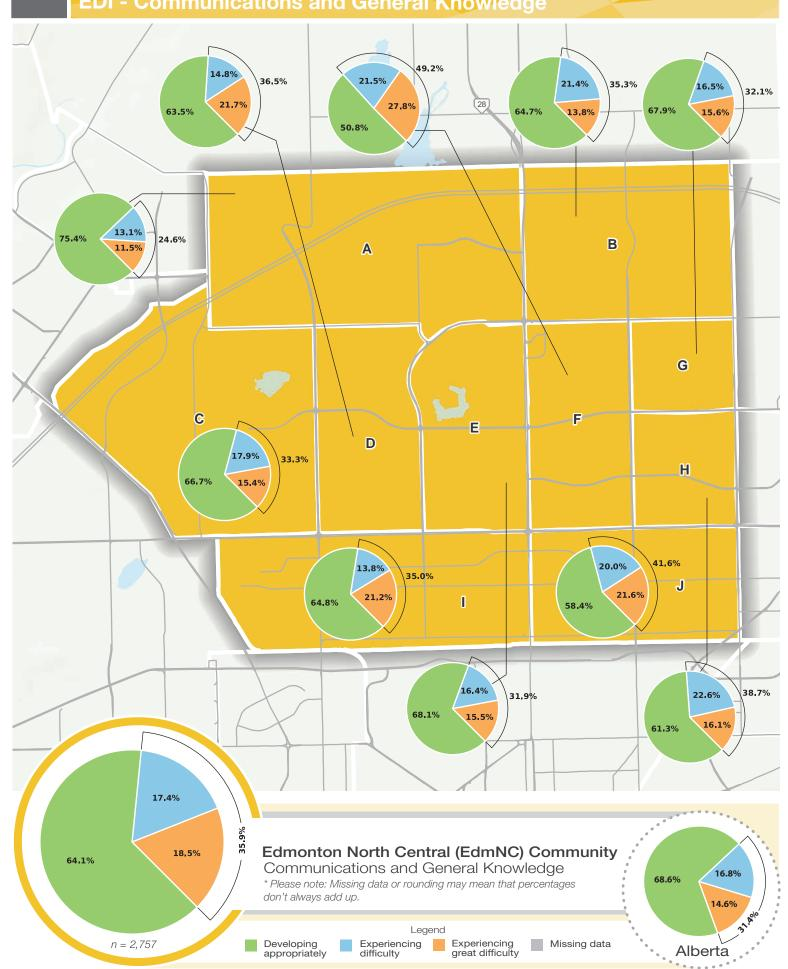
Edmonton North Central

EDI - Language and Thinking Skills



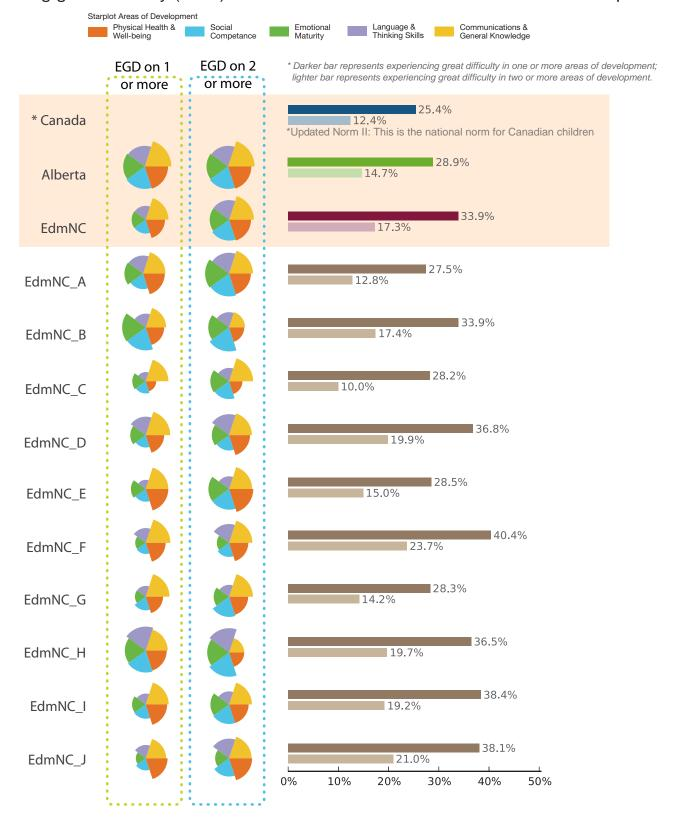
Edmonton North Central

EDI - Communications and General Knowledge



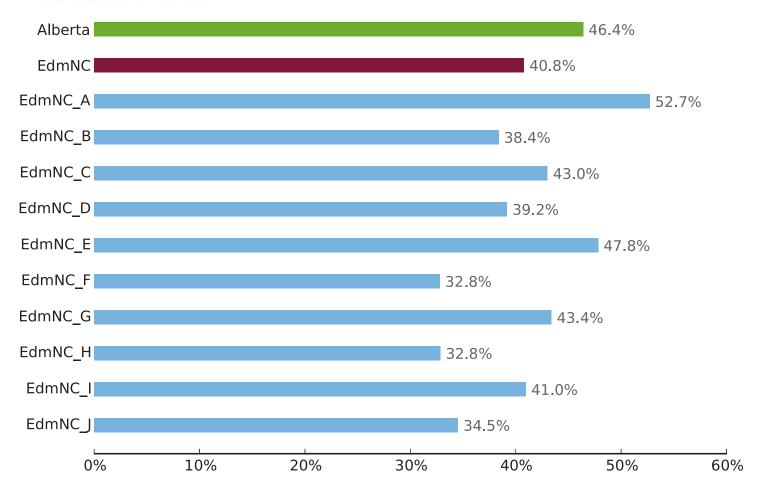
Edmonton North Central EDI - Experiencing Great Difficulty

Experiencing great difficulty (EGD) in one or more and two or more areas of development



Developing appropriately in all areas of development

* Please note: Canadian norm not available.



C-31.11

Edmonton North Central

Community Resources

Community resources summary

This is a list of the community resources accessed by the community both within and outside it's boundary as identified by coalitions using an ECMap template. Further research is being done on these resources.

of resources

mapped Resource type

• •	
139	Park or trail
130	Other ECD parks; recreation; or community centre asset
74	Playground
73	Schools
44	Spiritual centre
43	Other early learning and care asset
37	Community hall or community league facility
36	Licensed day care centre
21	Playschool/Preschool
15	Other ECD asset
8	Child and Family Services Authority (CFSA)
8	Community health centre or public health centre
7	Cultural/ethnic group organization or facility
6	Recreation centre or community centre
5	Food support
5	Head Start/Pre-Kindergarten
3	Library
2	Art gallery or museum
2	Child- or family-serving agency or organization
1	Parent Link Centre
1	Disability organizations
660	Total

To see the community resource map for this community, please click here. This map can also be found on the report USB stick. Please refer to the README.pdf file on the report USB stick for more information.