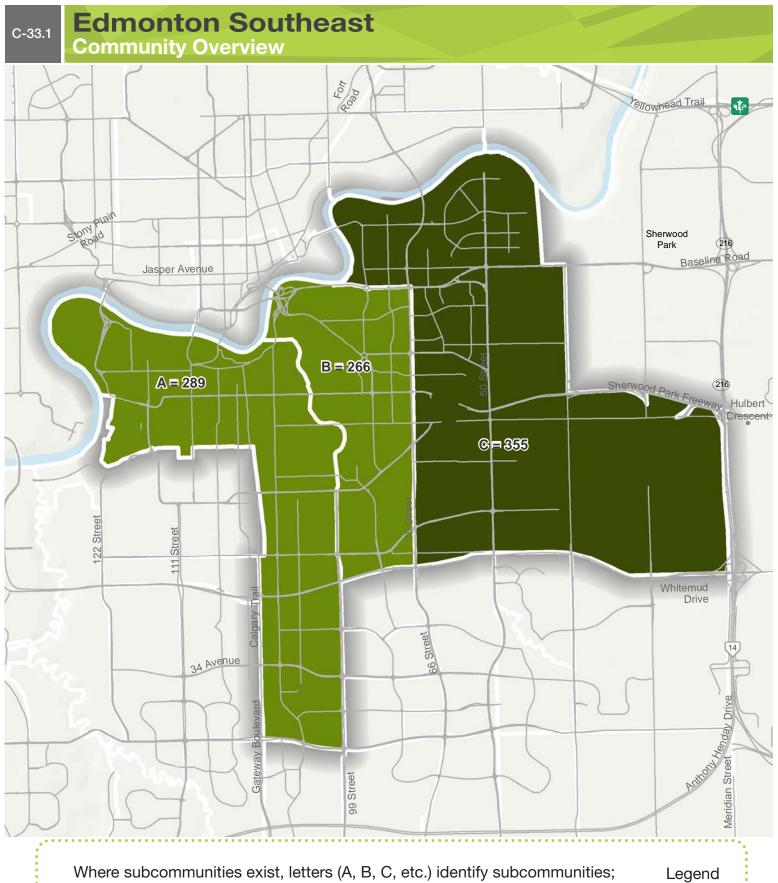


Edmonton Southeast



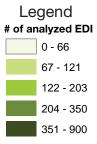


ECMap Early Child Development Mapping Project Alberta



numbers show the number of EDIs analyzed for each subcommunity.

Please note: Percentages tend to be more representative when they are based on larger numbers.



ECMap

C-33.2

EDI Summary:

Number of EDIs available: 1,076 Number of EDIs used in analysis:910 % of special needs: 2.5%

Age at EDI completion and gender

]			
Gender	≤ 5yrs 2mos N (%)	5yrs 3mos - 5yrs 6mos N (%)	5yrs 7mos - 5yrs 10mos N (%)	> 5yrs 11mos N (%)	Total N (%)
F	65 (7.1%)	126 (13.8%)	143 (15.7%)	82 (9.0%)	416 (45.7%)
	60 (6.6%)	150 (16.5%)	168 (18.5%)	116 (12.7%)	494 (54.3%)
FEMA	125 (13.7%)	276 (30.3%)	311 (34.2%)	198 (21.8%)	910 (100%)
	* Please note: The t	otal number of boys and girls in e	each category may not add un to	an exact total	

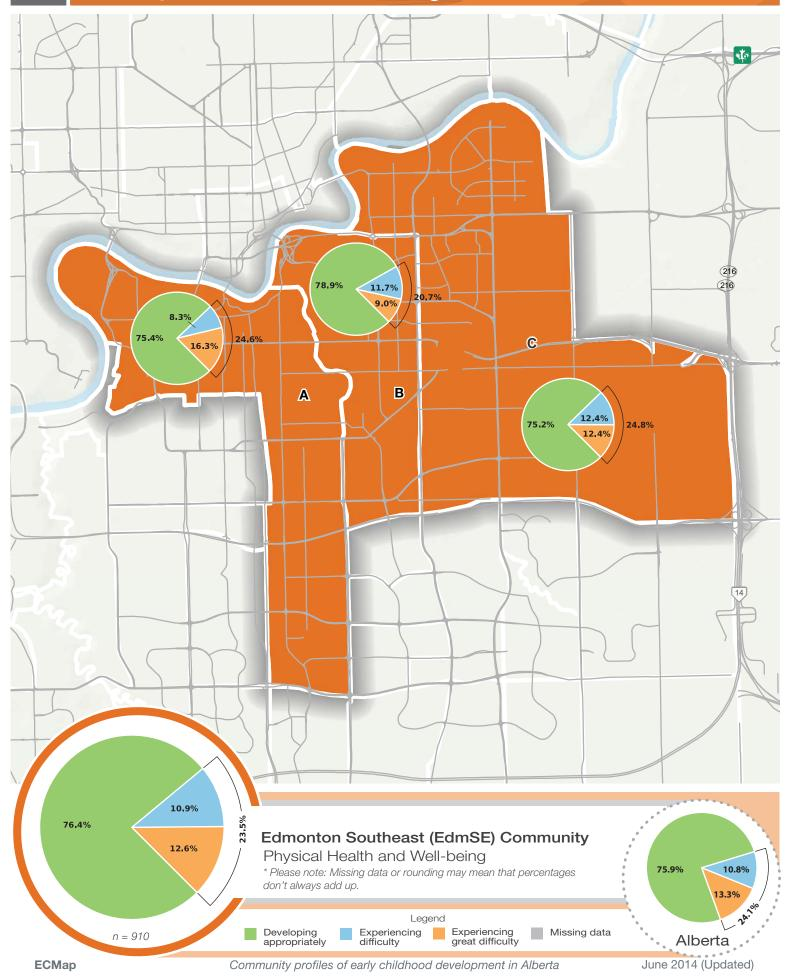
* Please note: The total number of boys and girls in each category may not add up to an exact total because gender may not have been identifed in all questionnaires.

Edmonton Southeast (EdmSE) Demographics

	EdmSE	Alberta		EdmSE	Alberta
Population	77,743	3,273,778	Unemployment rate	5.1%	4.4%
Children 0-4 years	3,020 (3.9%)	201,365 (6.2%)	Female labour force participation rate	66.5%	66.3%
Median income in 2005 of population 15 years and older	\$28,505.82	\$28,239.14	Percentage of residents with first language other than English/French	16.6%	16.8%
			Percentage of immigrants	15.0%	15.0%
	Ba	sed on Statistics Canada .	2006 census data, which provides the most recen	t reliable provinc	cewide data.

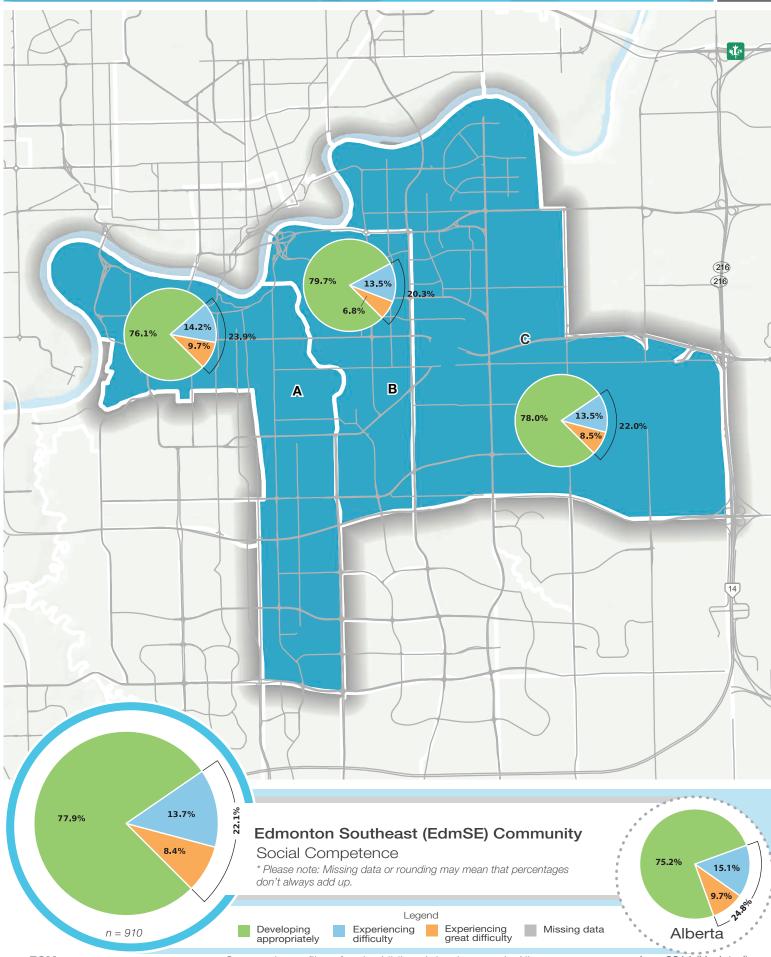
Edmonton Southeast EDI - Physical Health and Well-being

C-33.3



Edmonton Southeast EDI - Social Competence

C-33.4



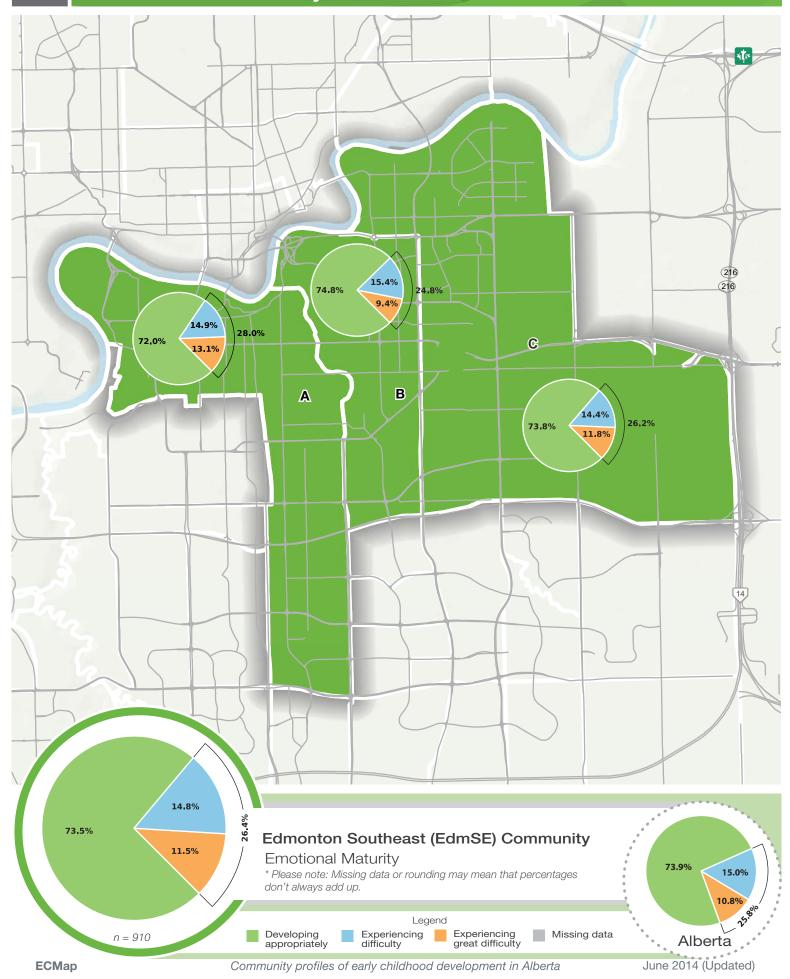
ЕСМар

Community profiles of early childhood development in Alberta

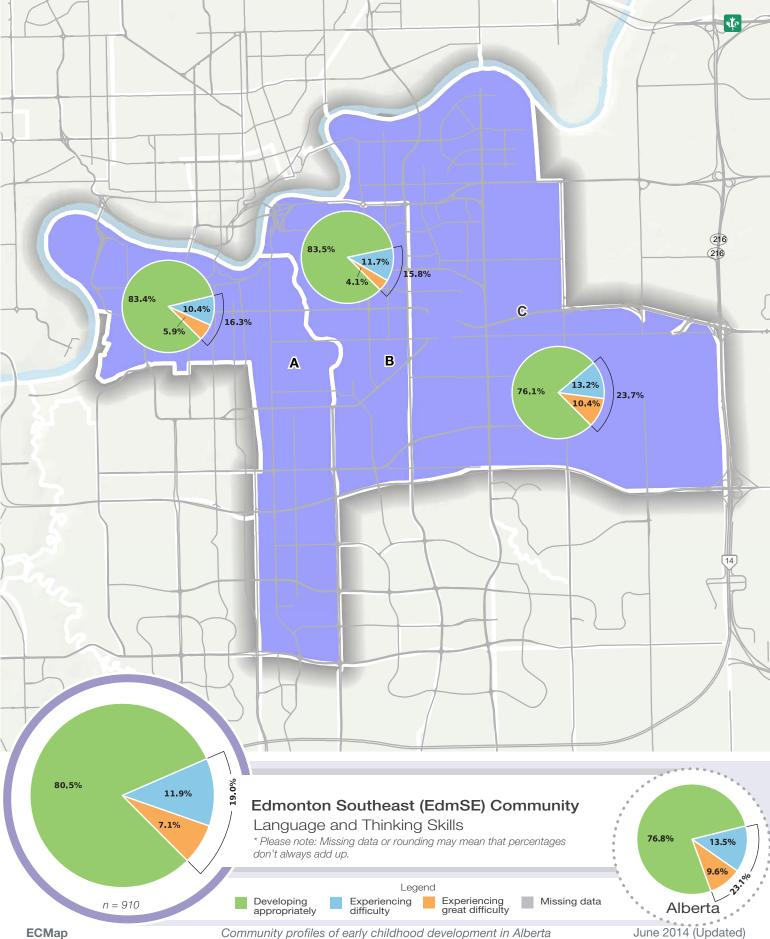
June 2014 (Updated)

Edmonton Southeast EDI - Emotional Maturity

C-33.5



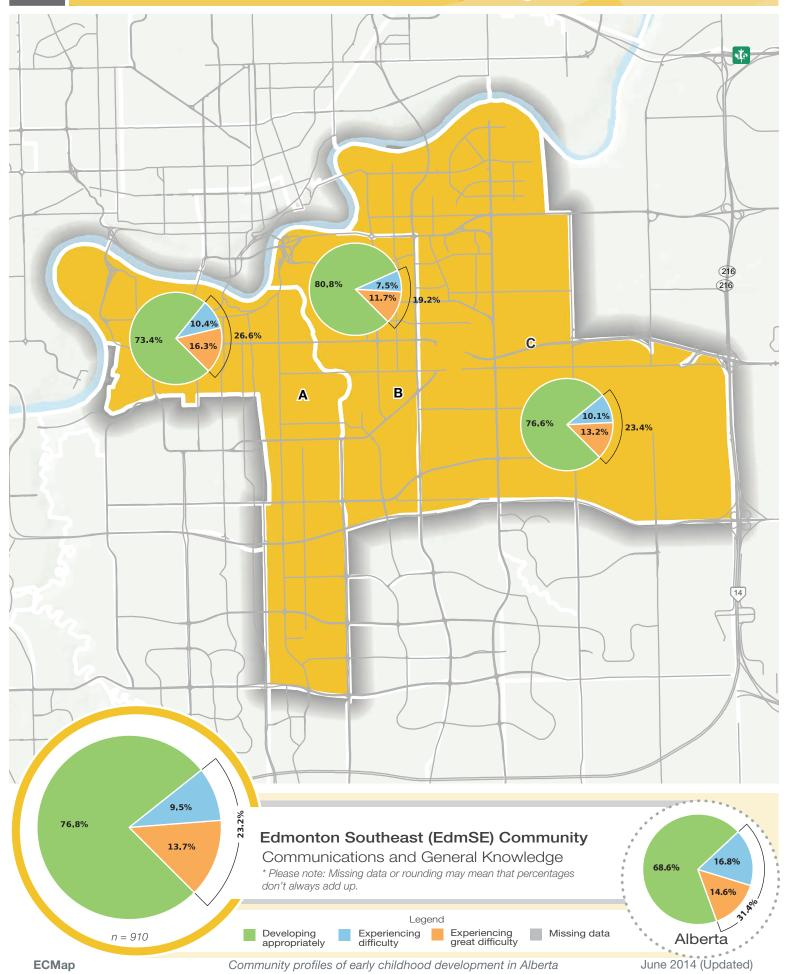




ECMap

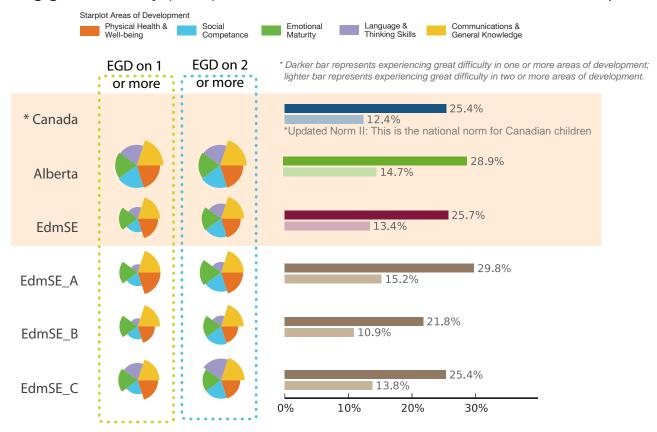
Community profiles of early childhood development in Alberta

Edmonton Southeast EDI - Communications and General Knowledge C-33.7



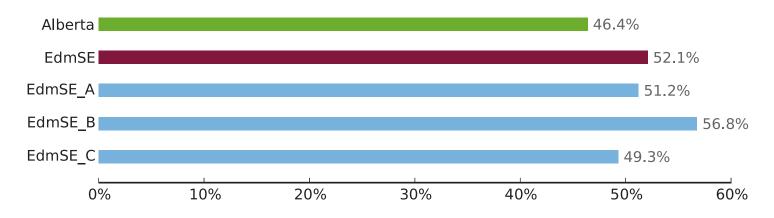
Experiencing great difficulty (EGD) in one or more and two or more areas of development

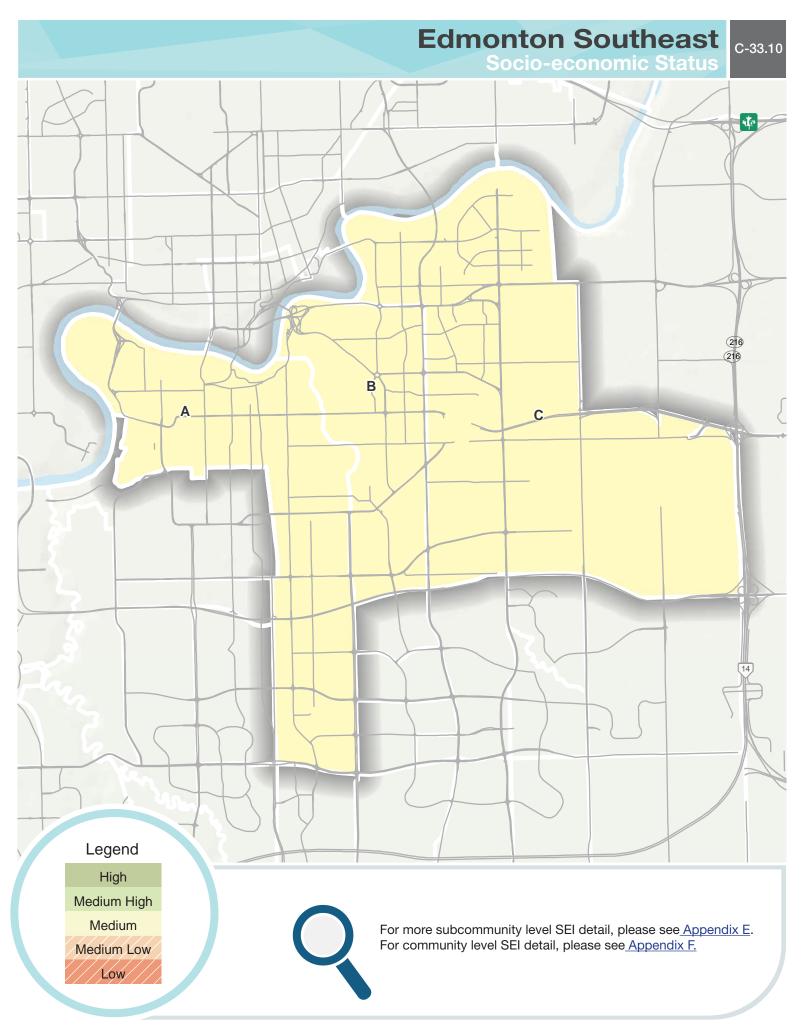
Edmonton Southeast EDI - Experiencing Great Difficulty



Developing appropriately in all areas of development

* Please note: Canadian norm not available.





Community profiles of early childhood development in Alberta

June 2014 (Updated)

Community resources summary

This is a list of the community resources accessed by the community both within and outside it's boundary as identified by coalitions using an ECMap template. Further research is being done on these resources.

_ _ _ _ _ _ _ _ _

# of resources	
mapped	Resource type
204	Other ECD parks; recreation; or community centre asset
130	Park or trail
87	Playground
70	Other ECD asset
58	Other ECD arts; music and culture asset
56	Spiritual centre
53	Schools
44	Community hall or community league facility
39	Other child- and family-serving asset
34	Licensed day care centre
29	Other early learning and care asset
23	Playschool/Preschool
12	Food support
12	Recreation centre or community centre
11	Disability organizations
9	Child and Family Services Authority (CFSA)
7	Physician office only
6	Cultural/ethnic group organization or facility
5	Library
4	Art gallery or museum
4	Other ECD health asset
4	Other ECD religious or spiritual asset
3	Child- or family-serving agency or organization
2	Live performance space
1	Hospital
1	Mental health services centre
1	Organizations providing services primarily for women
1	Parent Link Centre
1	Portable ECD early learning and care
1	Settlement agency or other immigrant/refugee/newcomer organization
1	Community health centre or public health centre
913	Total
	see the community resource map for this community, please click <u>here</u> . his map can also be found on the report USB stick. Please refer to the README.pdf file on the report USB stick for more information.