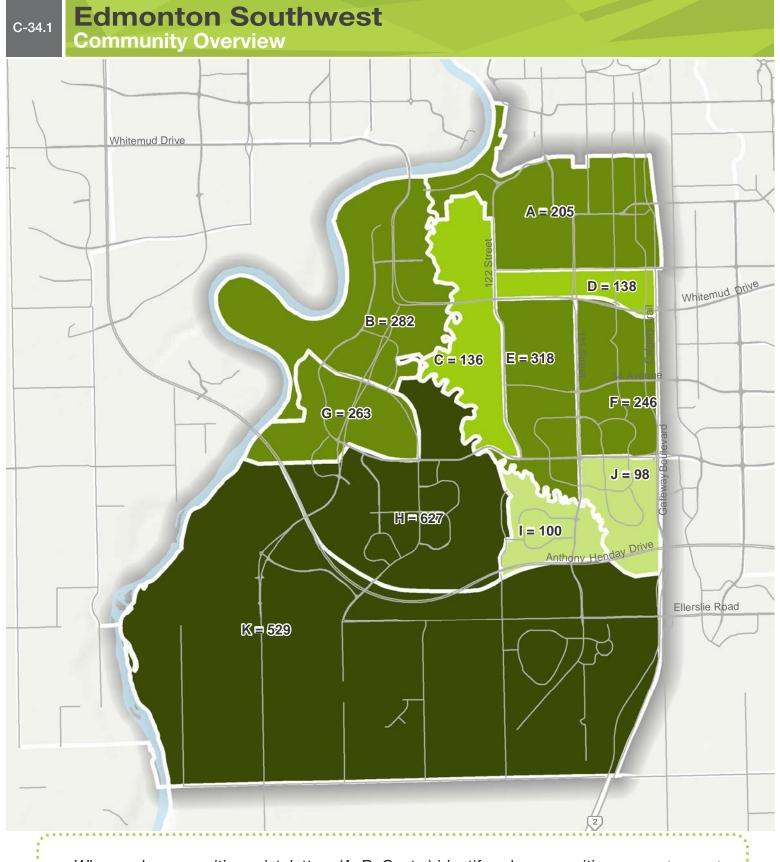


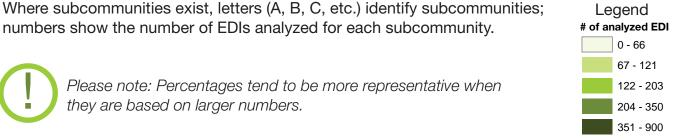
June 2014 (Updated)

Edmonton Southwest









Edmonton Southwest

Additional Community Information

EDI Summary:

Number of EDIs available: 3,381

Number of EDIs used in analysis:2,942

% of special needs: 1.9%

Age at EDI completion and gender

	Age Groups —						
Gender	≤ 5yrs 2mos N (%)	5yrs 3mos - 5yrs 6mos N (%)	5yrs 7mos - 5yrs 10mos N (%)	> 5yrs 11mos N (%)	Total N (%)		
F	253 (8.6%)	434 (14.8%)	441 (15.0%)	264 (9.0%)	1,392 (47.3%)		
MS	199 (6.8%)	506 (17.2%)	526 (17.9%)	319 (10.8%)	1,550 (52.7%)		
FYMS	452 (15.4%)	940 (32.0%)	967 (32.9%)	583 (19.8%)	2,942 (100%)		

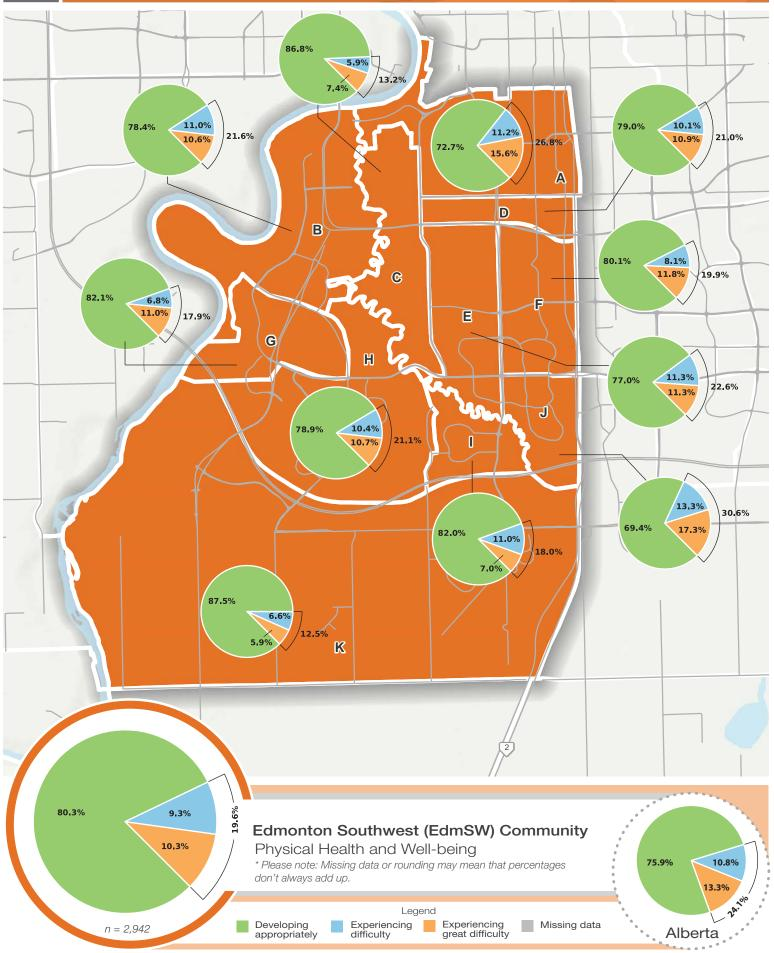
^{*} Please note: The total number of boys and girls in each category may not add up to an exact total because gender may not have been identifed in all questionnaires.

Edmonton Southwest (EdmSW) Demographics

	EdmSW	Alberta		EdmSW	Alberta
Population	112,461	3,273,778	Unemployment rate	4.2%	4.4%
Children 0-4 years	6,455 (5.7%)	201,365 (6.2%)	Female labour force participation rate	66.1%	66.3%
Median income in 2005 of population 15 years and older	\$33,655.07	\$28,239.14	Percentage of residents with first language other than English/French	25.1%	16.8%
			Percentage of immigrants	23.8%	15.0%

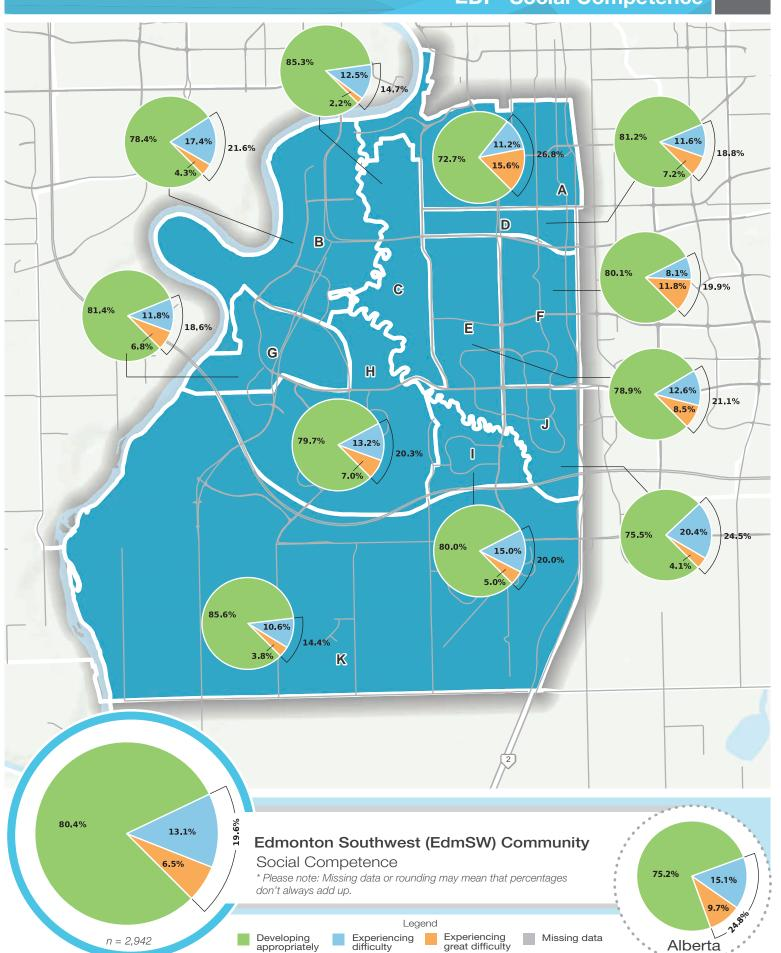
Based on Statistics Canada 2006 census data, which provides the most recent reliable provincewide data.

Edmonton Southwest EDI - Physical Health and Well-being



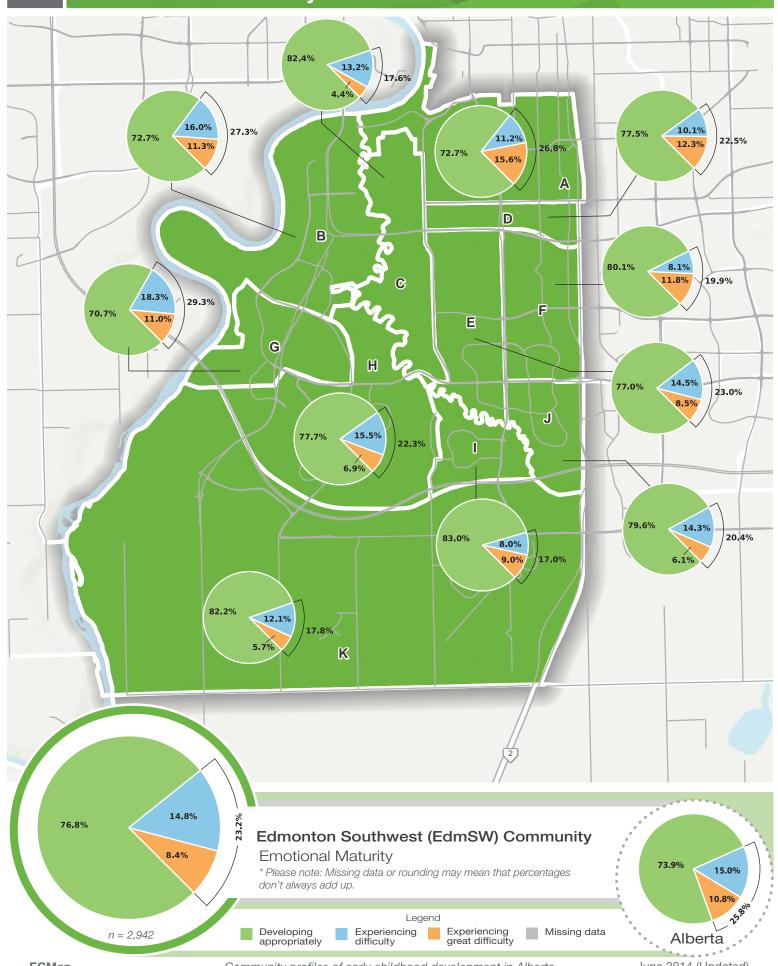
Edmonton Southwest EDI - Social Competence

C-34.4

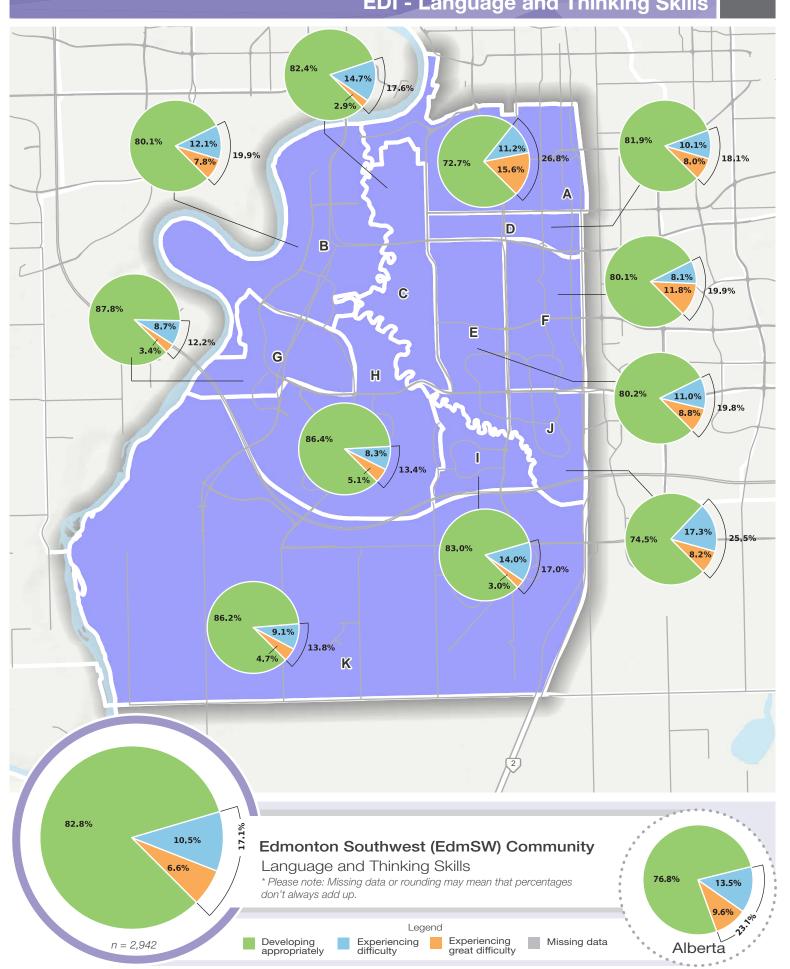


Edmonton Southwest EDI - Emotional Maturity



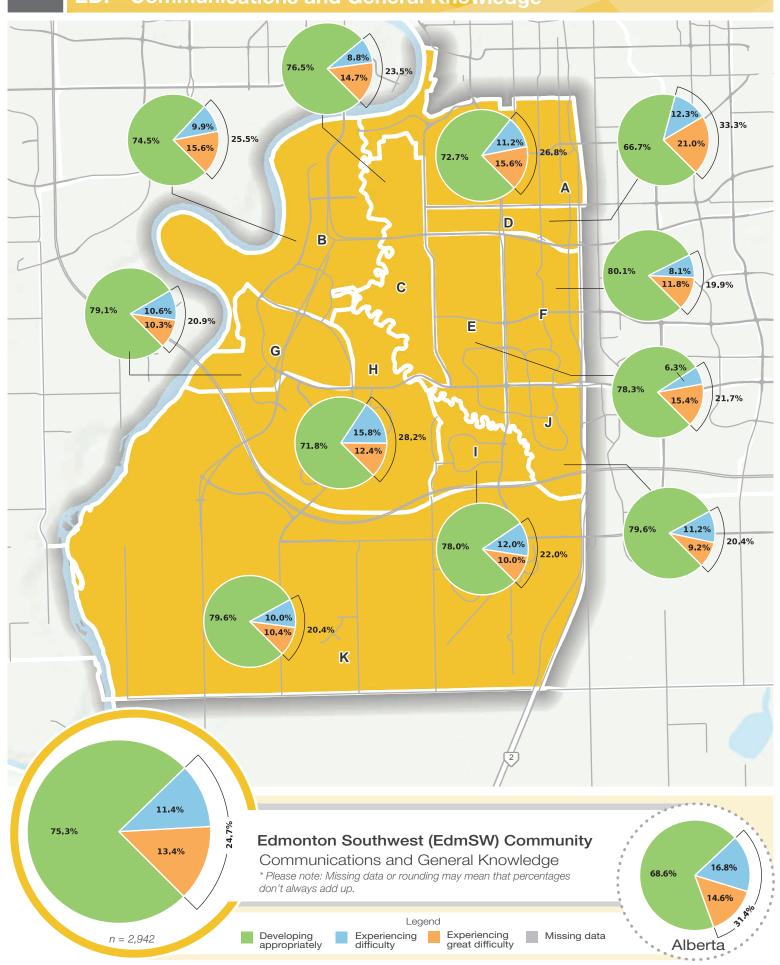


Edmonton Southwest EDI - Language and Thinking Skills



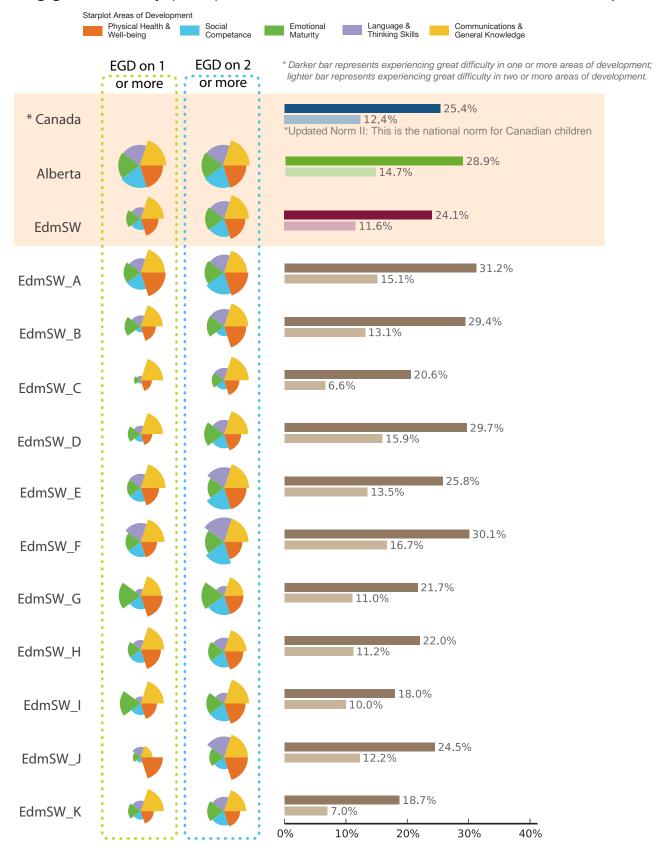
Edmonton Southwest

EDI - Communications and General Knowledge



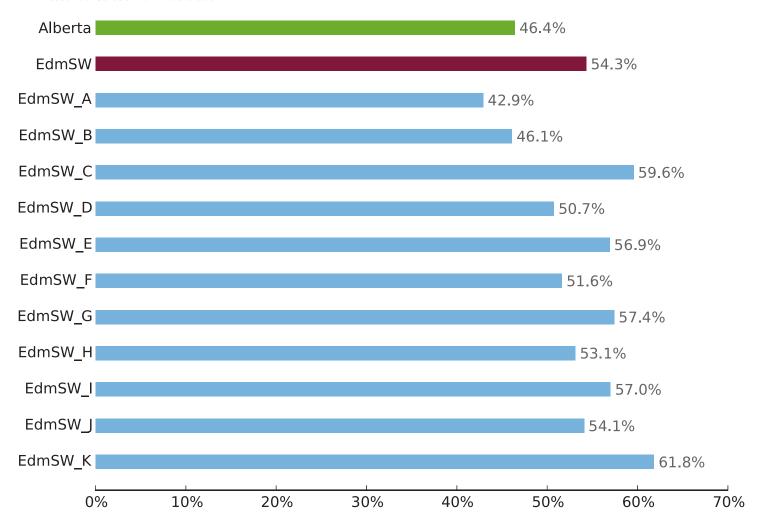
Edmonton Southwest EDI - Experiencing Great Difficulty

Experiencing great difficulty (EGD) in one or more and two or more areas of development



Developing appropriately in all areas of development

* Please note: Canadian norm not available.



Edmonton Southwest

Community Resources

Community resources summary

This is a list of the community resources accessed by the community both within and outside it's boundary as identified by coalitions using an ECMap template. Further research is being done on these resources.

of resources

mapped Resource type

	7 1
234	Park or trail
163	Other ECD parks; recreation; or community centre asset
70	Playground
48	Schools
38	Other early learning and care asset
31	Playschool/Preschool
30	Licensed day care centre
24	Community hall or community league facility
19	Other ECD asset
16	Other ECD health asset
14	Portable ECD parks; recreation or community centre asset
14	Recreation centre or community centre
14	Spiritual centre
7	Portable ECD early learning and care
6	Other ECD arts; music and culture asset
6	Child- or family-serving agency or organization
5	Food support
5	Head Start/Pre-Kindergarten
2	Library
2	Cultural/ethnic group organization or facility
1	Art gallery or museum
1	Low income/poverty family support
1	Portable child- and family-serving asset
1	Community health centre or public health centre
1	Disability organizations
753	Total

To see the community resource map for this community, please click here. This map can also be found on the report USB stick. Please refer to the README.pdf file on the report USB stick for more information.