

June 2014 (Updated)

Edson





Where subcommunities exist, letters (A, B, C, etc.) identify subcommunities; numbers show the number of EDIs analyzed for each subcommunity.



Cadomin

Please note: Percentages tend to be more representative when they are based on larger numbers.





204 - 350 351 - 900

EDI Summary:

Number of EDIs available: 358

Number of EDIs used in analysis:324

% of special needs: 3.9%

Age at EDI completion and gender

	Age Groups —							
Gender	≤ 5yrs 2mos N (%)	5yrs 3mos - 5yrs 6mos N (%)	5yrs 7mos - 5yrs 10mos N (%)	> 5yrs 11mos N (%)	Total N (%)			
F	7 (2.2%)	53 (16.4%)	50 (15.4%)	36 (11.1%)	146 (45.1%)			
MS	15 (4.6%)	52 (16.0%)	57 (17.6%)	54 (16.7%)	178 (54.9%)			
FM	22 (6.8%)	105 (32.4%)	107 (33.0%)	90 (27.8%)	324 (100%)			

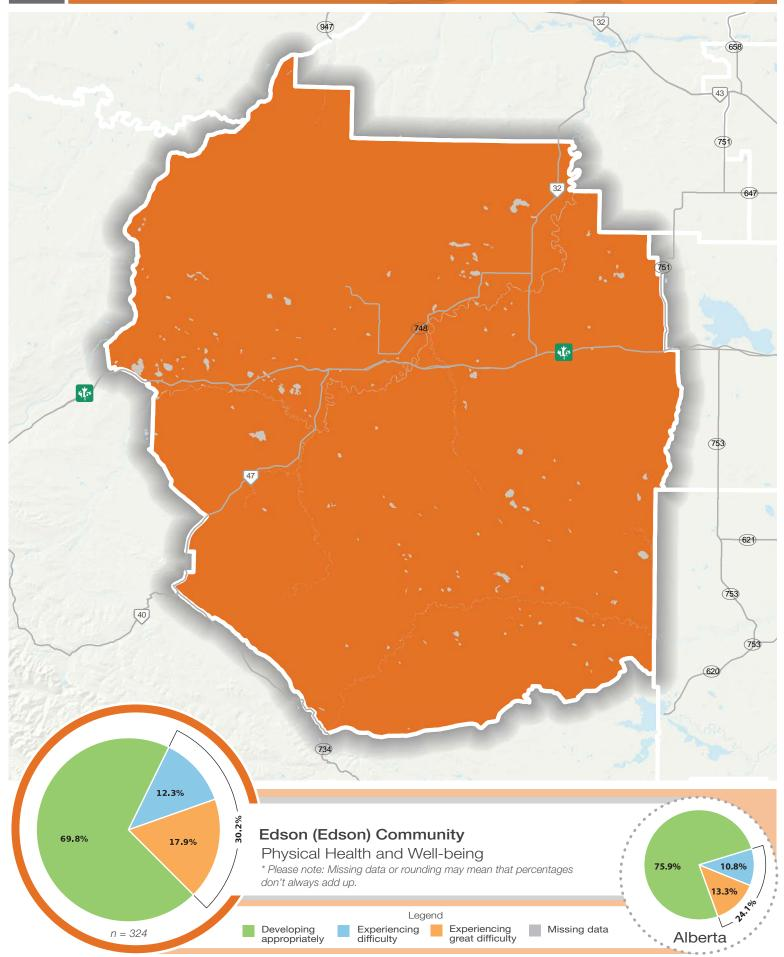
^{*} Please note: The total number of boys and girls in each category may not add up to an exact total because gender may not have been identifed in all questionnaires.

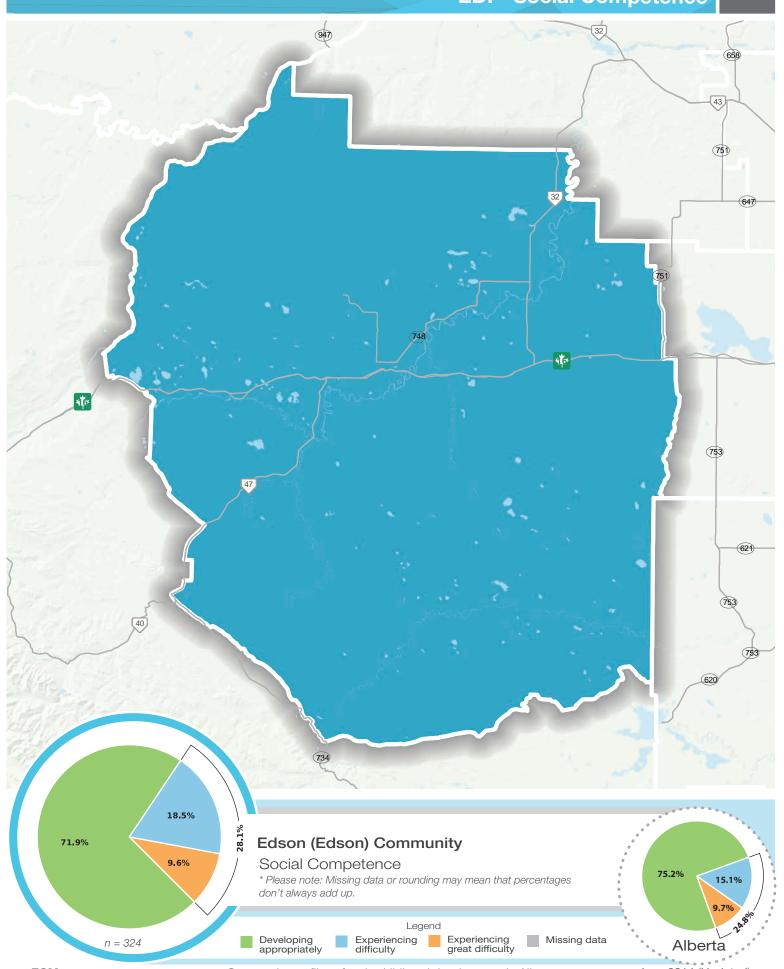
Edson (Edson) Demographics

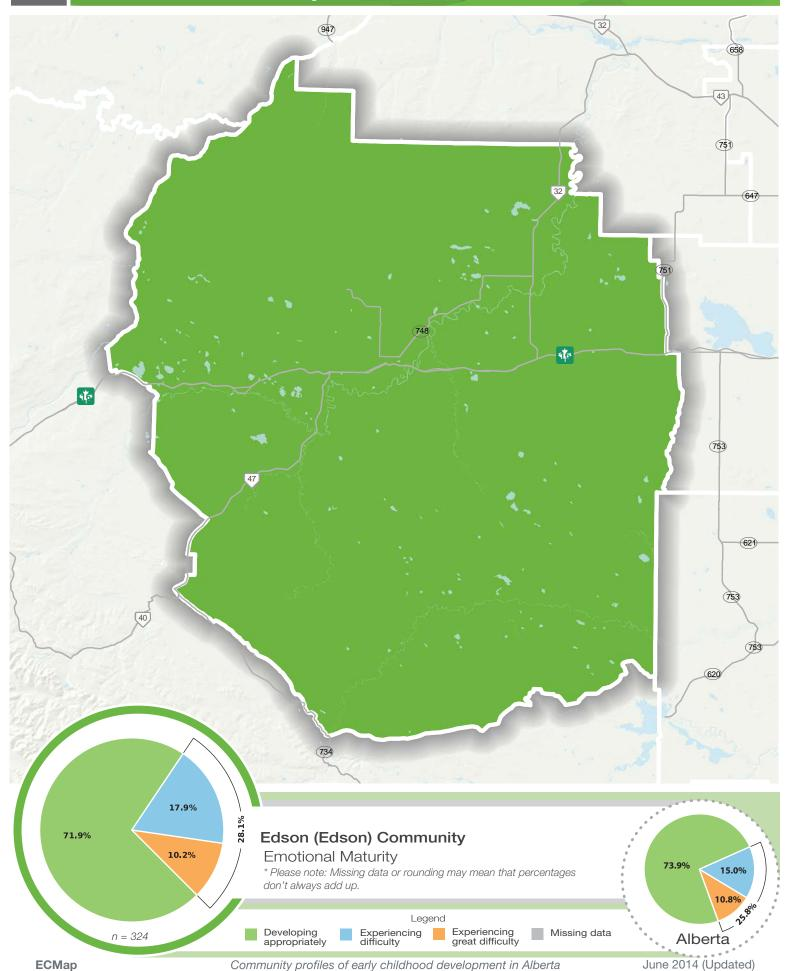
	Edson	Alberta		Edson	Alberta
Population	13,924	3,273,778	Unemployment rate	5.1%	4.4%
Children 0-4 years	880 (6.3%)	201,365 (6.2%)	Female labour force participation rate	68.0%	66.3%
Median income in 2005 of population 15 years and older	\$28,745.12	\$28,239.14	Percentage of residents with first language other than English/French	7.9%	16.8%
			Percentage of immigrants	6.0%	15.0%

Based on Statistics Canada 2006 census data, which provides the most recent reliable provincewide data.

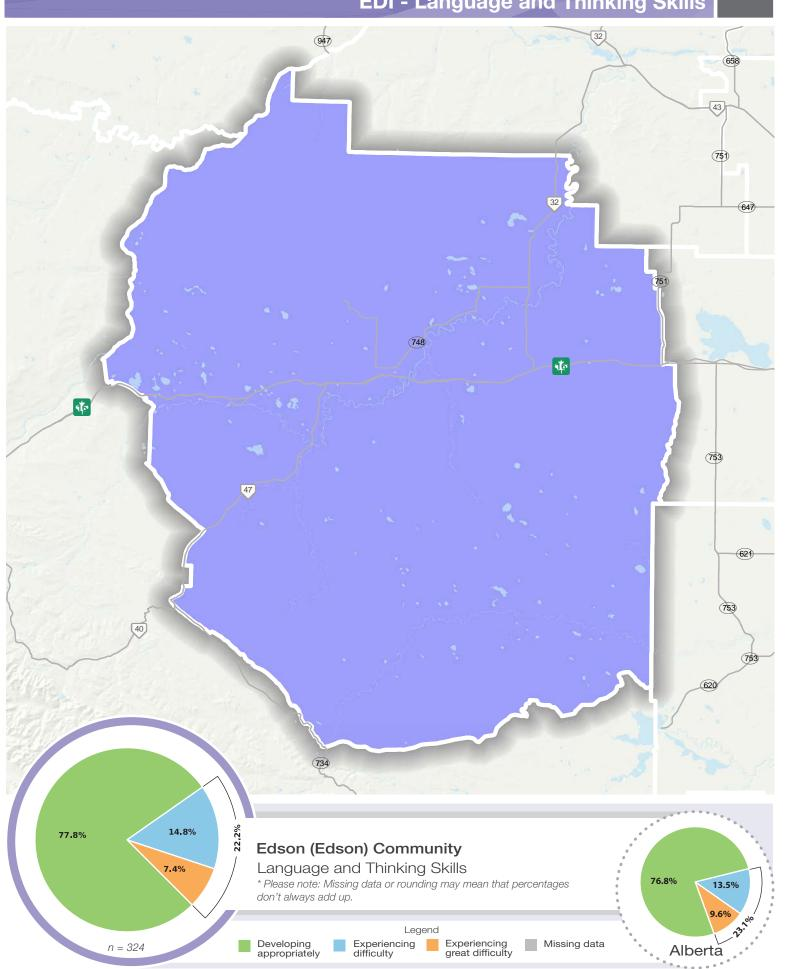
Edson EDI - Physical Health and Well-being

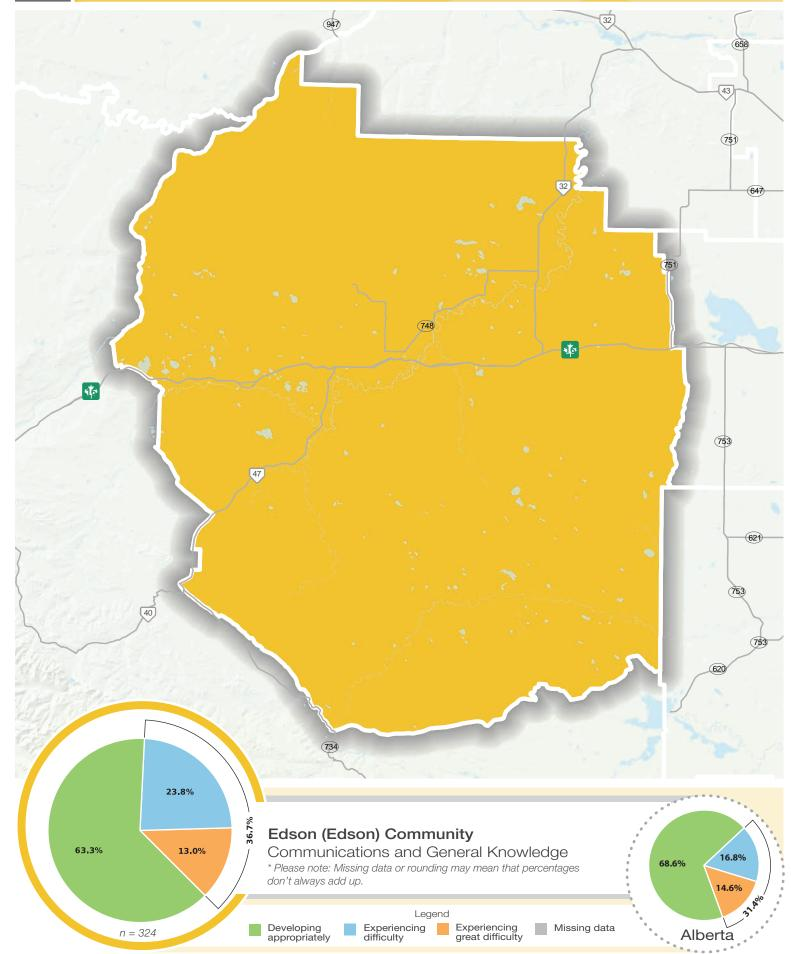




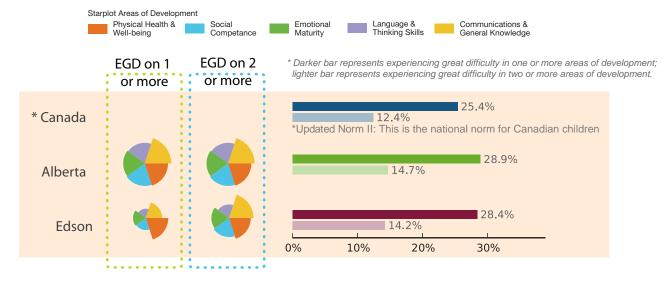


Edson EDI - Language and Thinking Skills

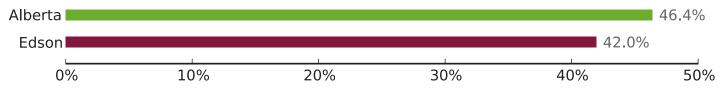




Experiencing great difficulty (EGD) in one or more and two or more areas of development



Developing appropriately in all areas of development * Please note: Canadian norm not available.



High
Medium High
Medium
Medium Low

Low

Legend



For more subcommunity level SEI detail, please see <u>Appendix E</u>. For community level SEI detail, please see <u>Appendix F</u>.

EdsonCommunity Resources

Community resources summary

This is a list of the community resources accessed by the community both within and outside it's boundary as identified by coalitions using an ECMap template. Further research is being done on these resources.

of resources

mapped Resource type

16	Community hall or community league facility
	·
6	Playground
5	Other ECD asset
5	Park or trail
3	Community health centre or public health centre
2	Licensed family day homes
2	Nursery schools
2	Playschool/Preschool
2	Schools
1	Library
1	Art gallery or museum
1	Other ECD arts; music and culture asset
1	Other ECD health asset
1	Other ECD parks; recreation; or community centre asset
1	Parent Link Centre
49	Total

To see the community resource map for this community, please click here. This map can also be found on the report USB stick. Please refer to the README.pdf file on the report USB stick for more information.