

June 2014 (Updated)

Fort Macleod and Area

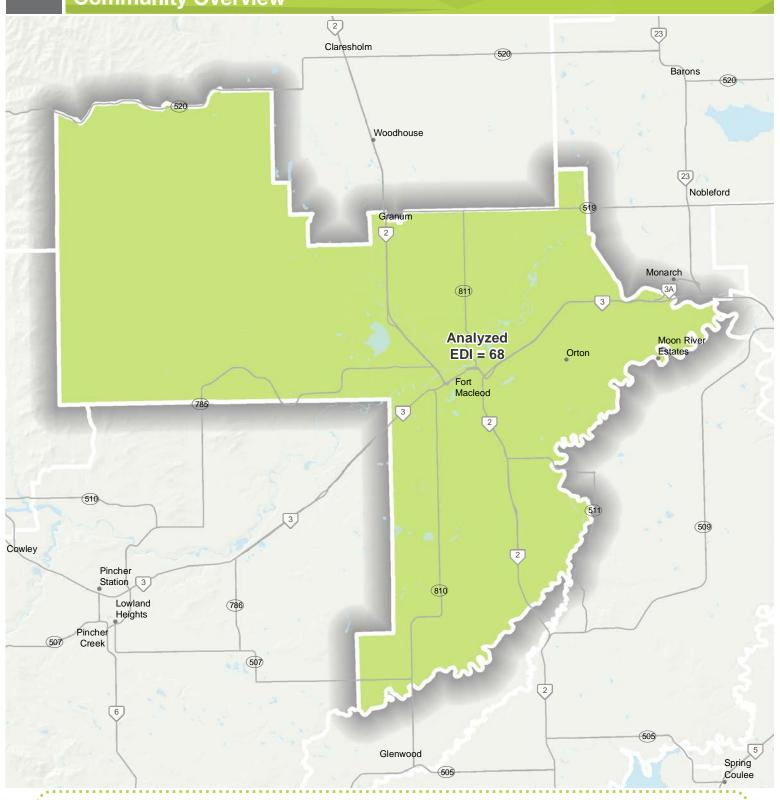




C-40.1

Fort Macleod and Area

Community Overview



Where subcommunities exist, letters (A, B, C, etc.) identify subcommunities; numbers show the number of EDIs analyzed for each subcommunity.



Please note: Percentages tend to be more representative when they are based on larger numbers.









- 204 350
- 351 900

Fort Macleod and Area

Additional Community Information

EDI Summary:

Number of EDIs available: 75

Number of EDIs used in analysis:68

% of special needs: 0.0%

Age at EDI completion and gender

	Age Groups —						
Gender	≤ 5yrs 2mos N (%)	5yrs 3mos - 5yrs 6mos N (%)	5yrs 7mos - 5yrs 10mos N (%)	> 5yrs 11mos N (%)	Total N (%)		
F	0 (0.0%)	6 (8.8%)	13 (19.1%)	9 (13.2%)	28 (41.2%)		
MS	0 (0.0%)	13 (19.1%)	12 (17.6%)	15 (22.1%)	40 (58.8%)		
FXM	0 (0.0%)	19 (27.9%)	25 (36.8%)	24 (35.3%)	68 (100%)		

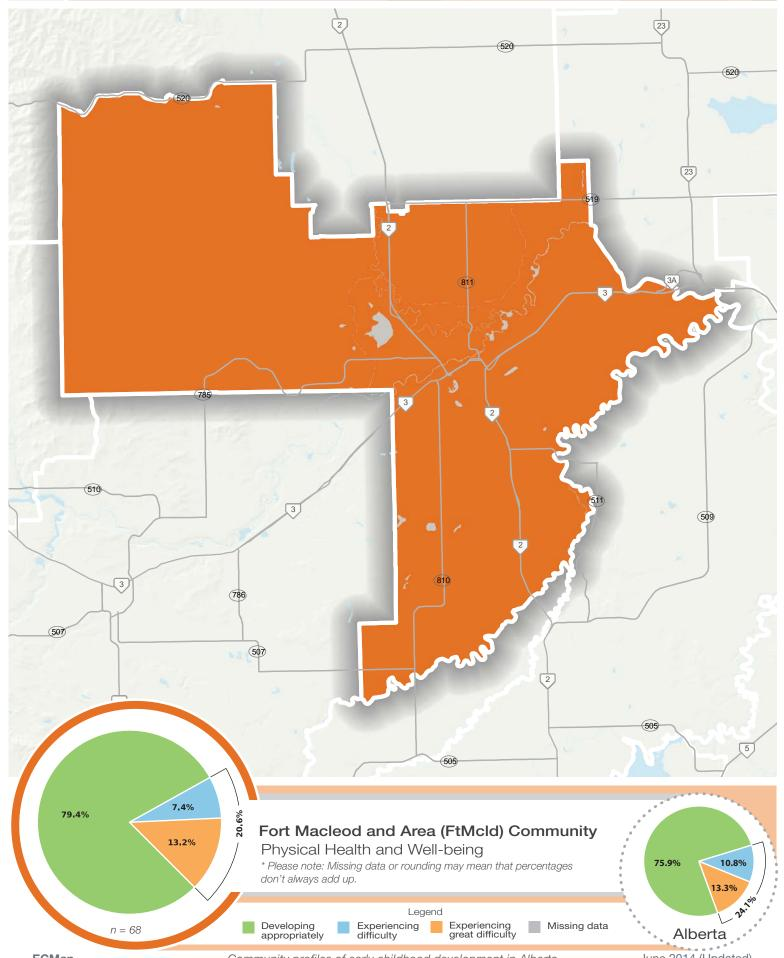
^{*} Please note: The total number of boys and girls in each category may not add up to an exact total because gender may not have been identifed in all questionnaires.

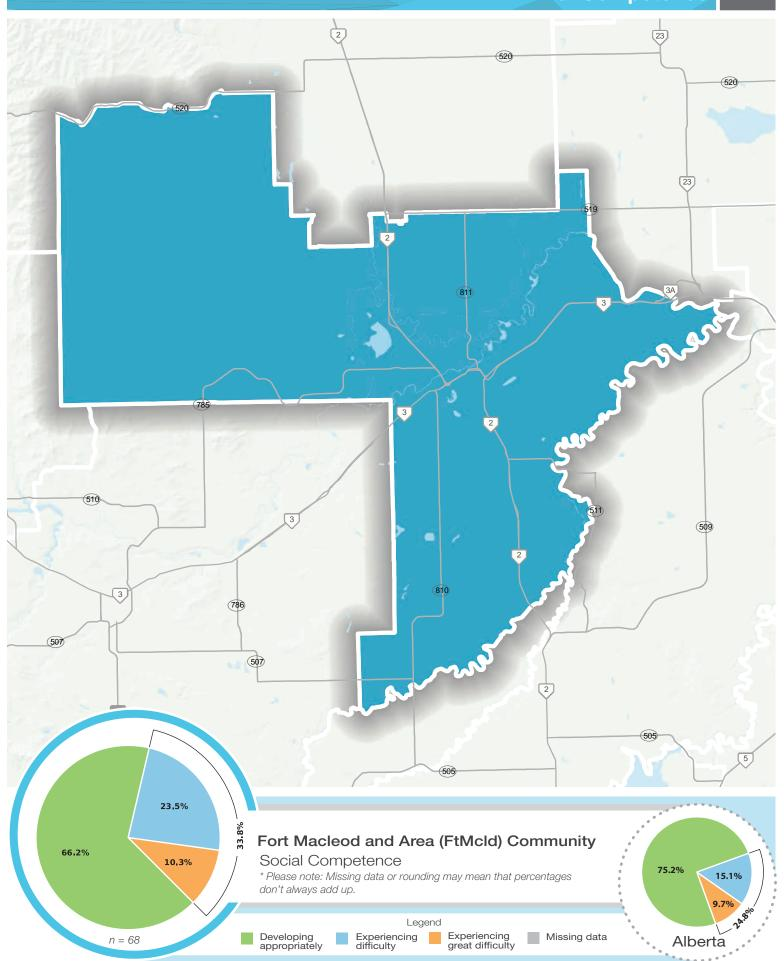
Fort Macleod and Area (FtMcld) Demographics

	FtMcId	Alberta		FtMcId	Alberta
Population	4,965	3,273,778	Unemployment rate	3.5%	4.4%
Children 0-4 years	325 (6.5%)	201,365 (6.2%)	Female labour force participation rate	63.4%	66.3%
Median income in 2005 of population 15 years and older	\$22,291.40	\$28,239.14	Percentage of residents with first language other than English/French	12.9%	16.8%
			Percentage of immigrants	11.2%	15.0%

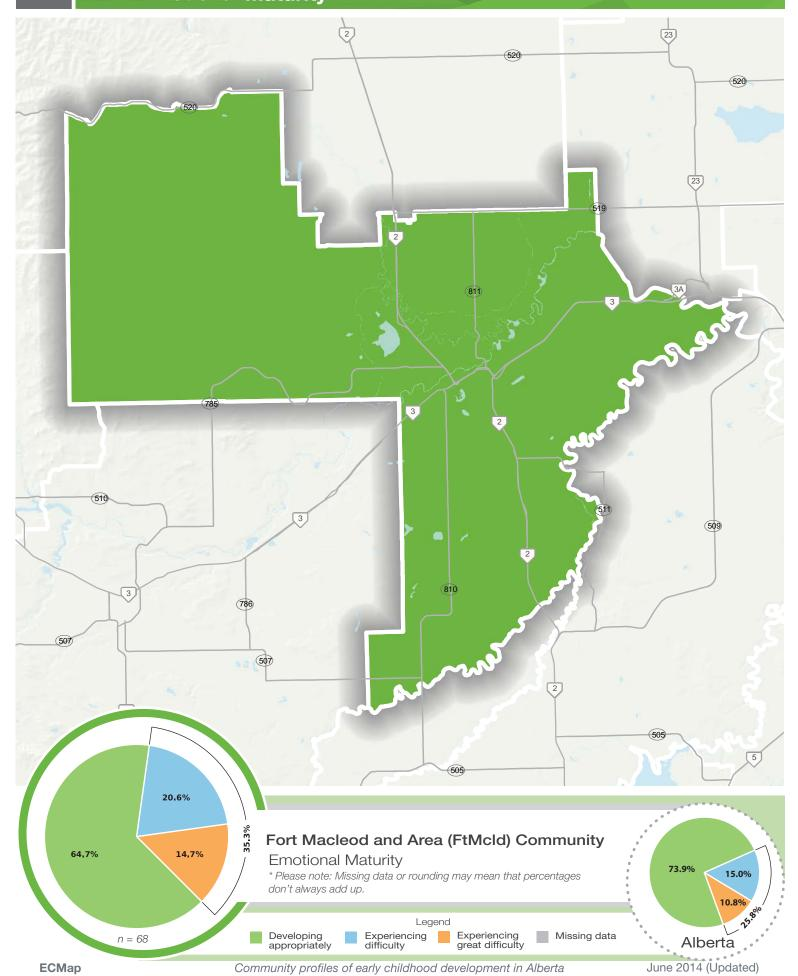
Based on Statistics Canada 2006 census data, which provides the most recent reliable provincewide data.

Fort Macleod and Area EDI - Physical Health and Well-being

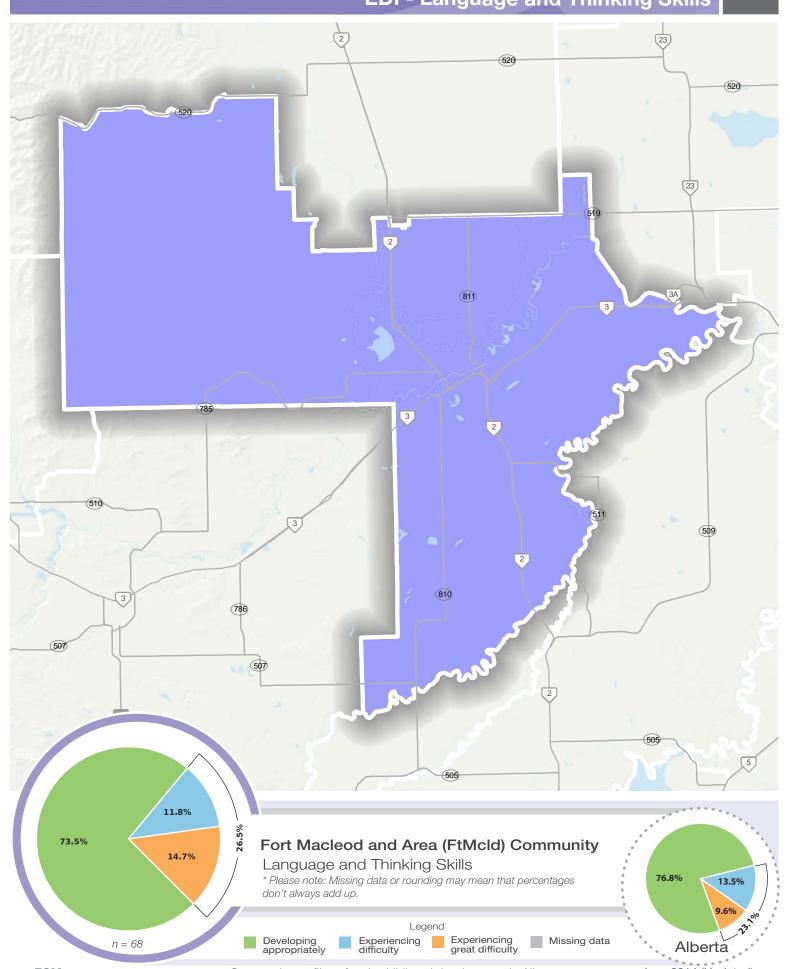




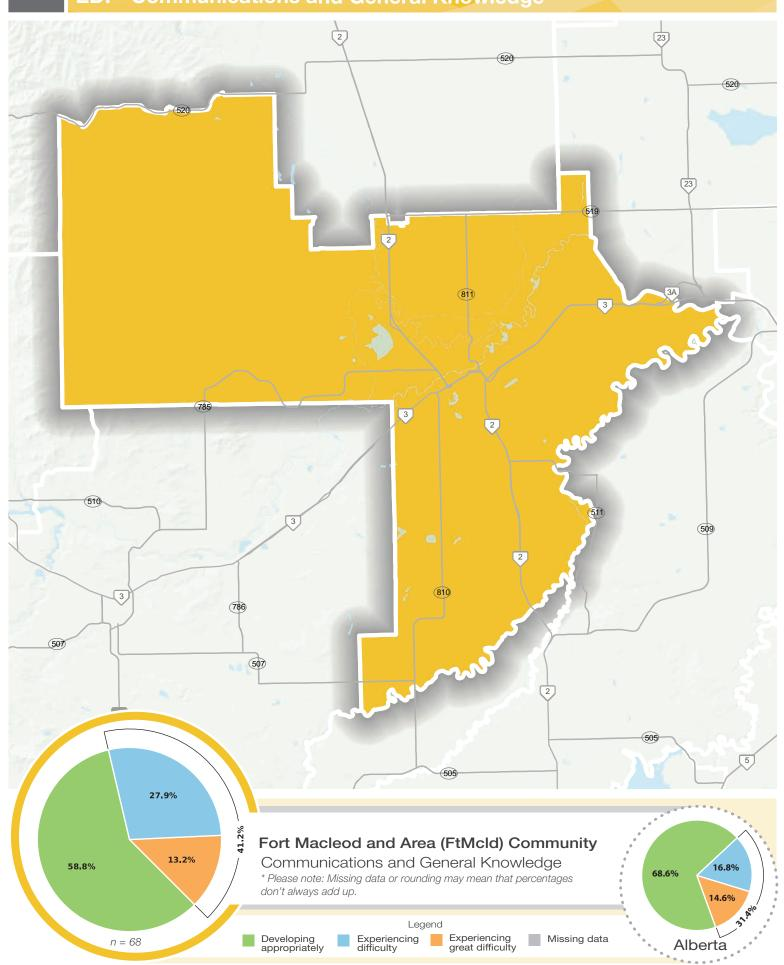
Fort Macleod and Area EDI - Emotional Maturity



Fort Macleod and Area EDI - Language and Thinking Skills

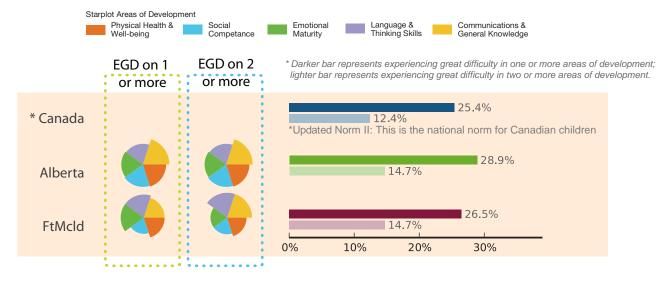


Fort Macleod and Area
EDI - Communications and General Knowledge



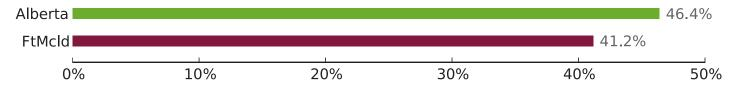
Fort Macleod and Area EDI - Experiencing Great Difficulty

Experiencing great difficulty (EGD) in one or more and two or more areas of development

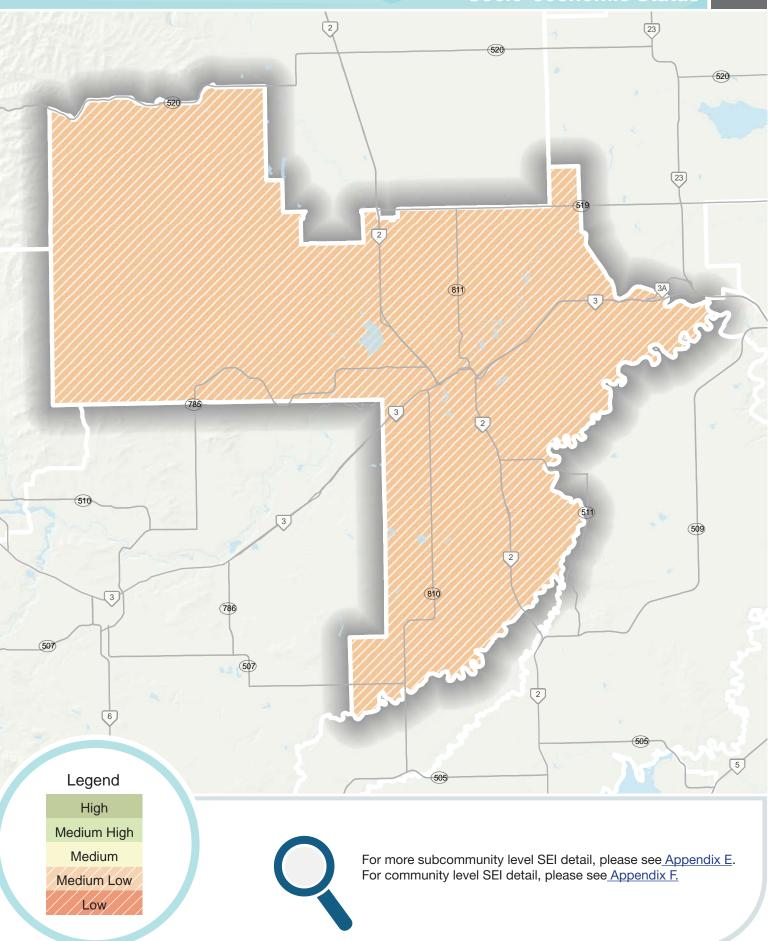


Developing appropriately in all areas of development

* Please note: Canadian norm not available.



Socio-economic Status



Fort Macleod and Area

Community Resources

Community resources summary

This is a list of the community resources accessed by the community both within and outside it's boundary as identified by coalitions using an ECMap template. Further research is being done on these resources.

of resources

82

Total

mapped	Resource type
16	Other ECD asset
9	Child- or family-serving agency or organization
8	Other ECD parks; recreation; or community centre asset
8	Schools
8	Spiritual centre
6	Park or trail
6	Playground
4	Other ECD arts; music and culture asset
4	Other early learning and care asset
2	Recreation centre or community centre
1	Hospital
1	Housing support
1	Library
1	Licensed day care centre
1	Licensed family day homes
1	Child and Family Services Authority (CFSA)
1	Parent Link Centre
1	Playschool/Preschool
1	Portable ECD early learning and care
1	Portable ECD health support
1	Cultural/ethnic group organization or facility

To see the community resource map for this community, please click here. This map can also be found on the report USB stick. Please refer to the README.pdf file on the report USB stick for more information.