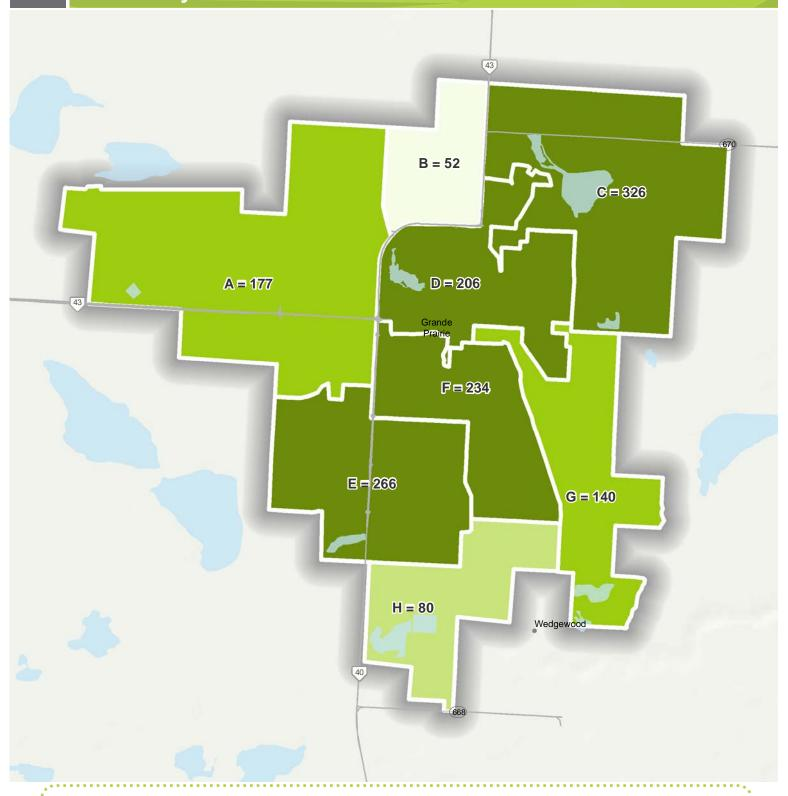


June 2014 (Updated)

Grande Prairie








Where subcommunities exist, letters (A, B, C, etc.) identify subcommunities; numbers show the number of EDIs analyzed for each subcommunity.



Please note: Percentages tend to be more representative when they are based on larger numbers.



EDI Summary:

Number of EDIs available: 1,794

Number of EDIs used in analysis: 1,481

% of special needs: 2.0%

Age at EDI completion and gender

	Age Groups —							
Gender	≤ 5yrs 2mos N (%)	5yrs 3mos - 5yrs 6mos N (%)	5yrs 7mos - 5yrs 10mos N (%)	> 5yrs 11mos N (%)	Total N (%)			
Fy	67 (4.5%)	239 (16.1%)	248 (16.7%)	151 (10.2%)	705 (47.6%)			
MS	61 (4.1%)	249 (16.8%)	270 (18.2%)	192 (13.0%)	772 (52.1%)			
FYMN	128 (8.6%)	488 (33.0%)	518 (35.0%)	343 (23.2%)	1,481 (100%)			

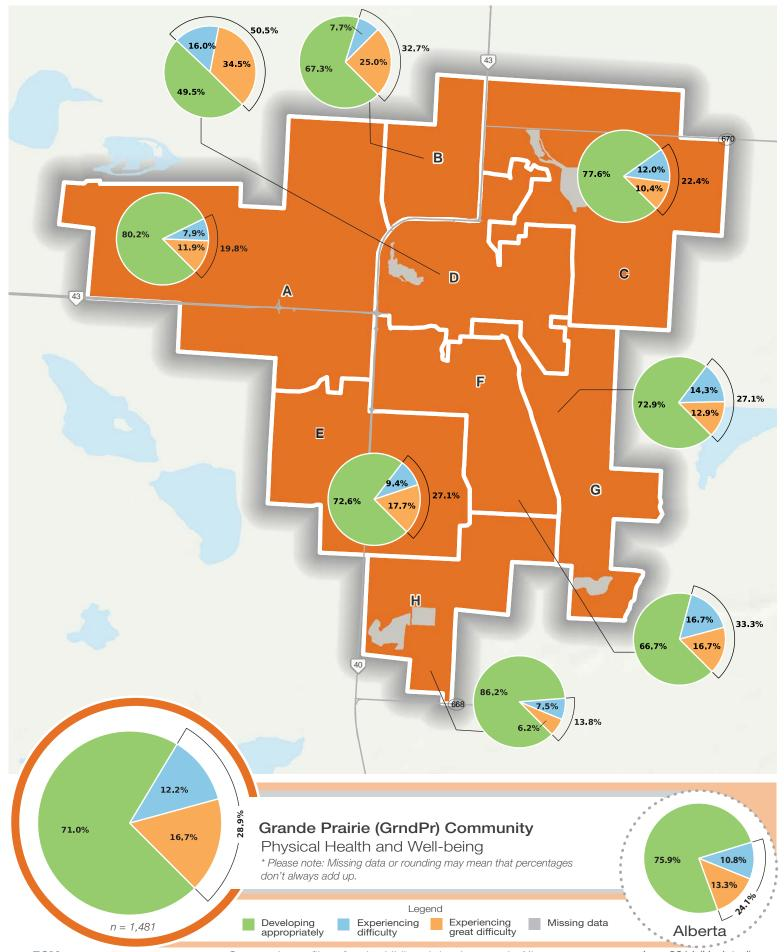
^{*} Please note: The total number of boys and girls in each category may not add up to an exact total because gender may not have been identifed in all questionnaires.

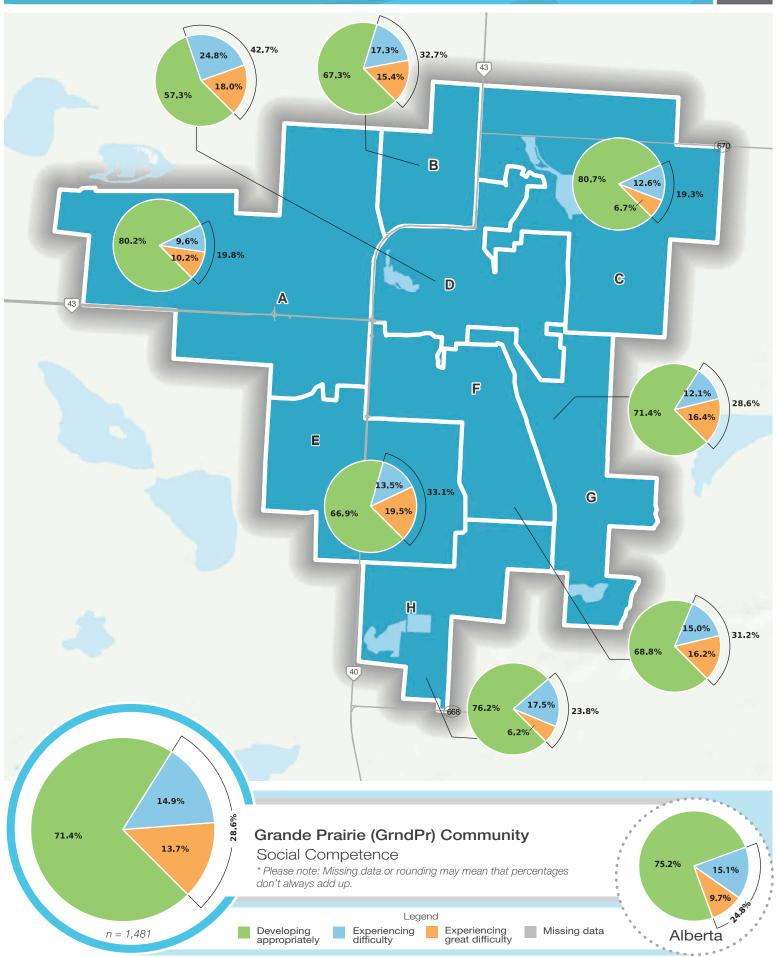
Grande Prairie (GrndPr) Demographics

	GrndPr	Alberta		GrndPr	Alberta
Population	47,076	3,273,778	Unemployment rate	3.4%	4.4%
Children 0-4 years	3,620 (7.7%)	201,365 (6.2%)	Female labour force participation rate	73.1%	66.3%
Median income in 2005 of population 15 years and older	\$33,561.59	\$28,239.14	Percentage of residents with first language other than English/French	7.4%	16.8%
			Percentage of immigrants	6.3%	15.0%

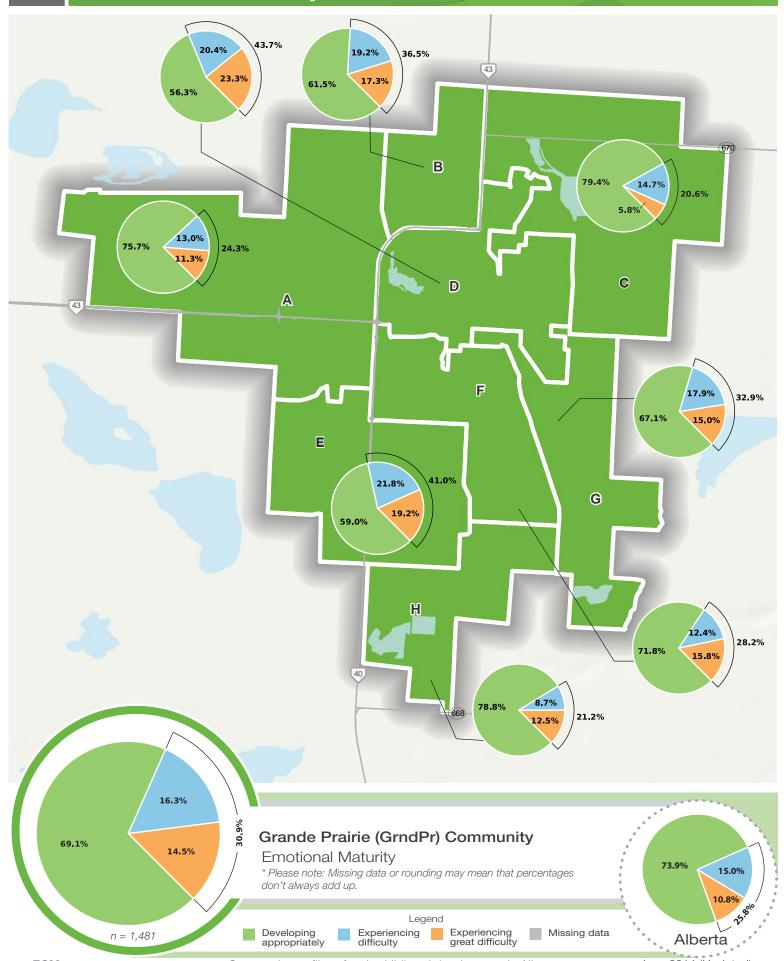
Based on Statistics Canada 2006 census data, which provides the most recent reliable provincewide data.

Grande PrairieEDI - Physical Health and Well-being




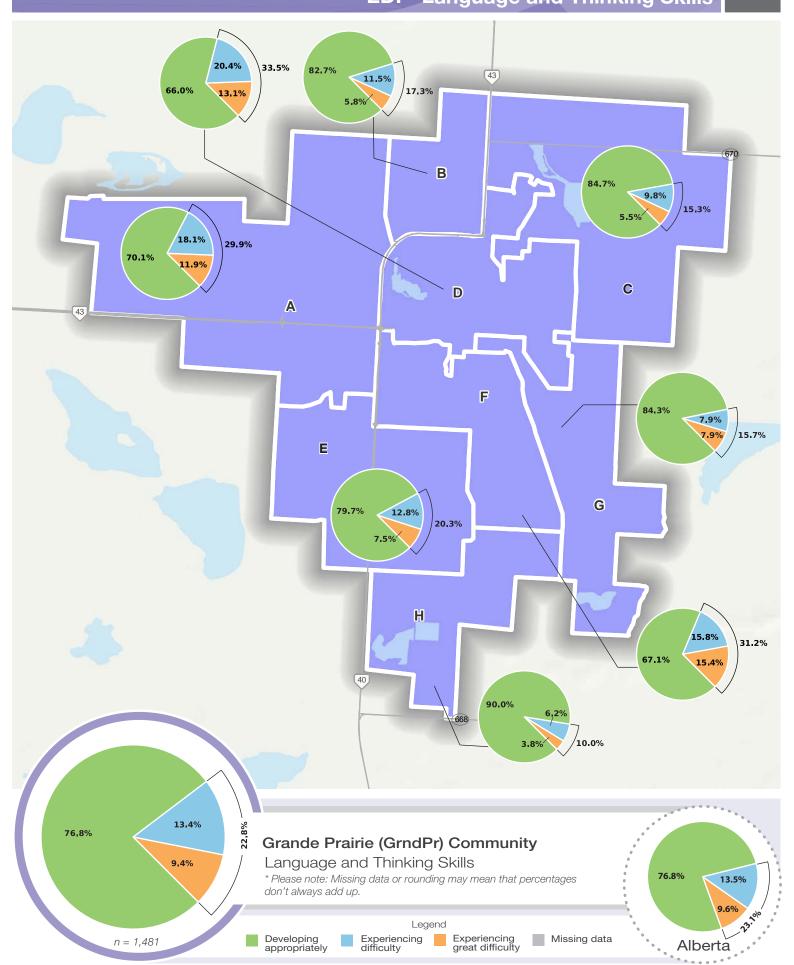


Grande Prairie EDI - Emotional Maturity



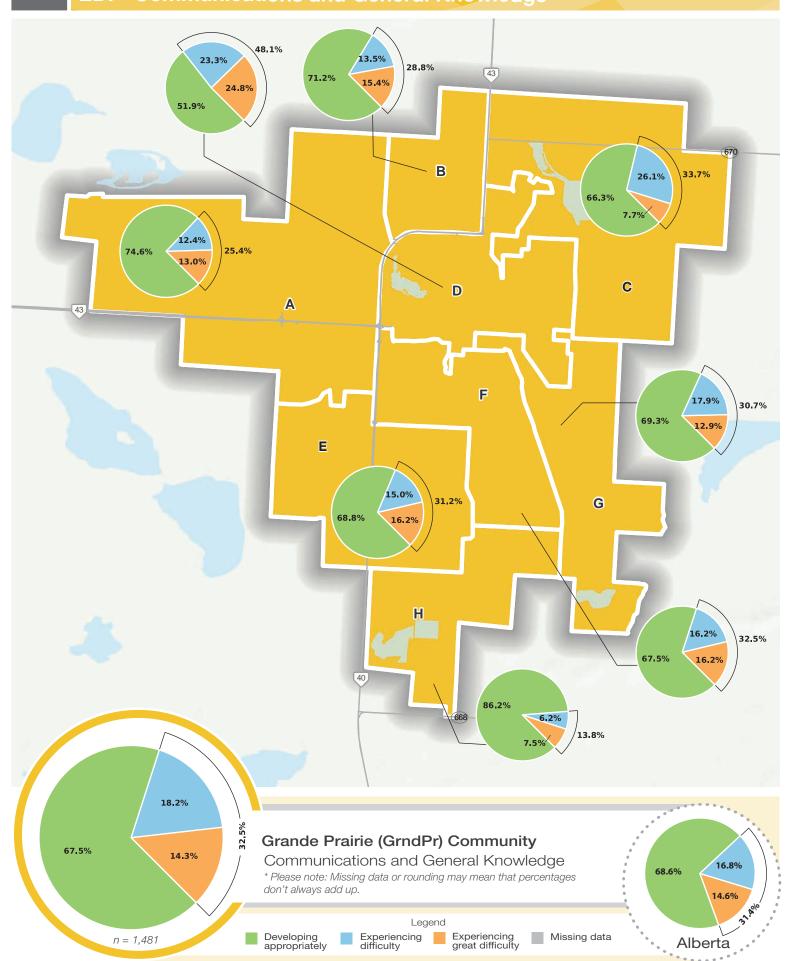
Grande Prairie EDI - Language and Thinking Skills





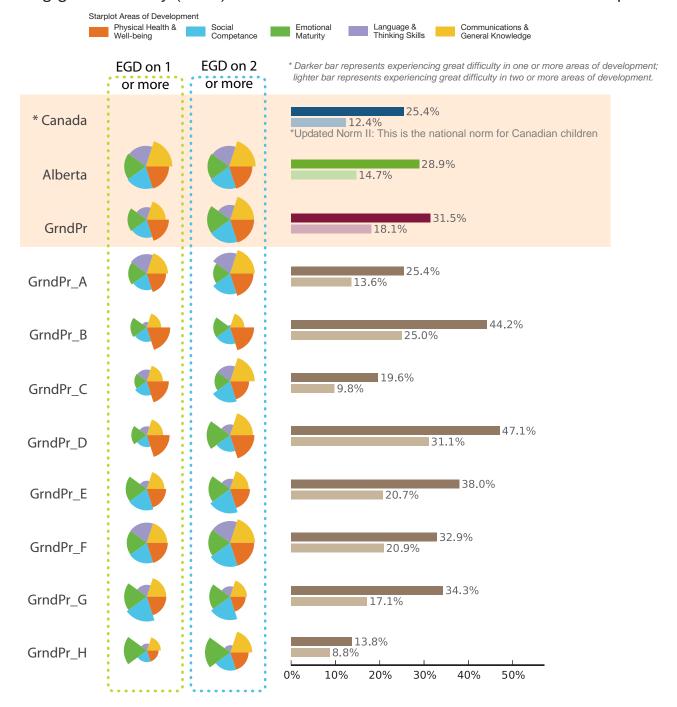
Grande Prairie

EDI - Communications and General Knowledge



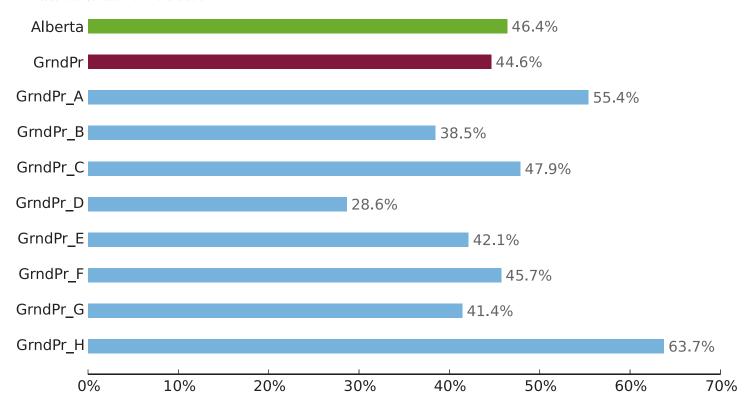
Grande PrairieEDI - Experiencing Great Difficulty

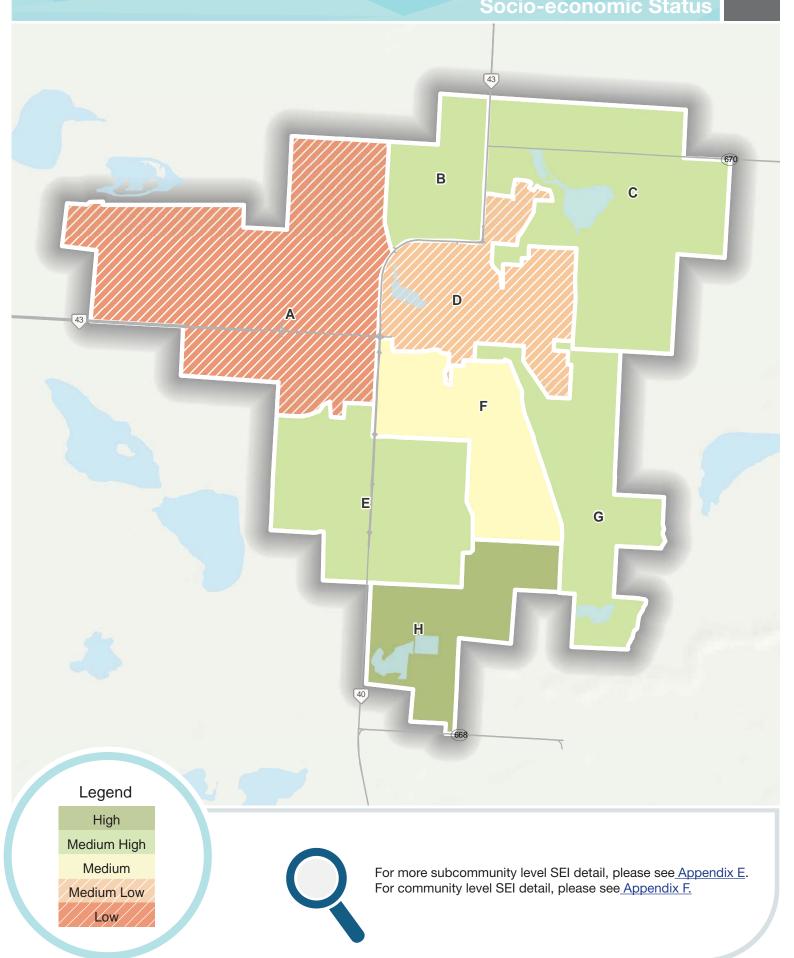
Experiencing great difficulty (EGD) in one or more and two or more areas of development



Developing appropriately in all areas of development

* Please note: Canadian norm not available.





Grande Prairie Community Resources

Community resources summary

This is a list of the community resources accessed by the community both within and outside it's boundary as identified by coalitions using an ECMap template. Further research is being done on these resources.

of resources

254

Total

resources mapped	Resource type
113	Playground
21	Spiritual centre
17	Licensed day care centre
17	Child- or family-serving agency or organization
17	Schools
10	Recreation centre or community centre
9	Playschool/Preschool
8	Park or trail
7	Other ECD parks; recreation; or community centre asset
5	Community health centre or public health centre
3	Licensed family day homes
3	Other ECD asset
2	First Nations; Inuit and/or Métis organization
2	Live performance space
2	Art gallery or museum
2	Other ECD health asset
2	Parent Link Centre
2	Community hall or community league facility
1	Addiction services centre
1	Food support
1	Hospital
1	Housing support
1	Library
1	Low income/poverty family support
1	Mental health services centre
1	Other ECD religious or spiritual asset
1	Child and Family Services Authority (CFSA)
1	Other child- and family-serving asset
1	Cultural/ethnic group organization or facility
1	Delegated First Nation Agencies
OE A	

To see the community resource map for this community, please click here. This map can also be found on the report USB stick. Please refer to the README.pdf file on the report USB stick for more information.