

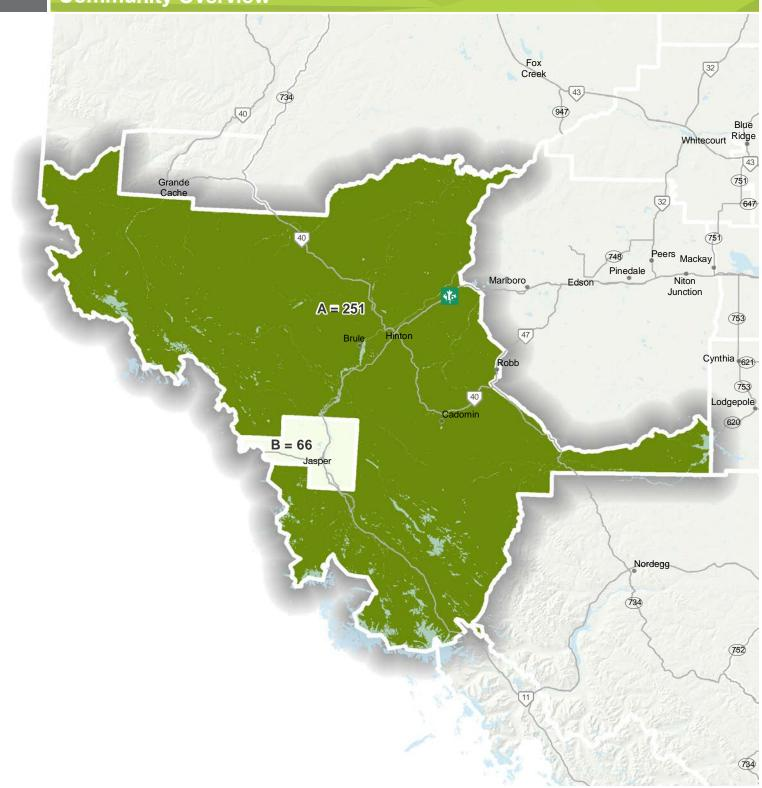
June 2014 (Updated)

Hinton - Jasper





Hinton - Jasper Community Overview



Where subcommunities exist, letters (A, B, C, etc.) identify subcommunities; numbers show the number of EDIs analyzed for each subcommunity.



Please note: Percentages tend to be more representative when they are based on larger numbers.



204 - 350

351 - 900

EDI Summary:

Number of EDIs available: 357

Number of EDIs used in analysis:317

% of special needs: 2.2%

Age at EDI completion and gender

	Age Groups —						
Gender	≤ 5yrs 2mos N (%)	5yrs 3mos - 5yrs 6mos N (%)	5yrs 7mos - 5yrs 10mos N (%)	> 5yrs 11mos N (%)	Total N (%)		
F	14 (4.4%)	59 (18.6%)	52 (16.4%)	30 (9.5%)	155 (48.9%)		
MS	17 (5.4%)	47 (14.8%)	52 (16.4%)	46 (14.5%)	162 (51.1%)		
FXM	31 (9.8%)	106 (33.4%)	104 (32.8%)	76 (24.0%)	317 (100%)		

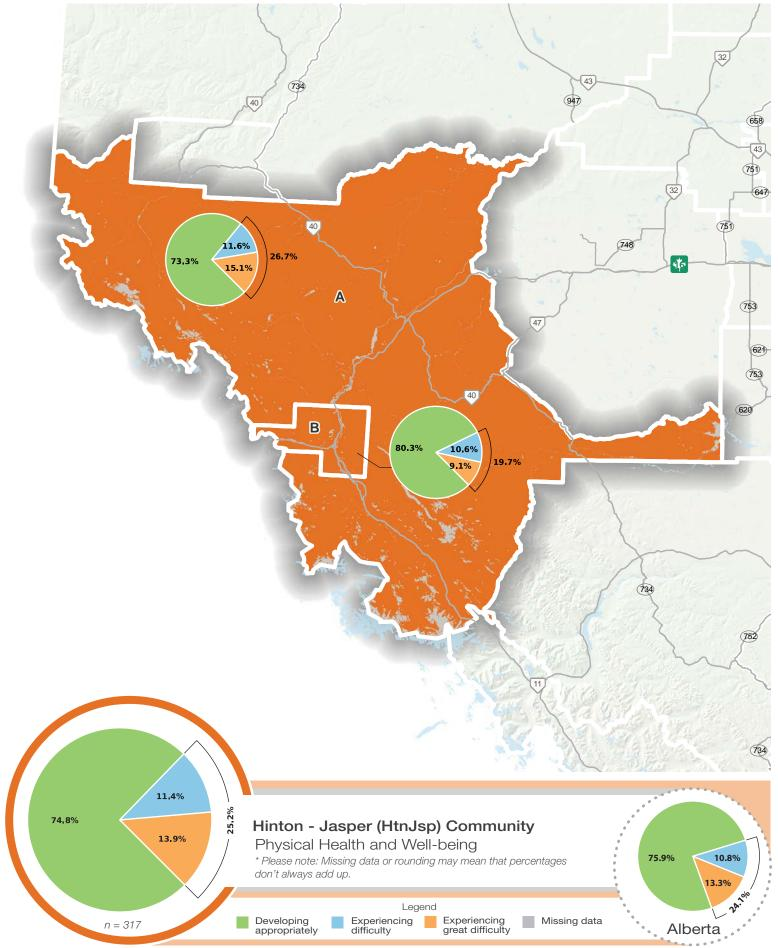
^{*} Please note: The total number of boys and girls in each category may not add up to an exact total because gender may not have been identifed in all questionnaires.

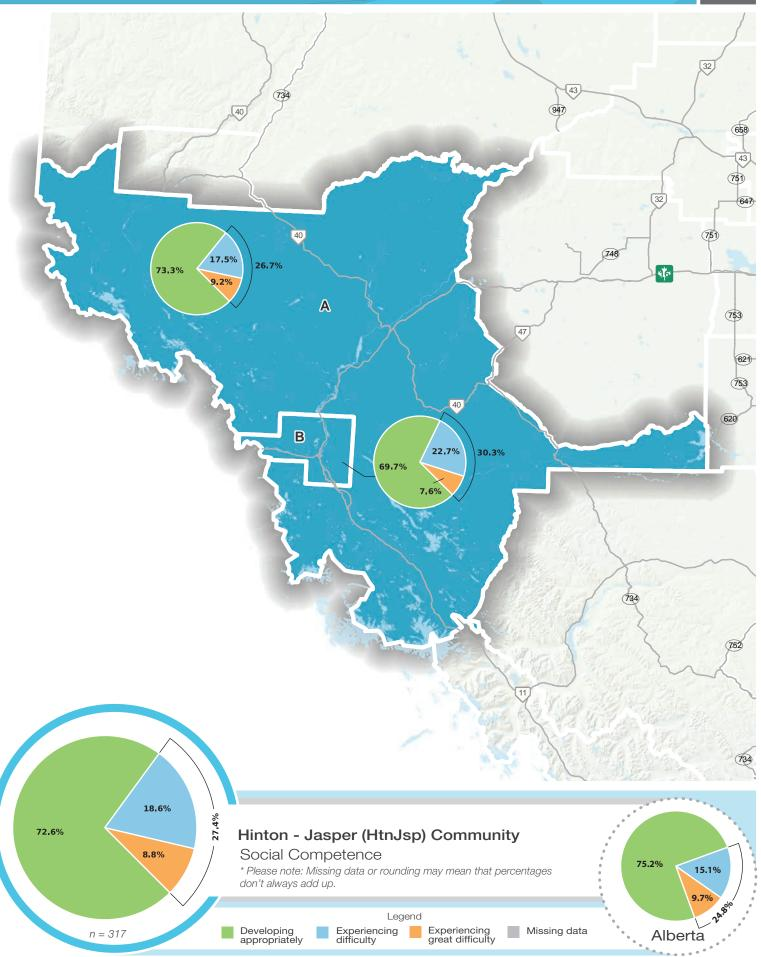
Hinton - Jasper (HtnJsp) Demographics

	HtnJsp	Alberta		HtnJsp	Alberta
Population	15,199	3,273,778	Unemployment rate	4.5%	4.4%
Children 0-4 years	875 (5.8%)	201,365 (6.2%)	Female labour force participation rate	68.5%	66.3%
Median income in 2005 of population 15 years and older	\$25,941.07	\$28,239.14	Percentage of residents with first language other than English/French	6.0%	16.8%
			Percentage of immigrants	7.2%	15.0%

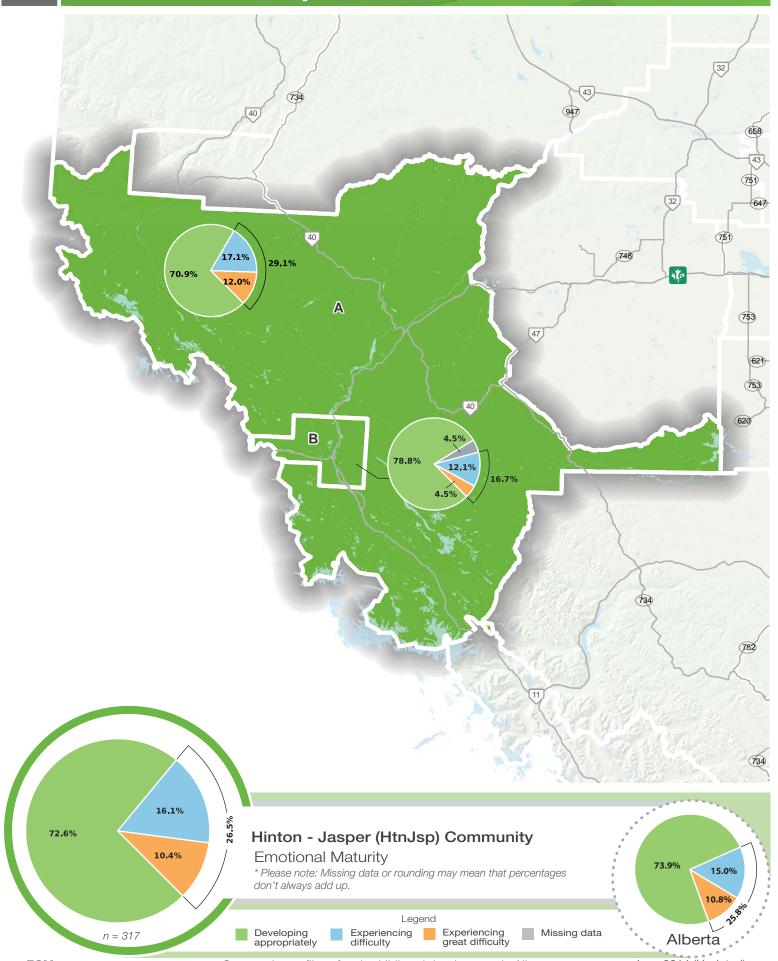
Based on Statistics Canada 2006 census data, which provides the most recent reliable provincewide data.

Hinton - JasperEDI - Physical Health and Well-being

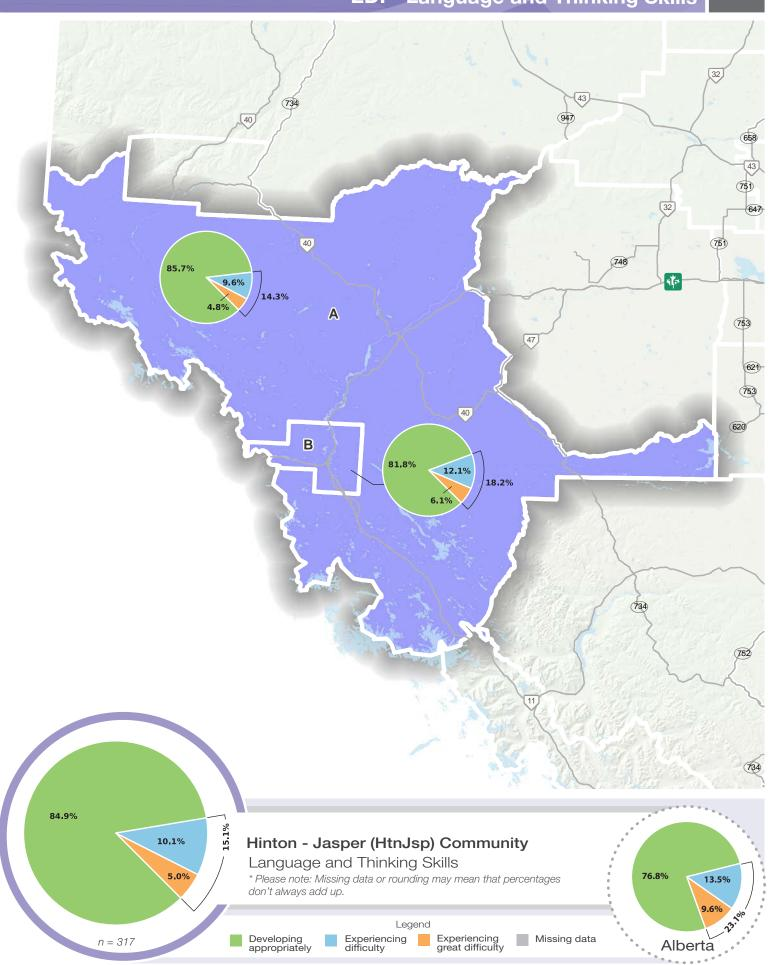




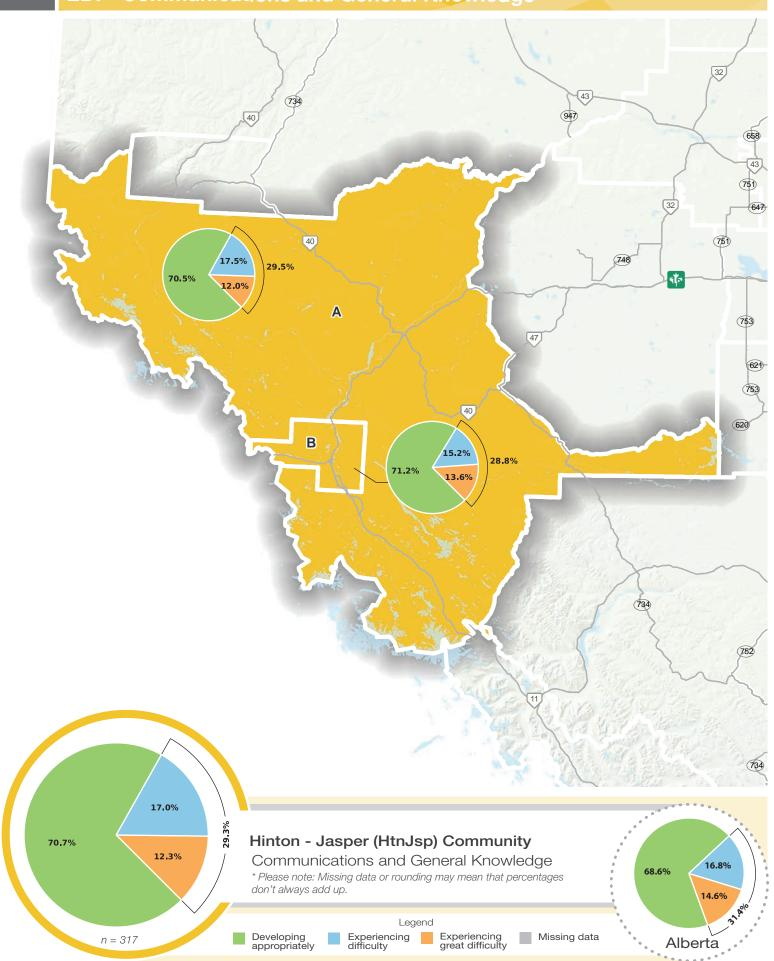
Hinton - Jasper EDI - Emotional Maturity



Hinton - Jasper EDI - Language and Thinking Skills

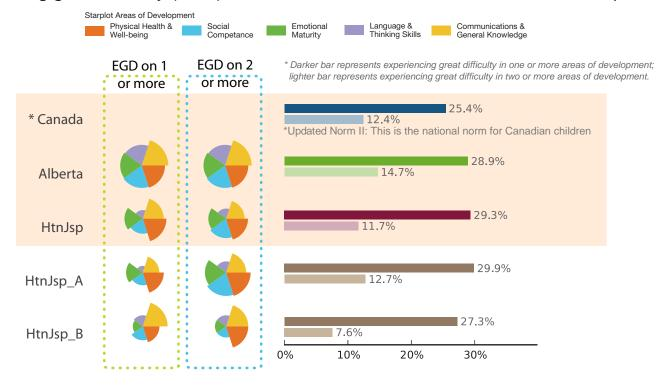


Hinton - JasperEDI - Communications and General Knowledge



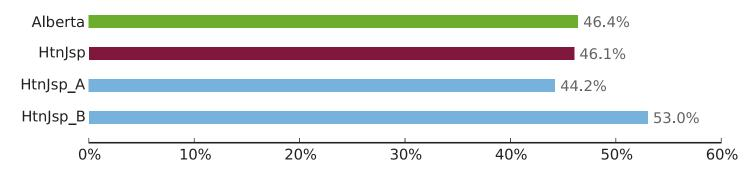
Hinton - Jasper EDI - Experiencing Great Difficulty

Experiencing great difficulty (EGD) in one or more and two or more areas of development

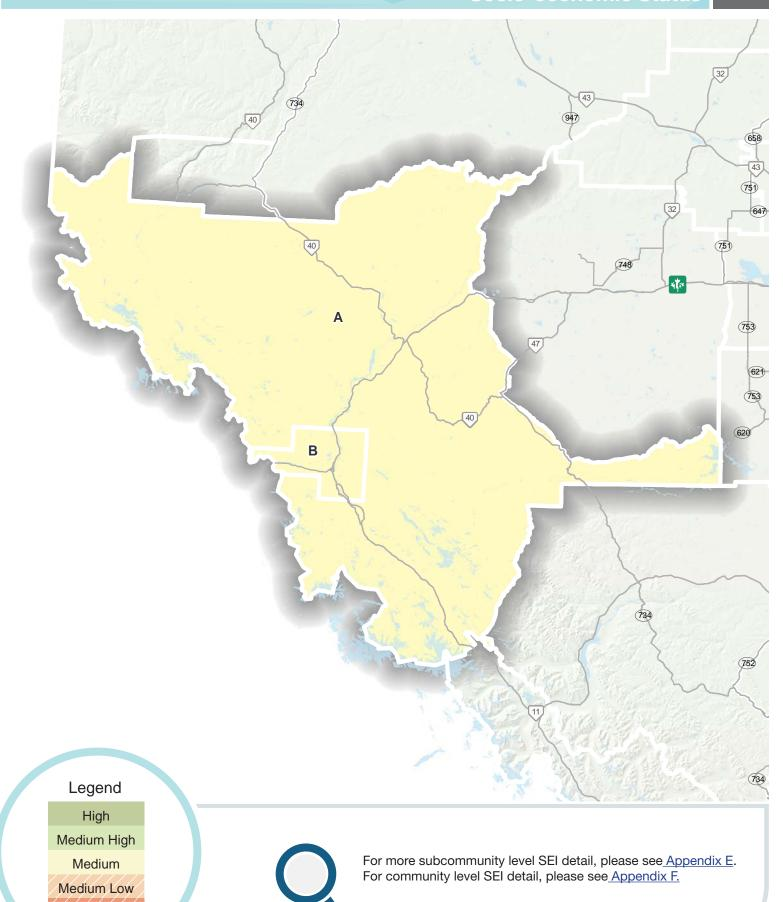


Developing appropriately in all areas of development

* Please note: Canadian norm not available.



Hinton - Jasper Socio-economic Status



Low

Community resources summary

This is a list of the community resources accessed by the community both within and outside it's boundary as identified by coalitions using an ECMap template. Further research is being done on these resources.

of resources

mapped Resource type

• •	
31	Playground
30	Other ECD parks; recreation; or community centre asset
28	Park or trail
5	Other ECD arts; music and culture asset
4	Other early learning and care asset
3	First Nations; Inuit and/or Métis organization
3	Food support
3	Library
3	Licensed day care centre
3	Playschool/Preschool
2	Organizations providing services primarily for women
2	Other ECD asset
2	Child and Family Services Authority (CFSA)
2	Parent Link Centre
2	Child- or family-serving agency or organization
2	Recreation centre or community centre
2	Schools
2	Community health centre or public health centre
1	Head Start/Pre-Kindergarten
1	Art gallery or museum
1	Other child- and family-serving asset
1	Physician office only
1	Community hall or community league facility
134	Total

To see the community resource map for this community, please click here. This map can also be found on the report USB stick. Please refer to the README.pdf file on the report USB stick for more information.