

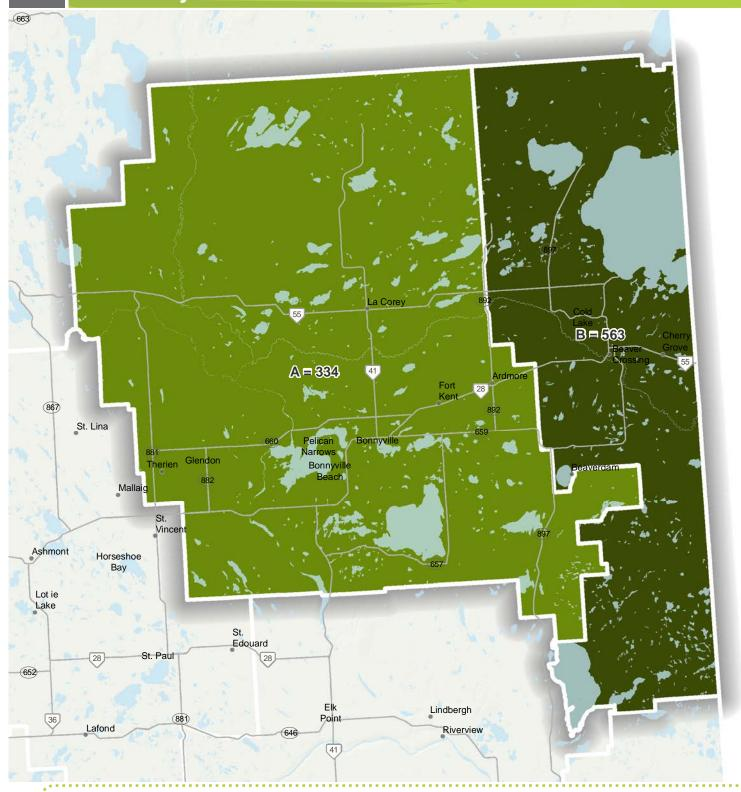
June 2014 (Updated)

### **Lakeland Region**





## Lakeland Region Community Overview



Where subcommunities exist, letters (A, B, C, etc.) identify subcommunities; numbers show the number of EDIs analyzed for each subcommunity.



Please note: Percentages tend to be more representative when they are based on larger numbers.









351 - 842

June 2014 (Updated)

### **EDI Summary:**

Number of EDIs available: 1,070 Number of EDIs used in analysis:897

% of special needs: 2.1%

### Age at EDI completion and gender

	Age Groups —							
Gender	≤ 5yrs 2mos N (%)	5yrs 3mos - 5yrs 6mos N (%)	5yrs 7mos - 5yrs 10mos N (%)	> 5yrs 11mos N (%)	Total N (%)			
F	79 (8.8%)	152 (16.9%)	145 (16.2%)	85 (9.5%)	461 (51.4%)			
MS	73 (8.1%)	143 (15.9%)	141 (15.7%)	79 (8.8%)	436 (48.6%)			
FM	152 (16.9%)	295 (32.9%)	286 (31.9%)	164 (18.3%)	897 (100%)			

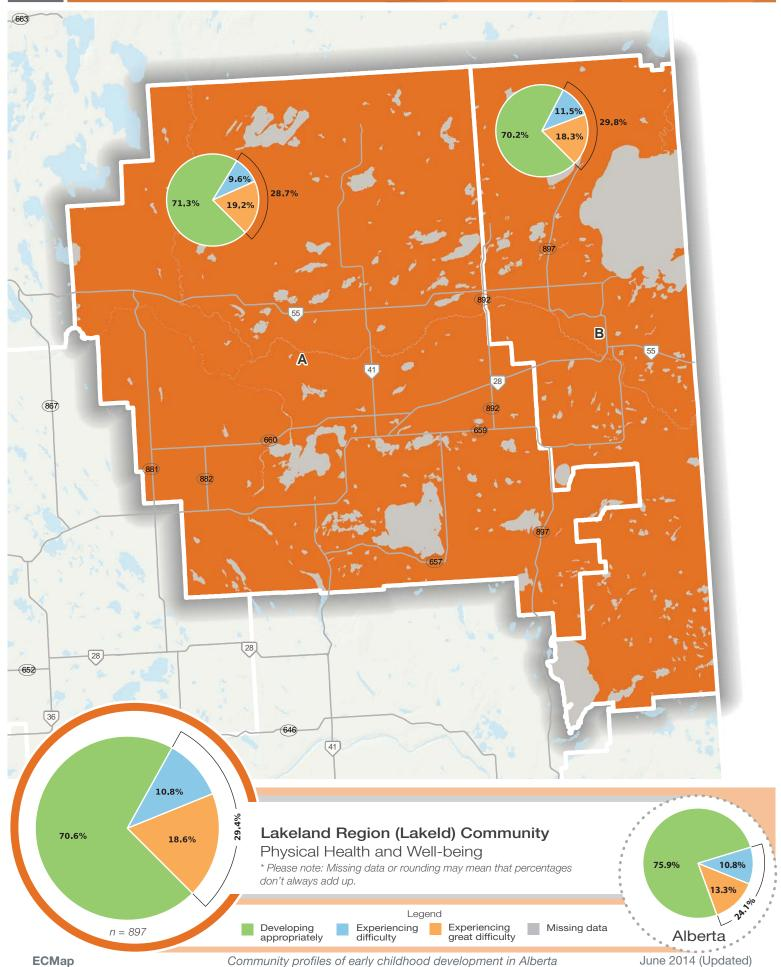
<sup>\*</sup> Please note: The total number of boys and girls in each category may not add up to an exact total because gender may not have been identifed in all questionnaires.

### **Lakeland Region (Lakeld) Demographics**

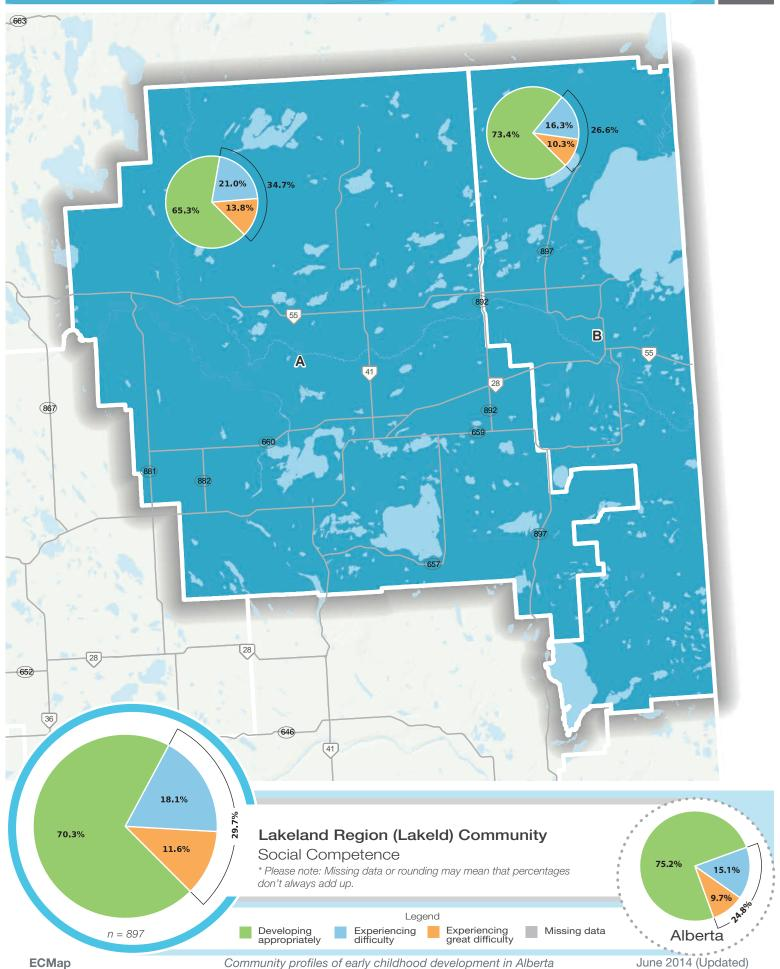
	Lakeld	Alberta		Lakeld	Alberta
Population	30,275	3,273,778	Unemployment rate	5.1%	4.4%
Children 0-4 years	2,285 (7.5%)	201,365 (6.2%)	Female labour force participation rate	64.3%	66.3%
Median income in 2005 of population 15 years and older	\$27,381.00	\$28,239.14	Percentage of residents with first language other than English/French	7.7%	16.8%
			Percentage of immigrants	3.7%	15.0%

Based on Statistics Canada 2006 census data, which provides the most recent reliable provincewide data.

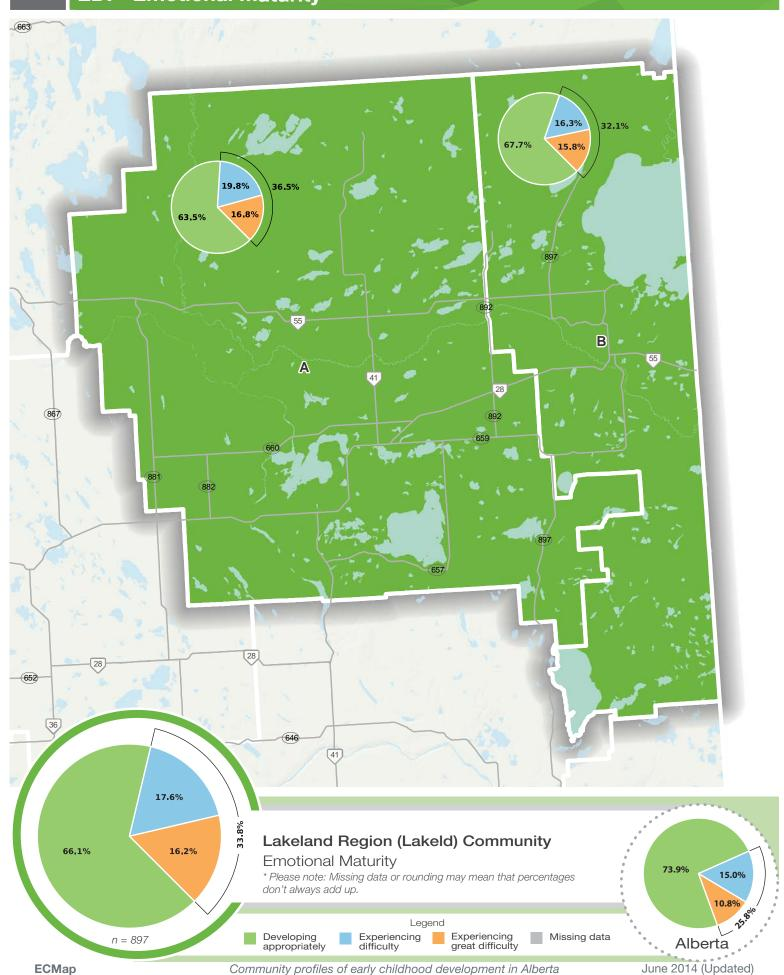
## **Lakeland Region EDI - Physical Health and Well-being**



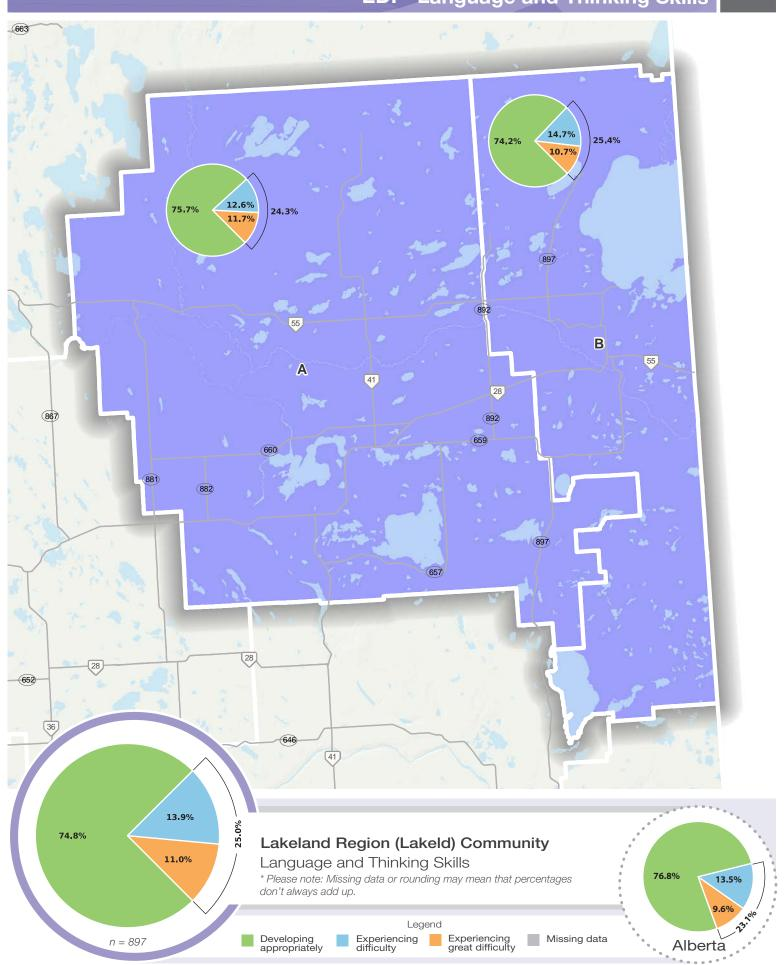




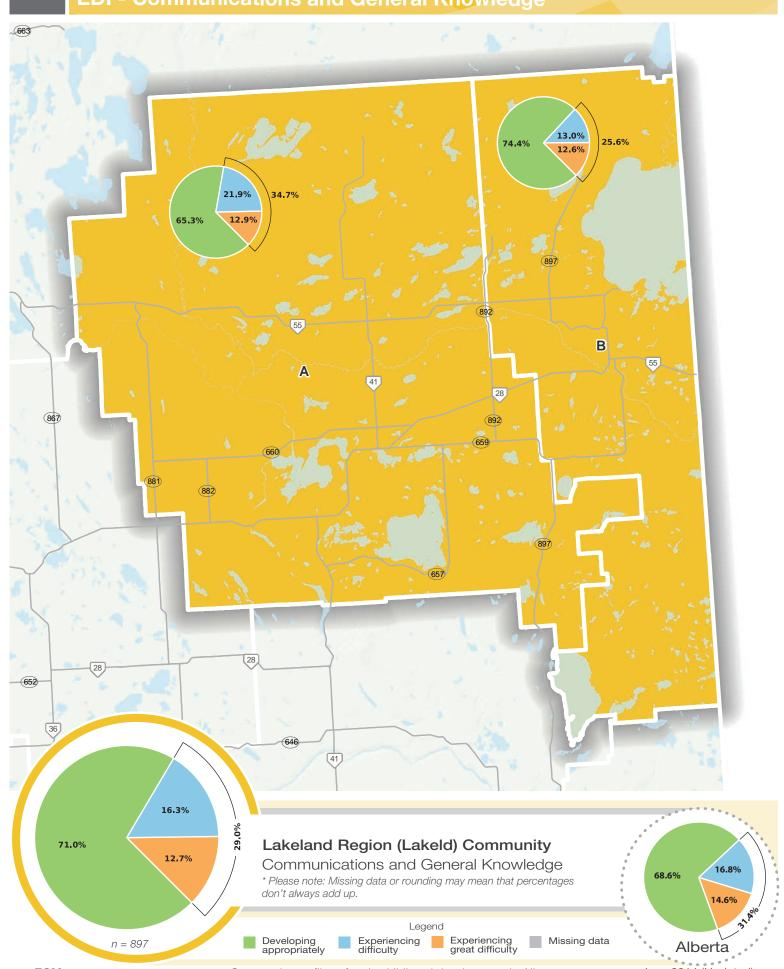
## **Lakeland Region EDI - Emotional Maturity**



## Lakeland Region EDI - Language and Thinking Skills

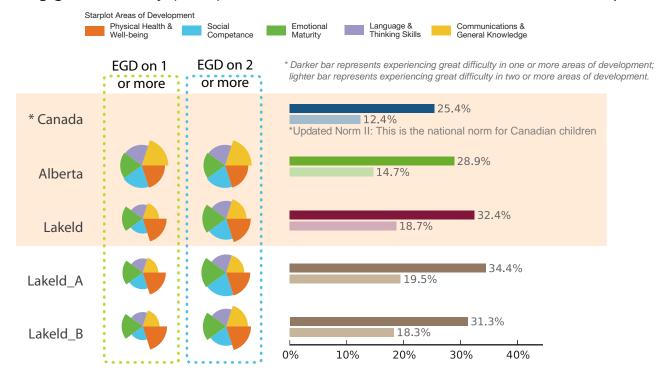


## **Lakeland Region EDI - Communications and General Knowledge**



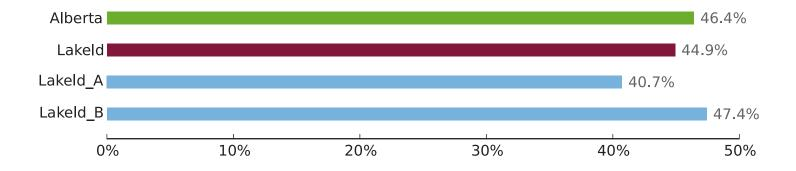
# Lakeland Region EDI - Experiencing Great Difficulty

### Experiencing great difficulty (EGD) in one or more and two or more areas of development

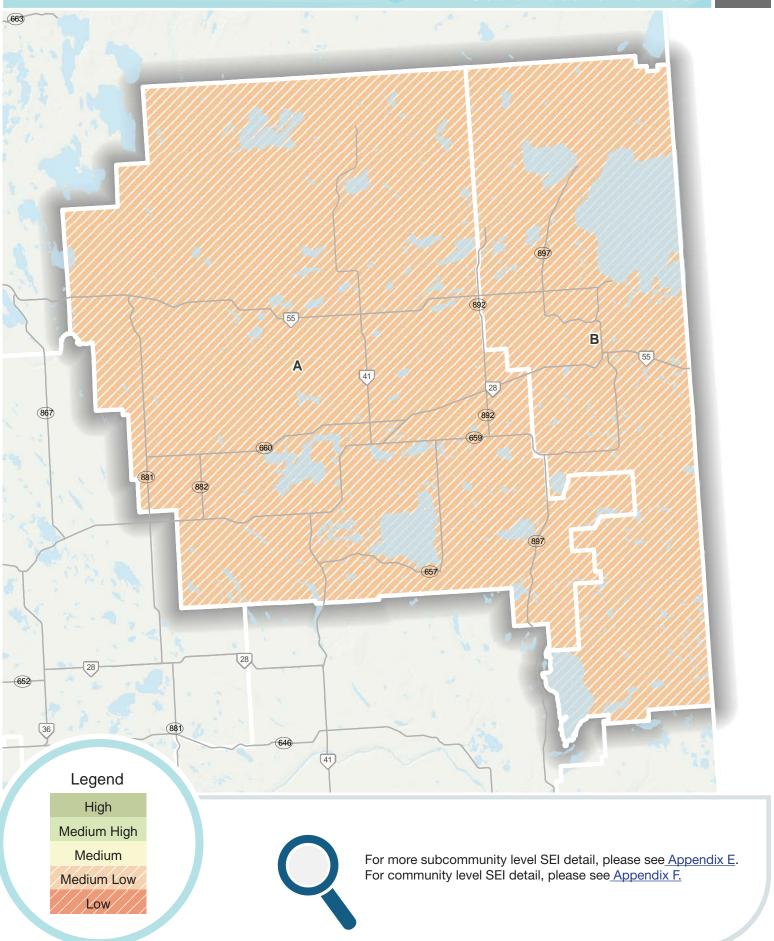


### Developing appropriately in all areas of development

\* Please Note: Canadian norm not available.



## Lakeland Region Socio - economic Index



### Community resources summary

This is a list of the community resources accessed by the community both within and outside it's boundary as identified by coalitions using an ECMap template. Further research is being done on these resources.

### # of resources

mapped	Resource type
3	Schools
1	Food support
1	Hospital

1	Food support	
1	Hospital	
1	Library	
1	Licensed day care centre	
1	Mental health services centre	
1	Child and Family Services Authority (CFSA)	
1	Other early learning and care asset	
1	Parent Link Centre	
1	Physician office only	
1	Playground	
1	Child- or family-serving agency or organization	
1	Community health centre or public health centre	
15	Total	

To see the community resource map for this community, please click <a href="here">here</a>. This map can also be found on the report USB stick. Please refer to the README.pdf file on the report USB stick for more information.