

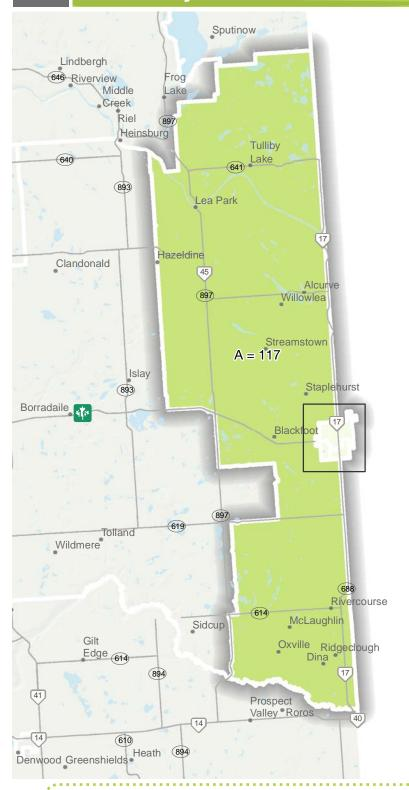
June 2014 (Updated)

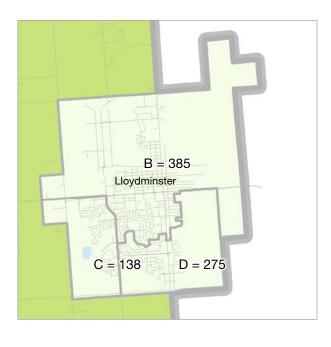
Lloydminster and Area





Lloydminster and Area Community Overview





Where subcommunities exist, letters (A, B, C, etc.) identify subcommunities; numbers show the number of EDIs analyzed for each subcommunity.



Please note: Percentages tend to be more representative when they are based on larger numbers.

Legend # of analyzed EDI 0 - 66 67 - 121

122 - 203

204 - 350

351 - 900

Lloydminster and Area

Additional Community Information

EDI Summary:

EDI collected in Alberta

Number of EDIs available: 148 Number of EDIs used in analysis:117 % of special needs: 6.76%

EDI collected in Saskatchewan

Number of EDIs available: 869 Number of EDIs used in analysis: 798 % of special needs:

Community EDI results are available for Lloydminster and Area, but not combined into one statistic. The community falls within two provincial jurisdictions: Alberta and Saskatchewan. EDI data for subcommunity A was collected by the Government of Alberta. Data for subcommunities B, C and D was collected by the Government of Saskatchewan. Different methods were used by the two provinces, so the data is reported separately.

Age at EDI completion and gender

	Age Groups —						
Gender	≤ 5yrs 2mos N (%)	5yrs 3mos - 5yrs 6mos N (%)	5yrs 7mos - 5yrs 10mos N (%)	> 5yrs 11mos N (%)	Total N (%)		
F	14 (1.5%)	140 (14.9%)	164 (17.5%)	142 (15.2%)	460 (49.1%)		
MS	8 (0.9%)	126 (13.5%)	172 (18.4%)	170 (18.2%)	476 (50.9%)		
FMM	122 (2.4%)	265 (28.3%)	336 (35.9%)	312 (33.4%)	936 (100.0%)		

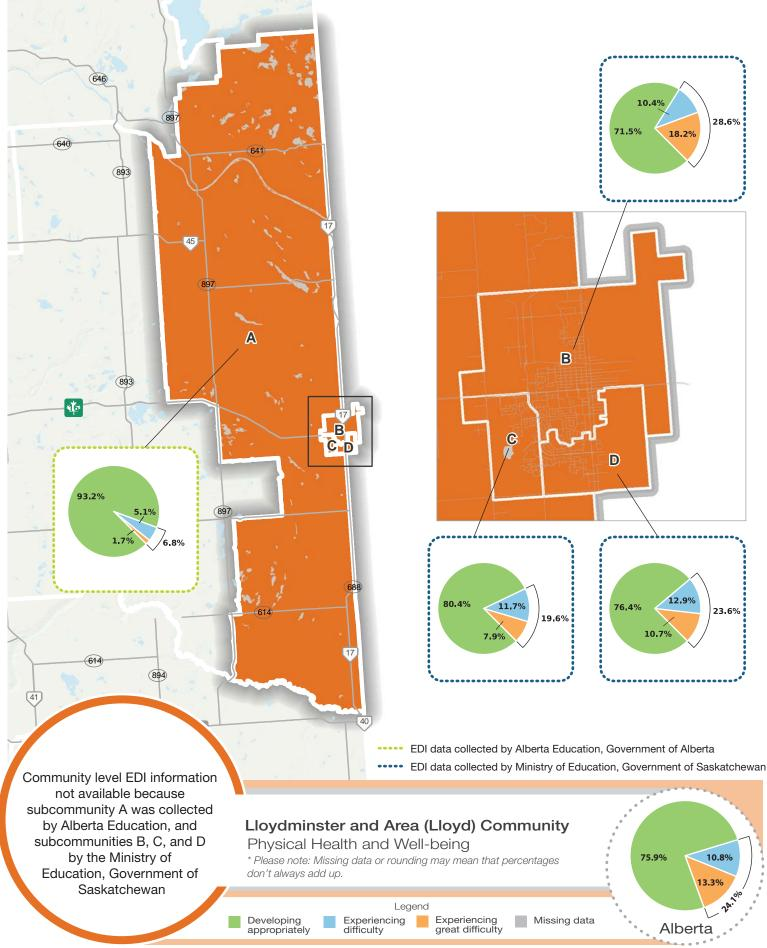
^{*} Please note: The total number of boys and girls in each category may not add up to an exact total because gender may not have been identifed in all questionnaires.

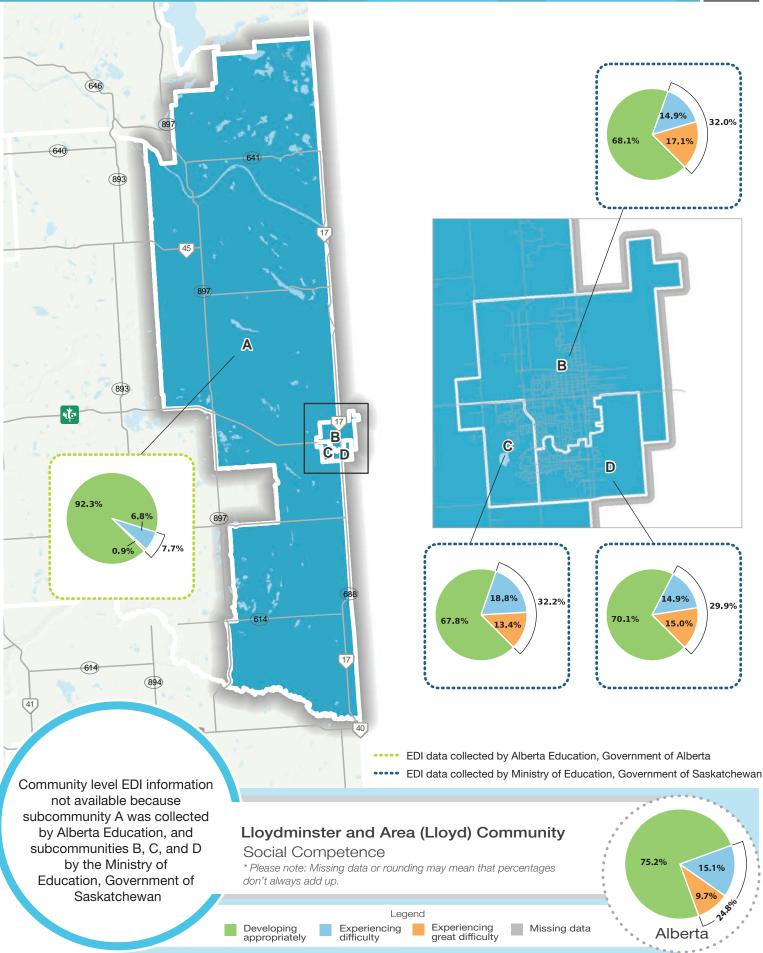
Lloydminster and Area (Lloyd) Demographics

	Lloyd	Alberta		Lloyd	Alberta
Population	21,232	3,273,778	Unemployment rate	3.1%	4.4%
Children 0-4 years	1,575 (7.4%)	201,365 (6.2%)	Female labour force participation rate	65.9%	66.3%
Median income in 2005 of population 15 years and older	\$29,868.97	\$28,239.14	Percentage of residents with first language other than English/French	4.6%	16.8%
			Percentage of immigrants	3.3%	15.0%

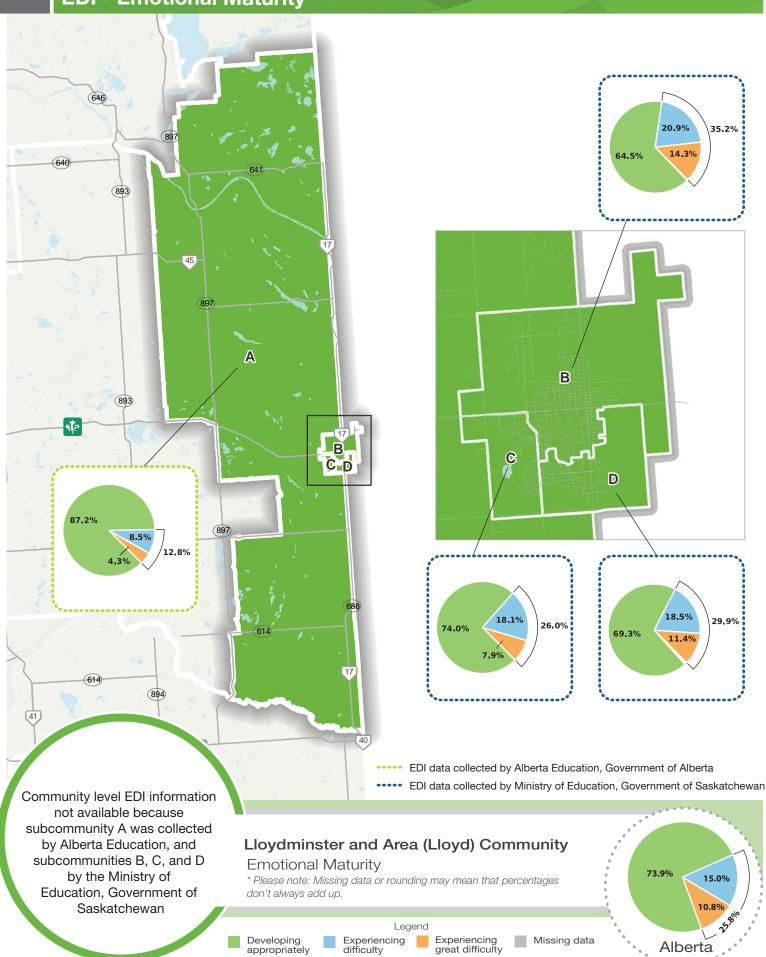
Based on Statistics Canada 2006 census data, which provides the most recent reliable provincewide data.

Lloydminster and Area EDI - Physical Health and Well-being

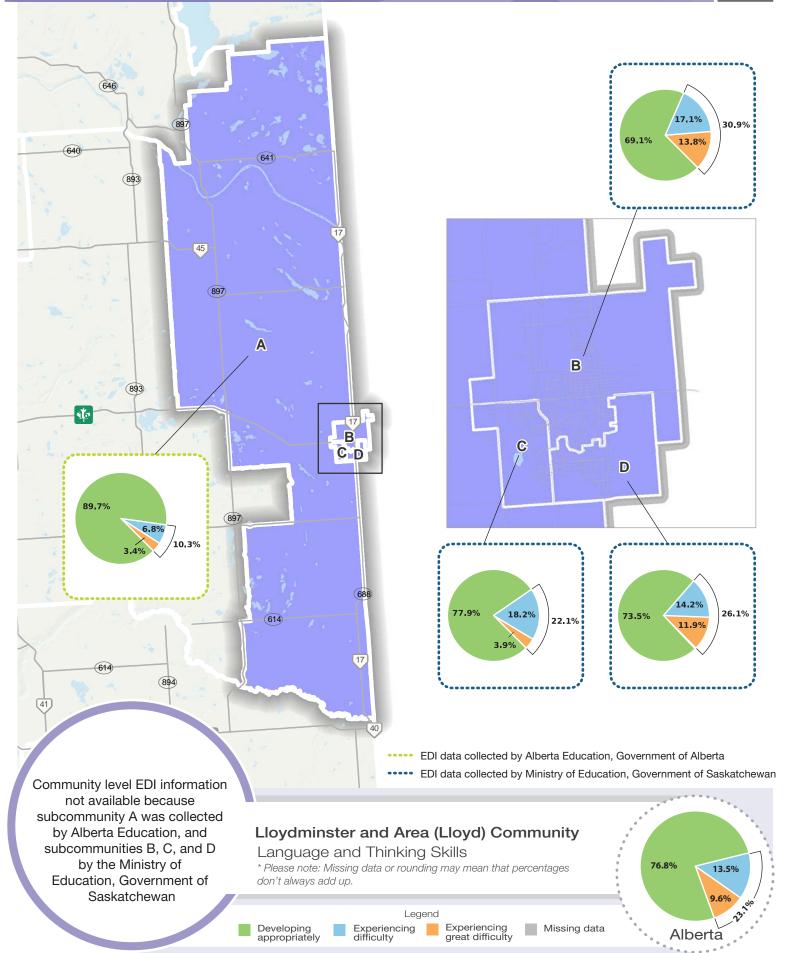




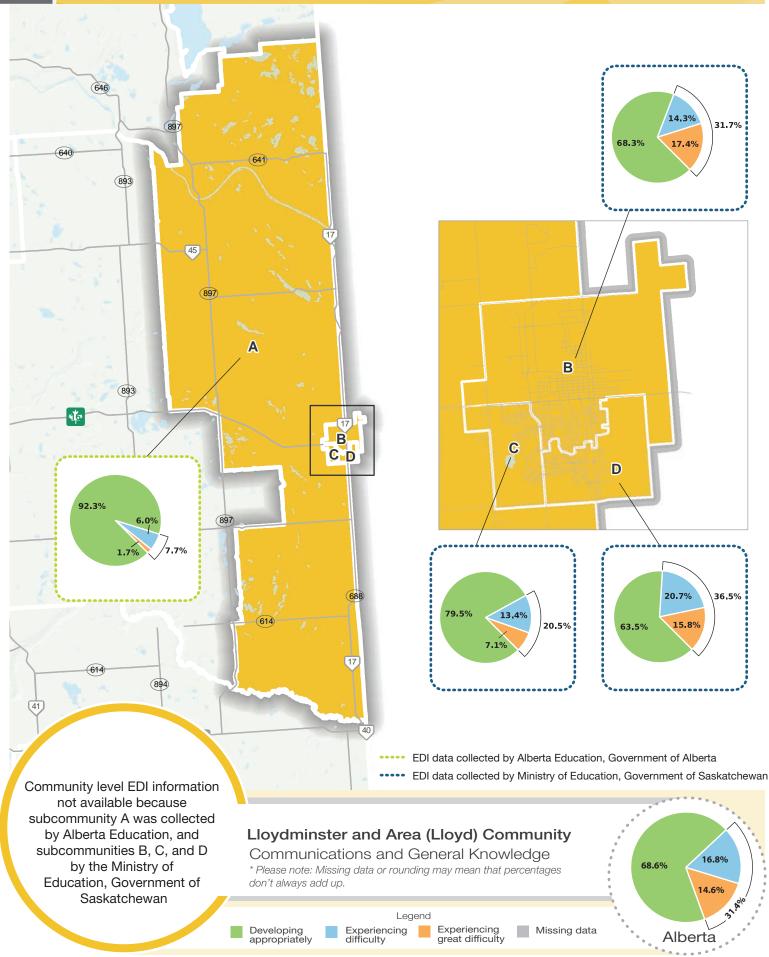
Lloydminster and Area EDI - Emotional Maturity



Lloydminster and Area EDI - Language and Thinking Skills

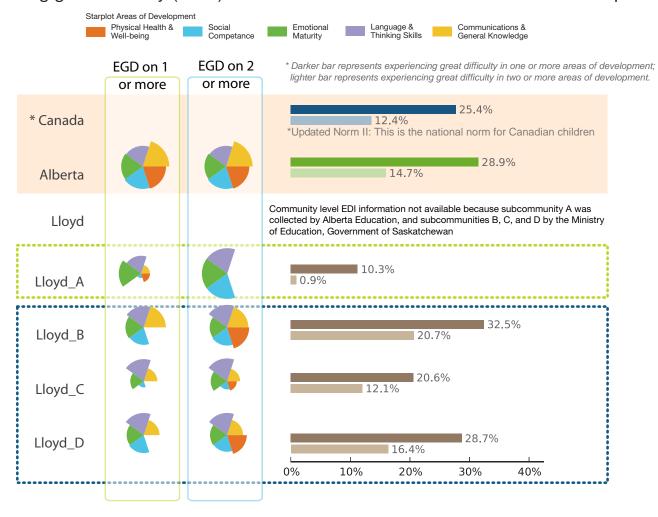


Lloydminster and AreaEDI - Communications and General Knowledge



Lloydminster and Area EDI - Experiencing Great Difficulty

Experiencing great difficulty (EGD) in one or more and two or more areas of development

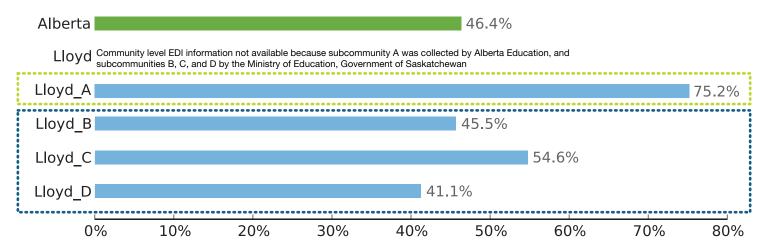


EDI data collected by Alberta Education, Government of Alberta

••••• EDI data collected by Ministry of Education, Government of Saskatchewan

Developing appropriately in all areas of development

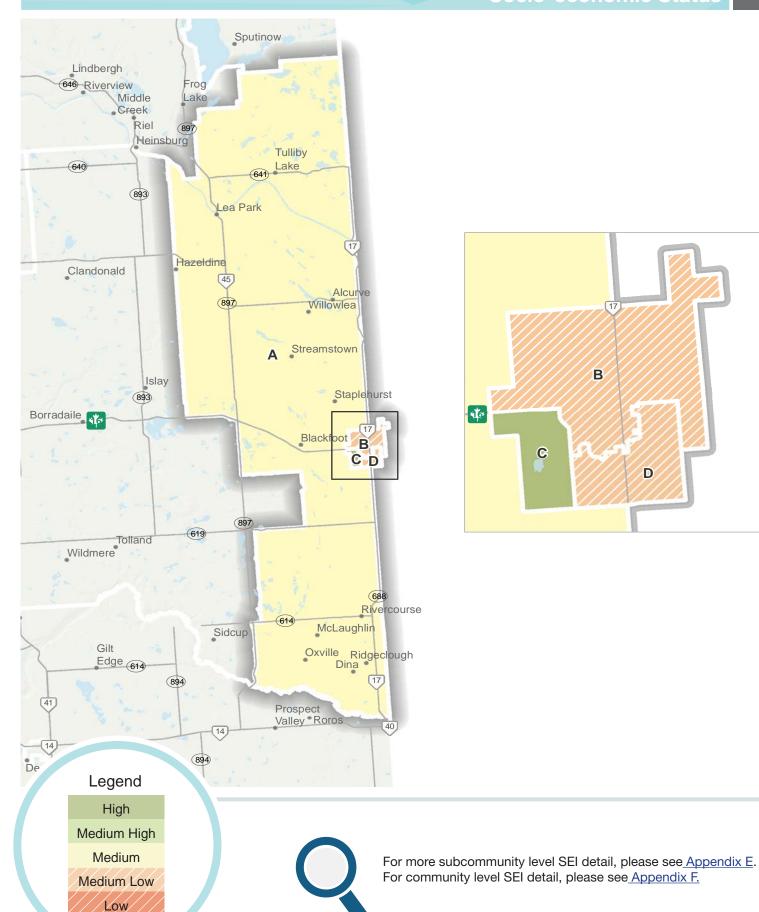
* Please note: Canadian norm not available.



EDI data collected by Alberta Education, Government of Alberta

••••• EDI data collected by Ministry of Education, Government of Saskatchewan

Lloydminster and Area Socio-economic Status



C-58.11

Lloydminster and Area

Community Resources

Community resources summary

This is a list of the community resources accessed by the community both within and outside it's boundary as identified by coalitions using an ECMap template. Further research is being done on these resources.

of

resources

mapped	Resource type
33	Playground
15	Other ECD parks; recreation; or community centre asset
9	Head Start/Pre-Kindergarten
8	Recreation centre or community centre
5	Park or trail
5	Physician office only
5	Playschool/Preschool
5	Portable Parent Link Centre
4	Other ECD religious or spiritual asset
4	Disability organizations
3	Library
3	Child- or family-serving agency or organization
3	Community health centre or public health centre
2	Mental health services centre
2	Other ECD arts; music and culture asset
2	Other ECD asset
2	Child and Family Services Authority (CFSA)
2	Other early learning and care asset
1	First Nations; Inuit and/or Métis organization
1	Food support
1	Hospital
1	Housing support
1	Licensed day care centre
1	Licensed family day homes
1	Art gallery or museum
1	Nursery schools
1	Other medical practitioner office
1	Parent Link Centre
1	Portable ECD early learning and care
123	Total

To see the community resource map for this community, please click here. This map can also be found on the report USB stick. Please refer to the README.pdf file on the report USB stick for more information.