

June 2014 (Updated)

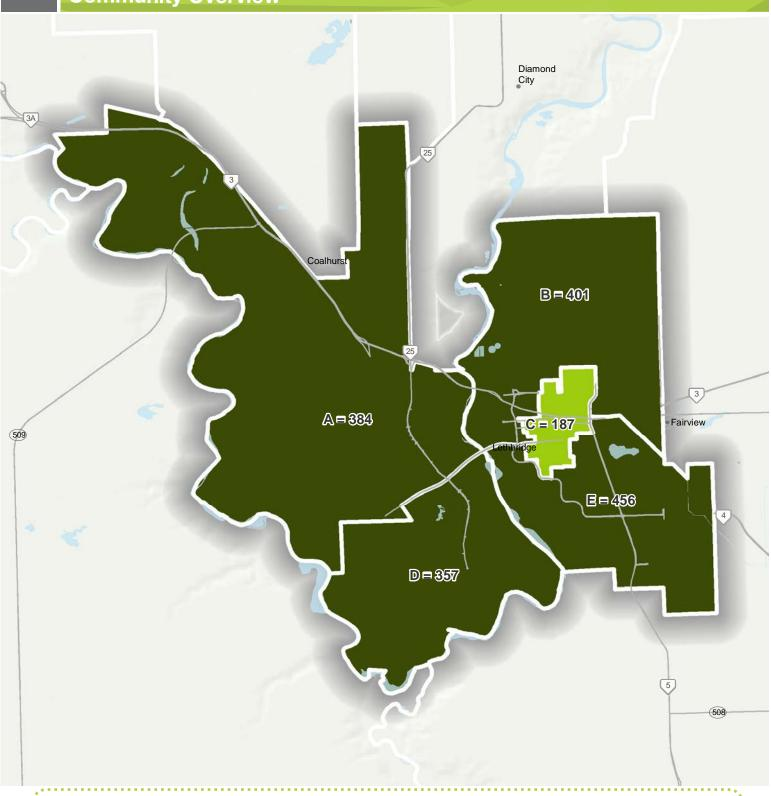
Lethbridge





ECMap Early Child Development Mapping Project Alberta

C-56.1 Lethbridge Community Overview



Where subcommunities exist, letters (A, B, C, etc.) identify subcommunities; numbers show the number of EDIs analyzed for each subcommunity.

Legend # of analyzed EDI 0 - 66 67 - 121 122 - 203 204 - 350 351 - 900



Please note: Percentages tend to be more representative when they are based on larger numbers.

ECMap

C-56.2

EDI Summary:

Number of EDIs available: 1,969 Number of EDIs used in analysis: 1,785 % of special needs: 2.2%

Age at EDI completion and gender

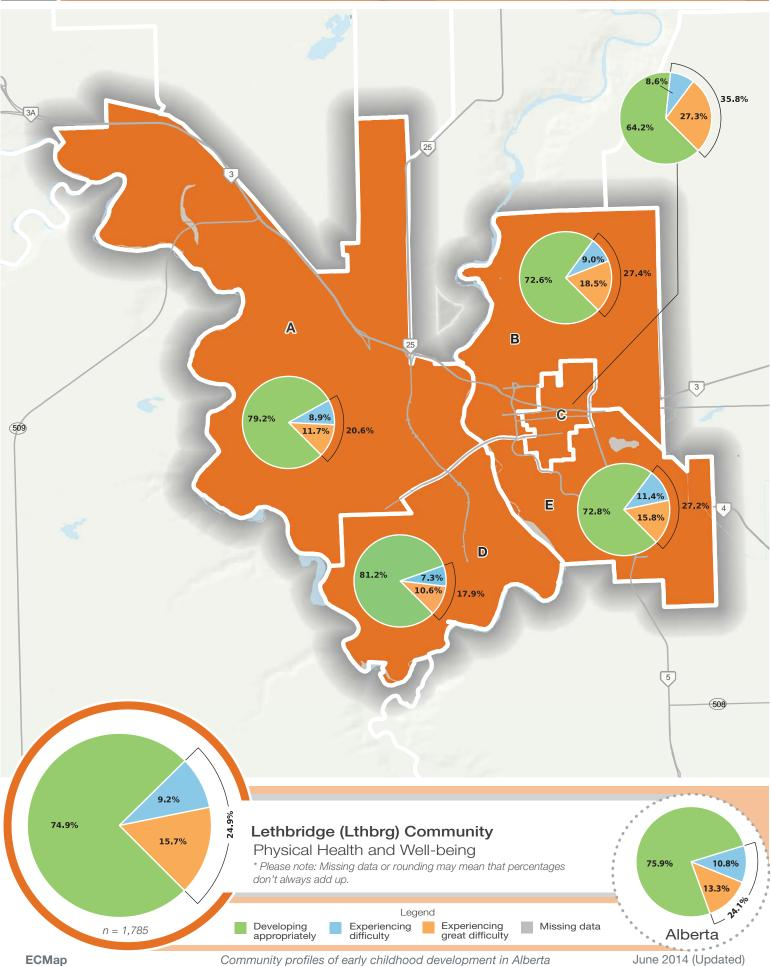
	Age Groups					
Gender	≤ 5yrs 2mos N (%)	5yrs 3mos - 5yrs 6mos N (%)	5yrs 7mos - 5yrs 10mos N (%)	> 5yrs 11mos N (%)	Total N (%)	
F	53 (3.0%)	246 (13.8%)	281 (15.7%)	259 (14.5%)	839 (47.0%)	
MS	45 (2.5%)	277 (15.5%)	337 (18.9%)	287 (16.1%)	946 (53.0%)	
FYMS	98 (5.5%)	523 (29.3%)	618 (34.6%)	546 (30.6%)	1,785 (100%)	
	98 (5.5%)	· · · ·	618 (34.6%)	546 (30.6%)		

* Please note: The total number of boys and girls in each category may not add up to an exact total because gender may not have been identifed in all questionnaires.

Lethbridge (Lthbrg) Demographics

	Lthbrg	Alberta		Lthbrg	Alberta
Population	75,252	3,273,778	Unemployment rate	4.4%	4.4%
Children 0-4 years	4,225 (5.6%)	201,365 (6.2%)	Female labour force participation rate	62.2%	66.3%
Median income in 2005 of population 15 years and older	\$24,302.56	\$28,239.14	Percentage of residents with first language other than English/French	11.5%	16.8%
			Percentage of immigrants	11.8%	15.0%
, , , ,	Ba	sed on Statistics Canada 2	2006 census data, which provides the most recent i	reliable provinc	cewide data.

Lethbridge EDI - Physical Health and Well-being

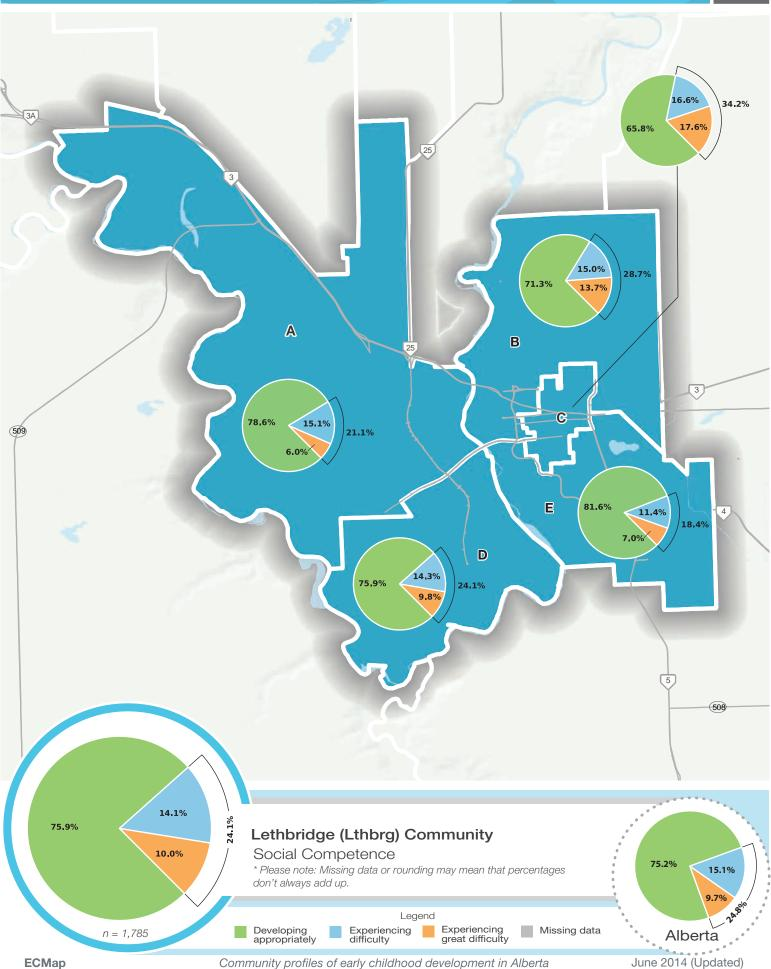


ЕСМар

C-56.3

Community profiles of early childhood development in Alberta

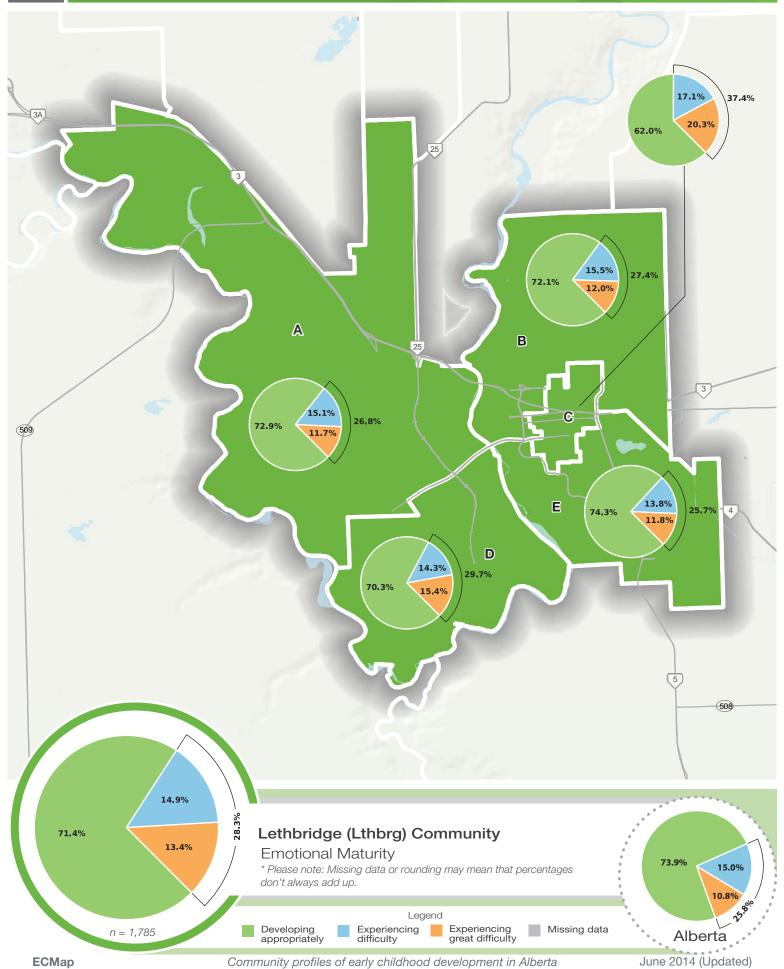
Lethbridge EDI - Social Competence C-56.4



ECMap

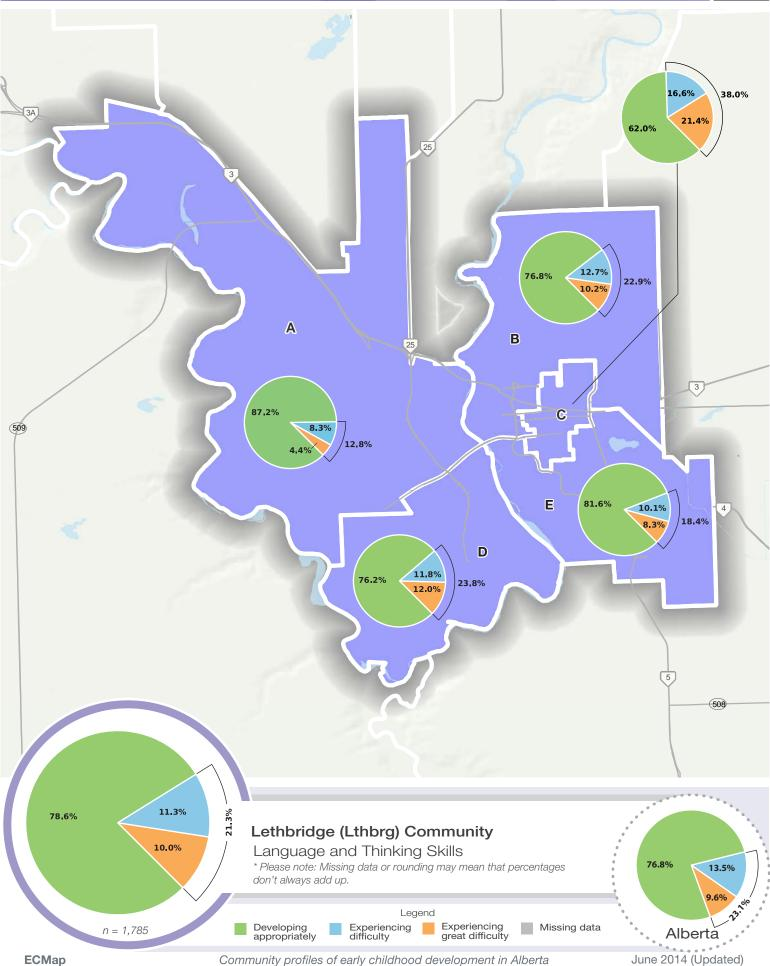
Community profiles of early childhood development in Alberta

C-56.5 Lethbridge EDI - Emotional Maturity



Lethbridge EDI - Language and Thinking Skills

C-56.6

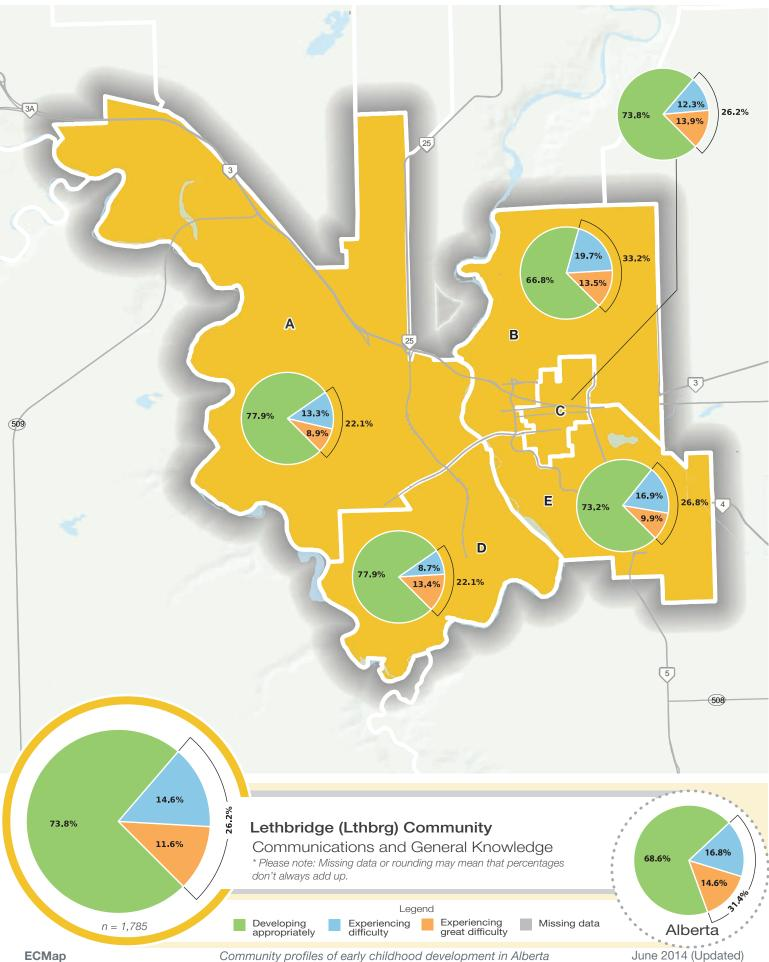


ЕСМар

Community profiles of early childhood development in Alberta

C-56.7

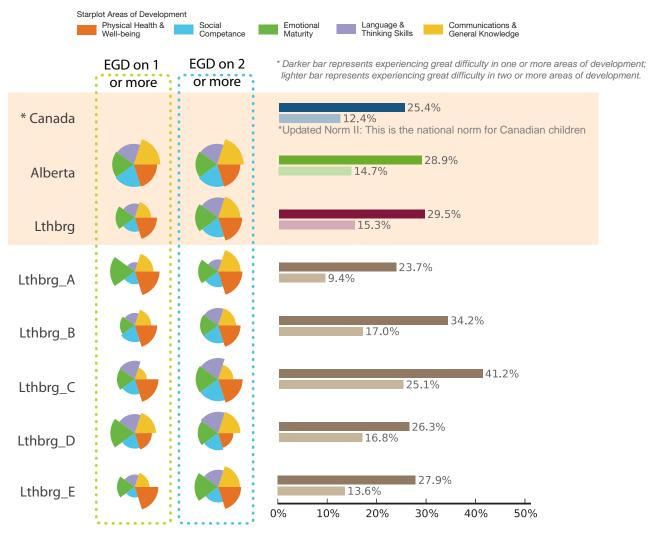
Lethbridge EDI - Communications and General Knowledge



ЕСМар

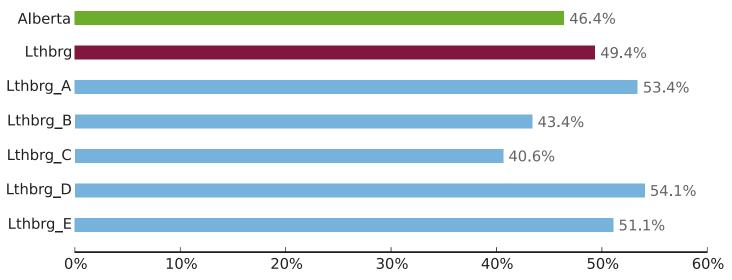
C-56.8

Experiencing great difficulty (EGD) in one or more and two or more areas of development

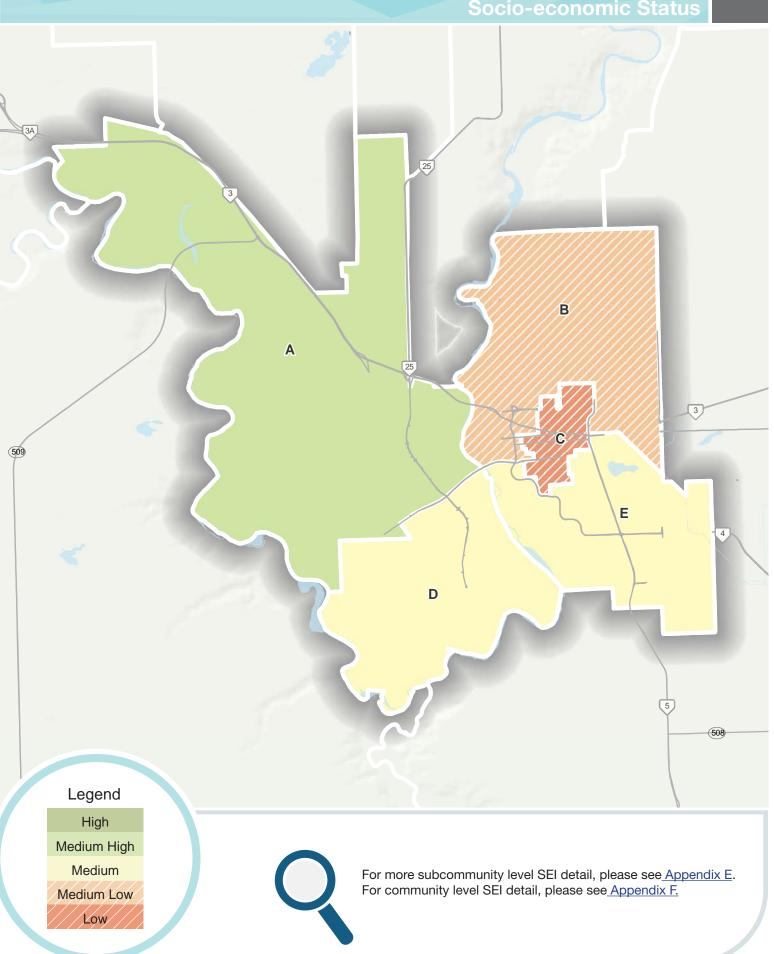


Developing appropriately in all areas of development

* Please note: Canadian norm not available.



Lethbridge C-56.10



ЕСМар

Community profiles of early childhood development in Alberta

June 2014 (Updated)

Community resources summary

This is a list of the community resources accessed by the community both within and outside it's boundary as identified by coalitions using an ECMap template. Further research is being done on these resources.

# of						
resources mapped	Resource type					
94	Playground					
63	Child- or family-serving agency or organization					
51	Other ECD parks; recreation; or community centre asset					
31	Schools					
30	Other ECD asset					
19	Food support					
19	Licensed day care centre					
17	Playschool/Preschool					
16	Other early learning and care asset					
14	Other ECD health asset					
12	Child and Family Services Authority (CFSA)					
11	Housing support					
11	Community hall or community league facility					
11	Disability organizations					
7	Cultural/ethnic group organization or facility					
3	Addiction services centre					
3	Library					
2	First Nations; Inuit and/or Métis organization					
2	Art gallery or museum					
2	Organizations providing services primarily for women					
1	Head Start/Pre-Kindergarten					
1	Hospital					
1	LGBTQ organization					
1	Parent Link Centre					
1	Settlement agency or other immigrant/refugee/newcomer organization					
423	Total					

To see the community resource map for this community, please click <u>here</u>. This map can also be found on the report USB stick. Please refer to the README.pdf file on the report USB stick for more information.