

June 2014 (Updated)

# **Mackenzie District**






# **Mackenzie District**Community Overview



Where subcommunities exist, letters (A, B, C, etc.) identify subcommunities; numbers show the number of EDIs analyzed for each subcommunity.



Please note: Percentages tend to be more representative when they are based on larger numbers.



# **Mackenzie District**Additional Community Information

## **EDI Summary:**

Number of EDIs available: 576

Number of EDIs used in analysis:486

% of special needs: 2.4%

### Age at EDI completion and gender

	Age Groups —					
Gender	≤ 5yrs 2mos N (%)	5yrs 3mos - 5yrs 6mos N (%)	5yrs 7mos - 5yrs 10mos N (%)	> 5yrs 11mos N (%)	Total N (%)	
F	3 (0.6%)	67 (13.8%)	74 (15.2%)	91 (18.7%)	235 (48.4%)	
MS	3 (0.6%)	57 (11.7%)	77 (15.8%)	114 (23.5%)	251 (51.6%)	
FM	6 (1.2%)	124 (25.5%)	151 (31.1%)	205 (42.2%)	486 (100%)	

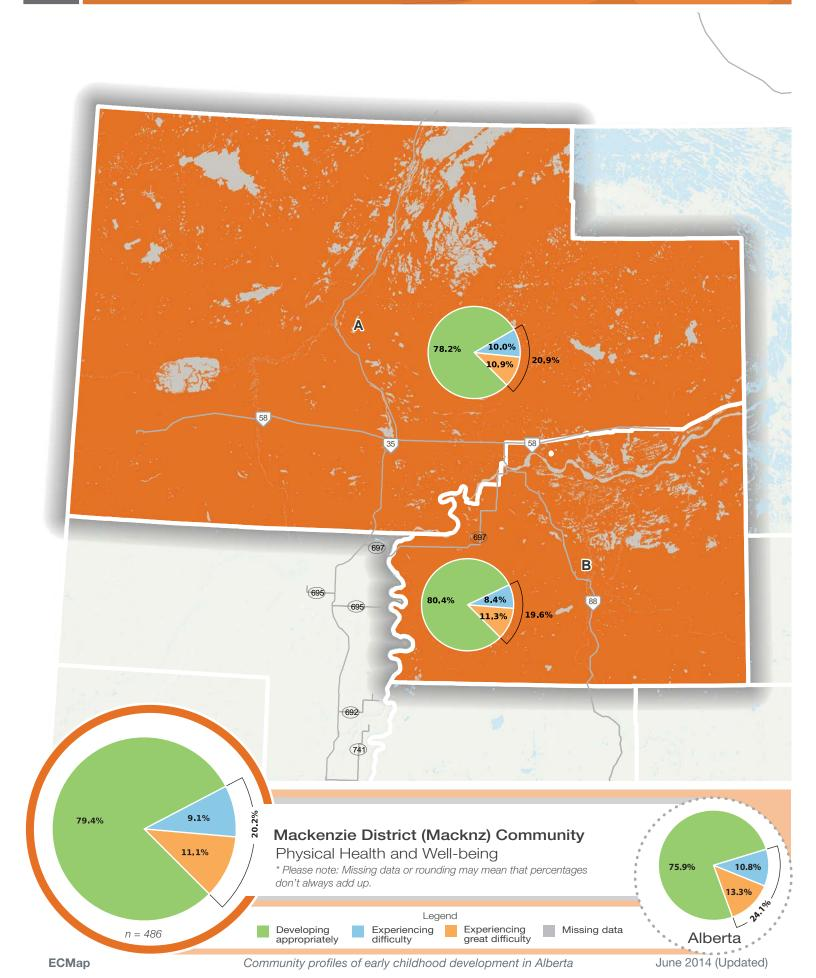
<sup>\*</sup> Please note: The total number of boys and girls in each category may not add up to an exact total because gender may not have been identifed in all questionnaires.

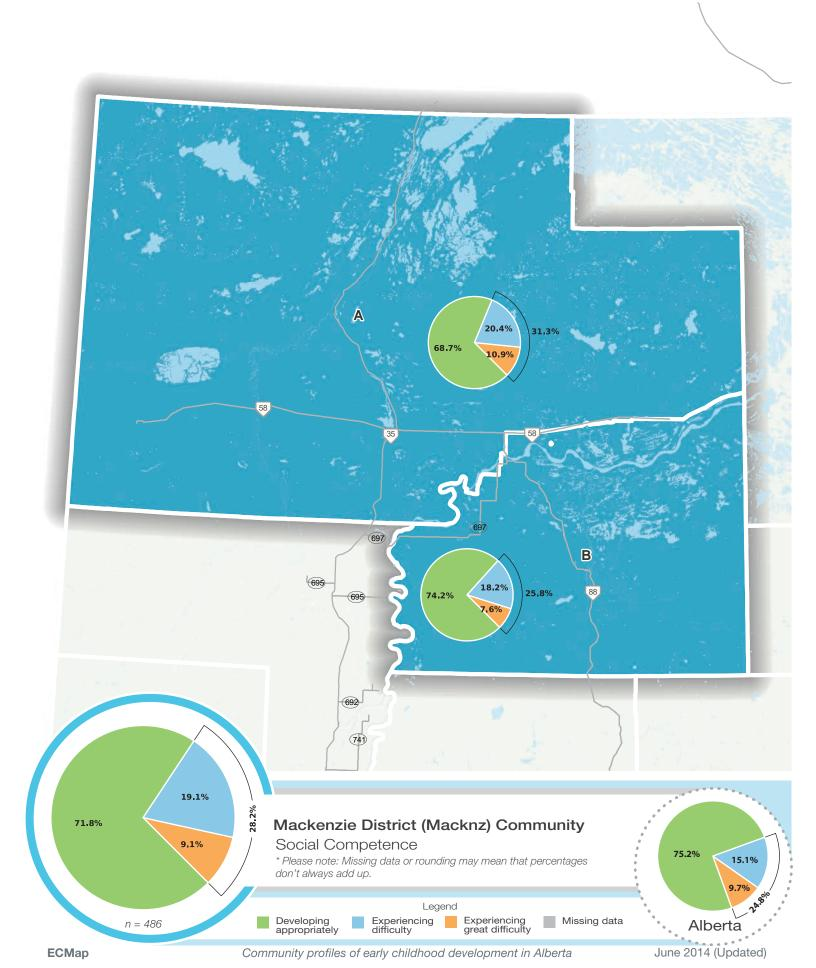
## **Mackenzie District (Macknz) Demographics**

	Macknz	Alberta		Macknz	Alberta
Population	20,005	3,273,778	Unemployment rate	8.1%	4.4%
Children 0-4 years	2,380 (11.9%)	201,365 (6.2%)	Female labour force participation rate	50.8%	66.3%
Median income in 2005 of population 15 years and older	\$19,553.39	\$28,239.14	Percentage of residents with first language other than English/French	48.2%	16.8%
			Percentage of immigrants	7.9%	15.0%

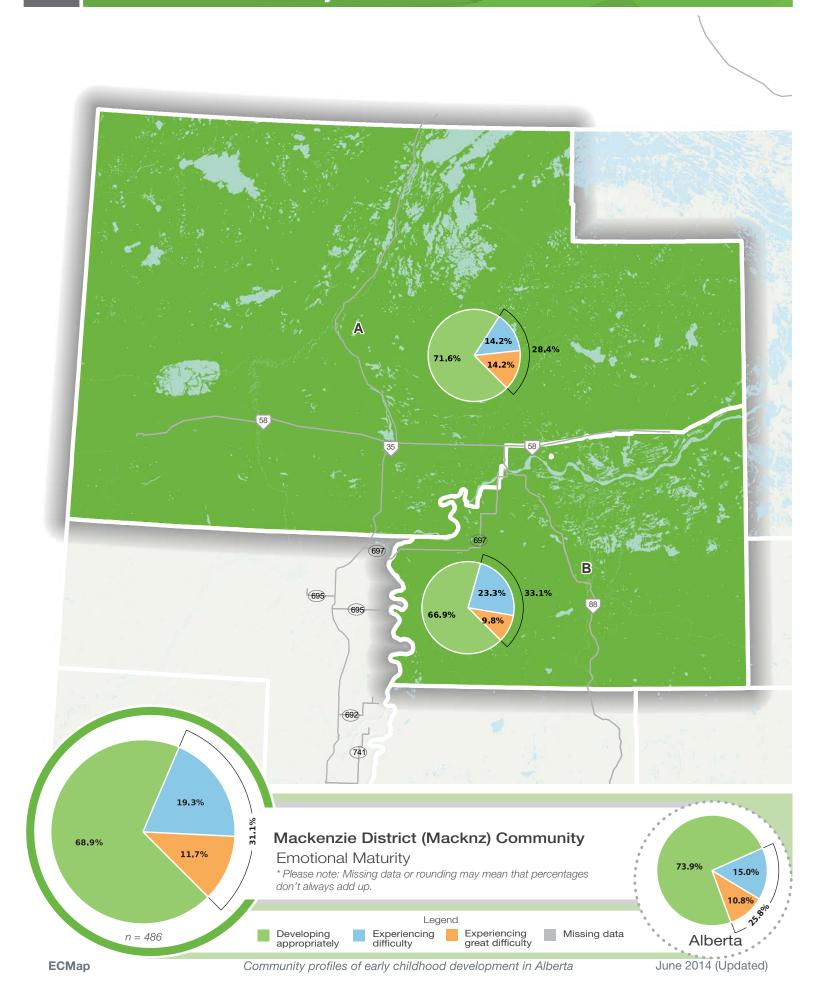
Based on Statistics Canada 2006 census data, which provides the most recent reliable provincewide data.

# **Mackenzie District EDI - Physical Health and Well-being**



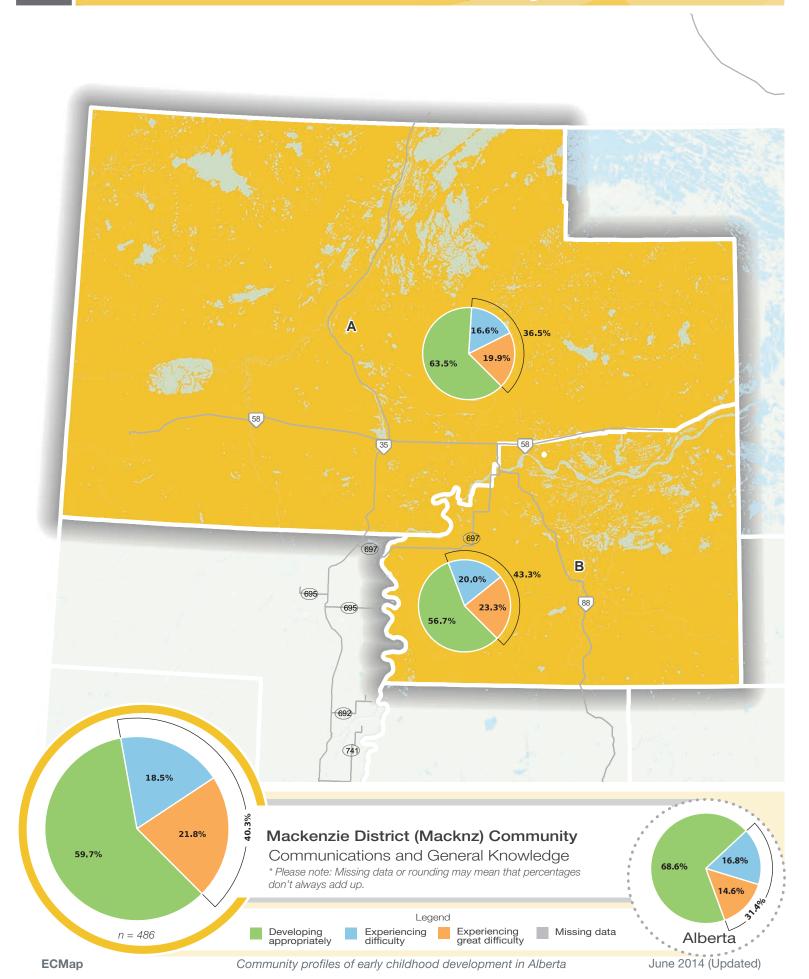


# Mackenzie District EDI - Emotional Maturity



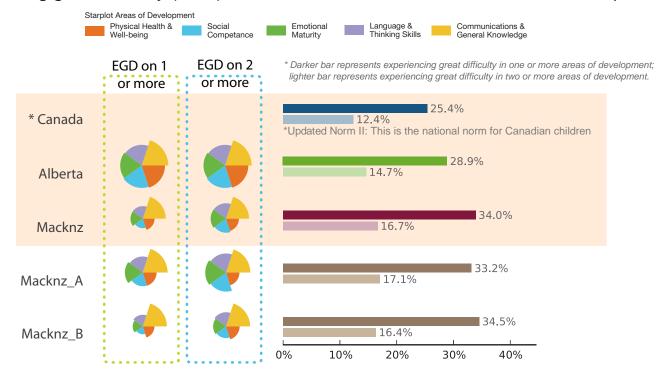


# Mackenzie District EDI - Communications and General Knowledge



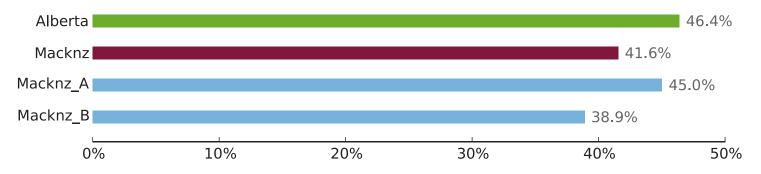
# Mackenzie District EDI - Experiencing Great Difficulty

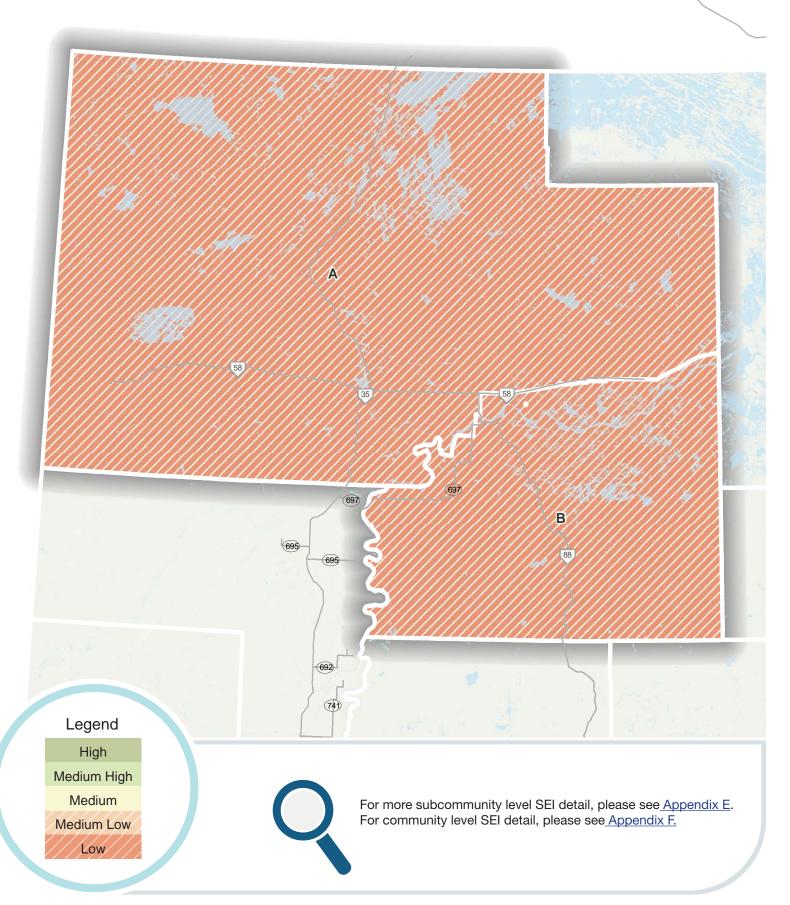
### Experiencing great difficulty (EGD) in one or more and two or more areas of development



### Developing appropriately in all areas of development

\* Please note: Canadian norm not available.





# **Mackenzie District**

## Community Resources

## Community resources summary

This is a list of the community resources accessed by the community both within and outside it's boundary as identified by coalitions using an ECMap template. Further research is being done on these resources.

#	of
reso	urces

mapped	Resource type		
8	Other ECD parks; recreation; or community centre asset		
6	Park or trail		
6	Child- or family-serving agency or organization		
6	Schools		
5	Playground		
4	Library		
4	Recreation centre or community centre		
4	Spiritual centre		
4	Community health centre or public health centre		
3	Head Start/Pre-Kindergarten		
2	Licensed day care centre		
2	Parent Link Centre		
1	First Nations; Inuit and/or Métis organization		
1	Mental health services centre		
1	Nursery schools		
1	Other early learning and care asset		
58	Total		

To see the community resource map for this community, please click <a href="here">here</a>. This map can also be found on the report USB stick. Please refer to the README.pdf file on the report USB stick for more information.