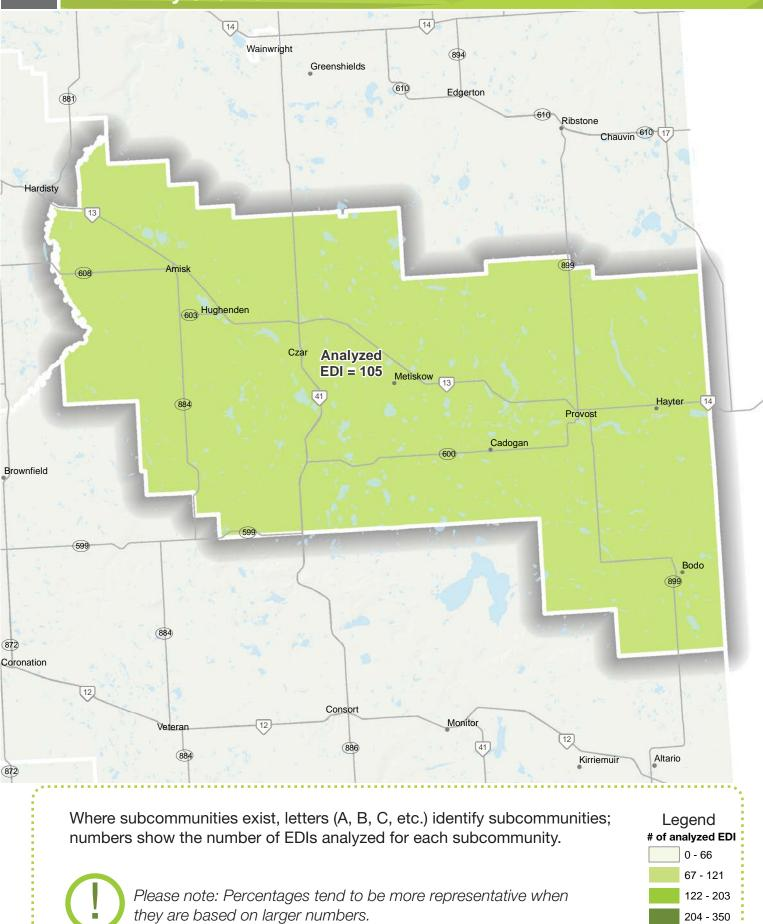


MD of Provost

Albertan Government



ECMap Early Child Development Mapping Project Alberta



ECMap

Community profiles of early childhood development in Alberta

June 2014 (Updated)

351 - 900

EDI Summary:

Number of EDIs available: 128 Number of EDIs used in analysis:105 % of special needs: 1.6%

Age at EDI completion and gender

	Age Groups				
Gender	≤ 5yrs 2mos N (%)	5yrs 3mos - 5yrs 6mos N (%)	5yrs 7mos - 5yrs 10mos N (%)	> 5yrs 11mos N (%)	Total N (%)
F	7 (6.7%)	15 (14.3%)	17 (16.2%)	8 (7.6%)	47 (44.8%)
MS	8 (7.6%)	18 (17.1%)	22 (21.0%)	10 (9.5%)	58 (55.2%)
FEMA	15 (14.3%)	33 (31.4%)	39 (37.1%)	18 (17.1%)	105 (100%)
~ ~	* Diagon noto: The t	atal number of boys and girls in a	ach actorery may not add up to	on exect total	

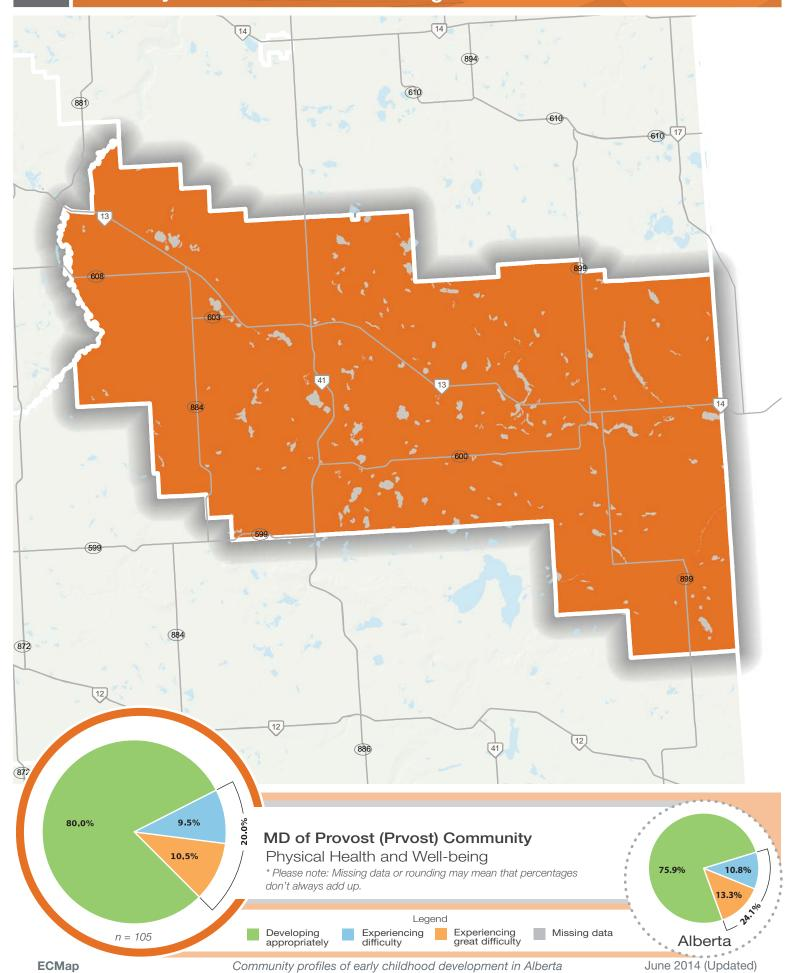
* Please note: The total number of boys and girls in each category may not add up to an exact total because gender may not have been identifed in all questionnaires.

MD of Provost (Prvost) Demographics

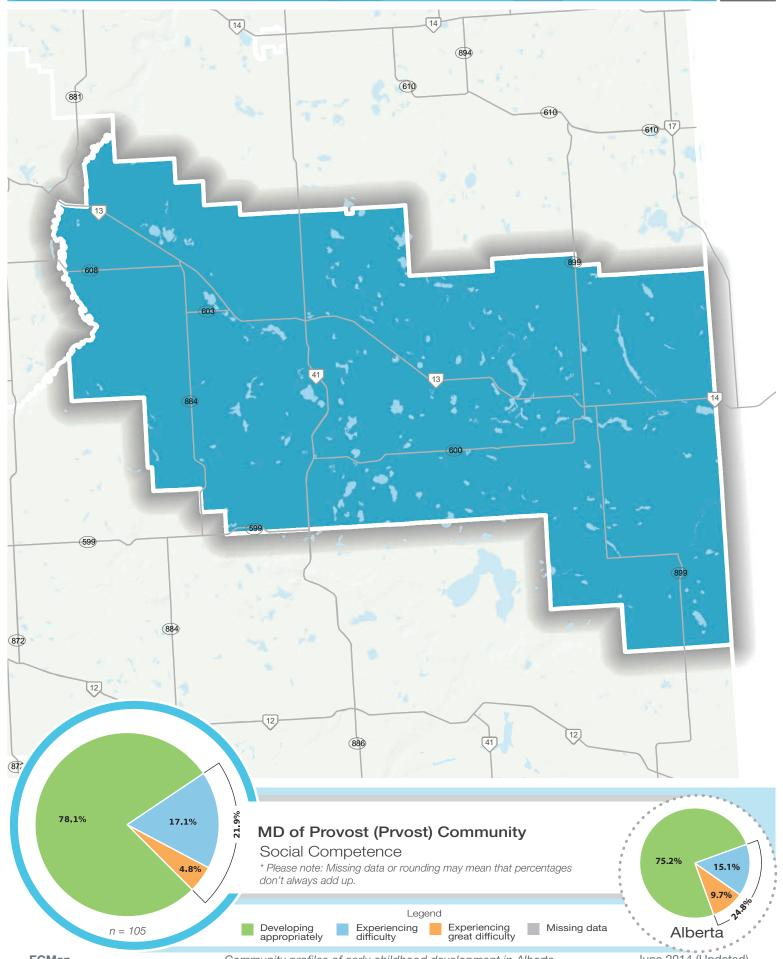
	Prvost	Alberta		Prvost	Alberta
Population	5,197	3,273,778	Unemployment rate	2.3%	4.4%
Children 0-4 years	345 (6.6%)	201,365 (6.2%)	Female labour force participation rate	65.3%	66.3%
Median income in 2005 of population 15 years and older	\$21,755.92	\$28,239.14	Percentage of residents with first language other than English/French	4.9%	16.8%
			Percentage of immigrants	2.6%	15.0%
• • • •	Ba	sed on Statistics Canada	2006 census data, which provides the most recent	reliable provinc	cewide data.

MD of Provost EDI - Physical Health and Well-being

C-61.3



MD of Provost EDI - Social Competence C-61.4

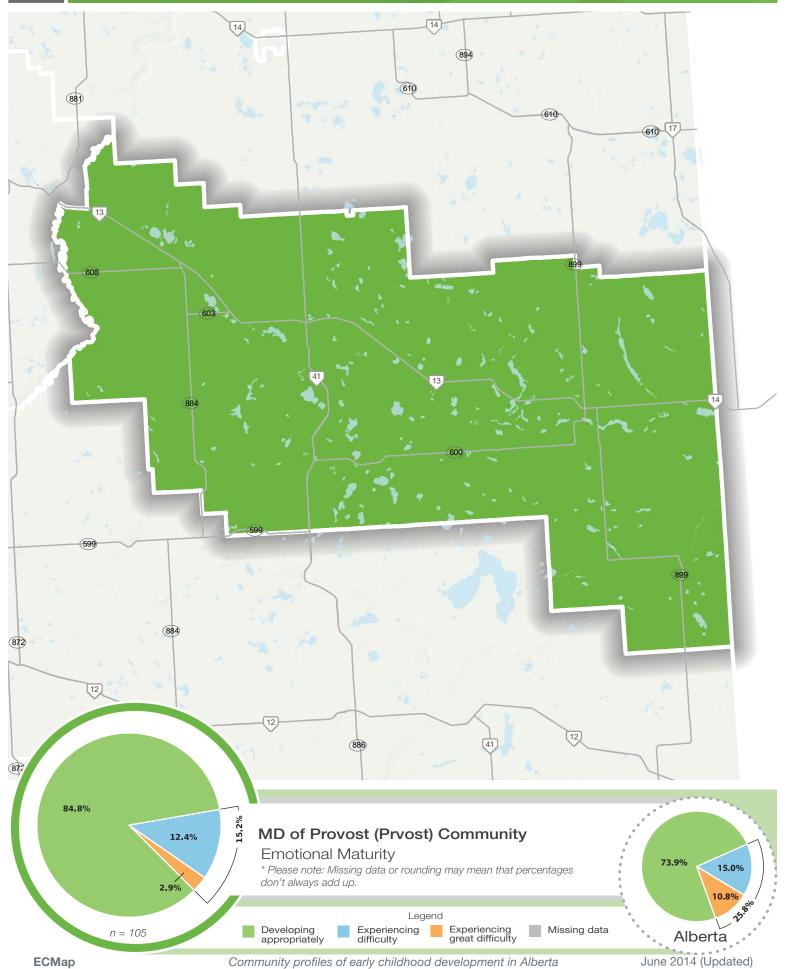


ЕСМар

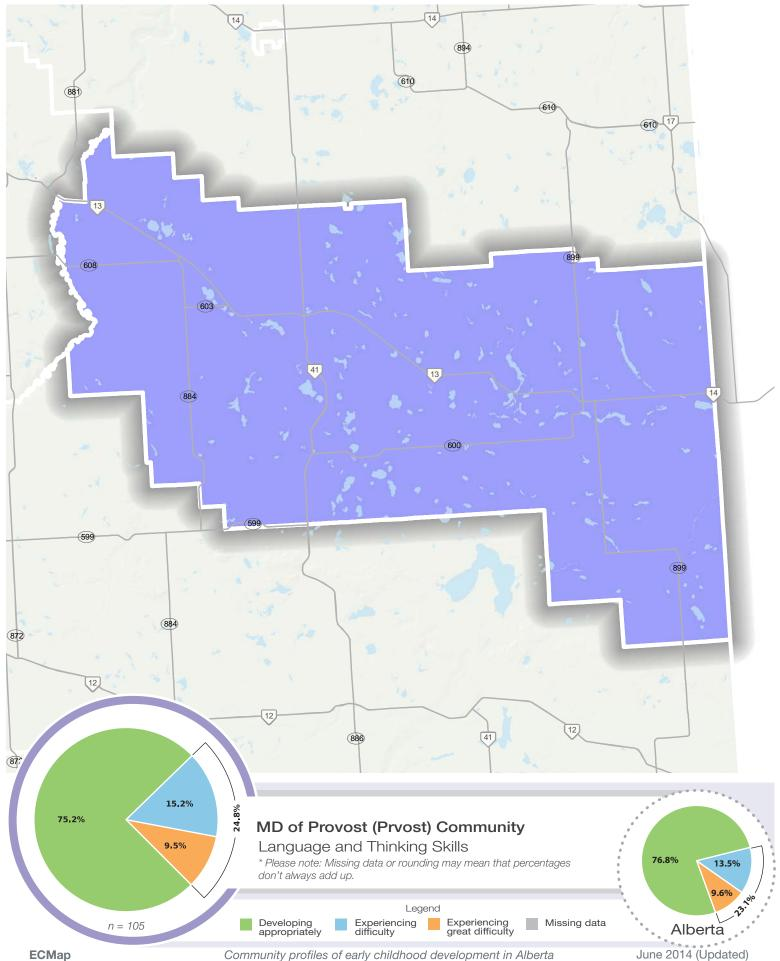
Community profiles of early childhood development in Alberta

June 2014 (Updated)

C-61.5 MD of Provost EDI - Emotional Maturity

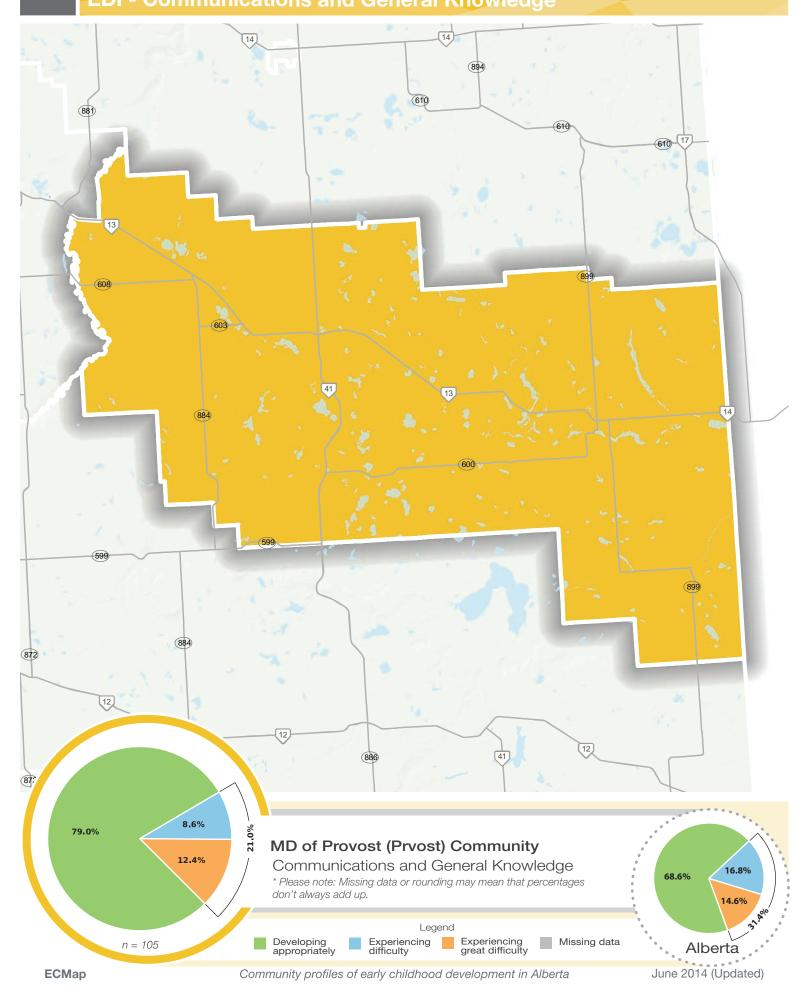


MD of Provost EDI - Language and Thinking Skills C-61.6



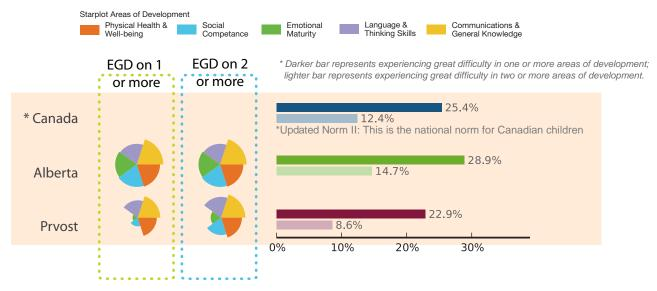
ЕСМар

Community profiles of early childhood development in Alberta

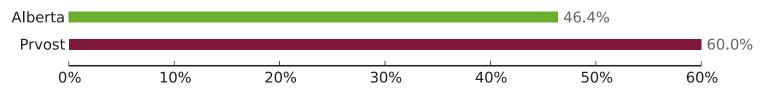


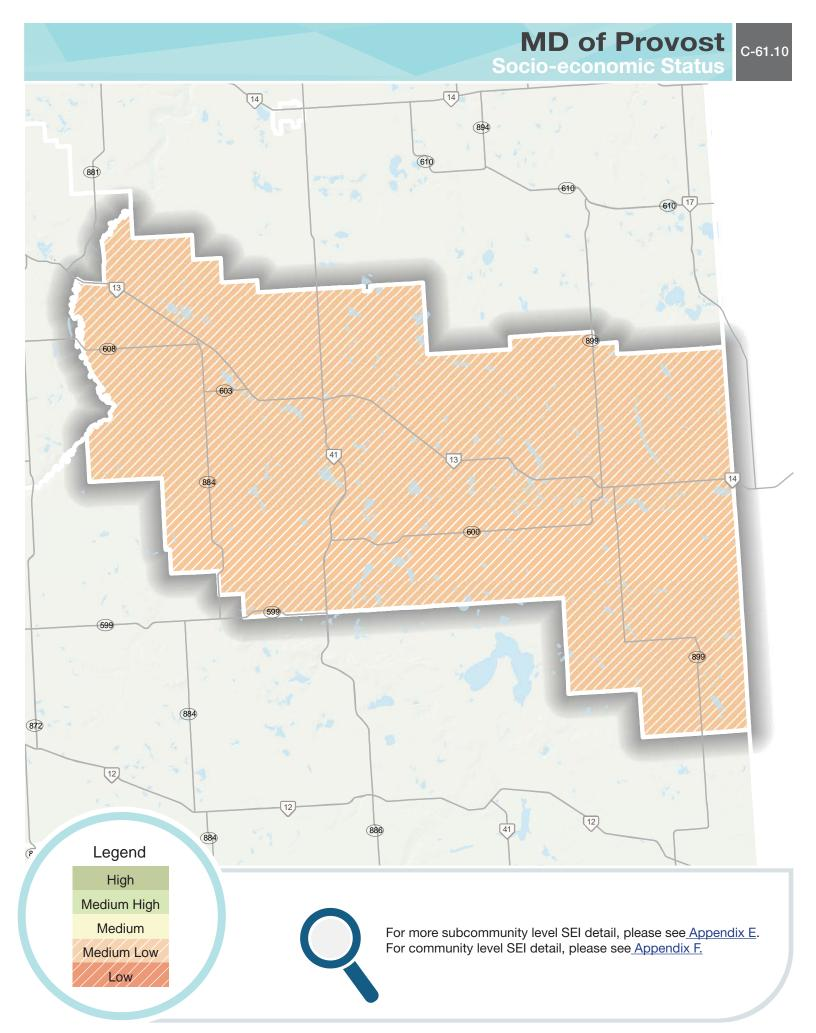
C-61.8

Experiencing great difficulty (EGD) in one or more and two or more areas of development



Developing appropriately in all areas of development * Please note: Canadian norm not available.





June 2014 (Updated)

MD of Provost

Community Resources

Community resources summary

This is a list of the community resources accessed by the community both within and outside it's boundary as identified by coalitions using an ECMap template. Further research is being done on these resources.

.....

# of resources	
mapped	Resource type
20	Playground
11	Spiritual centre
10	Recreation centre or community centre
9	Other ECD parks; recreation; or community centre asset
6	Library
6	Other ECD asset
5	Schools
2	Licensed day care centre
2	Art gallery or museum
2	Other early learning and care asset
2	Parent Link Centre
2	Physician office only
1	Food support
1	Hospital
1	Portable Parent Link Centre
1	Community health centre or public health centre
Q1	Tatal

81 Total

To see the community resource map for this community, please click <u>here</u>. This map can also be found on the report USB stick. Please refer to the README.pdf file on the report USB stick for more information.
