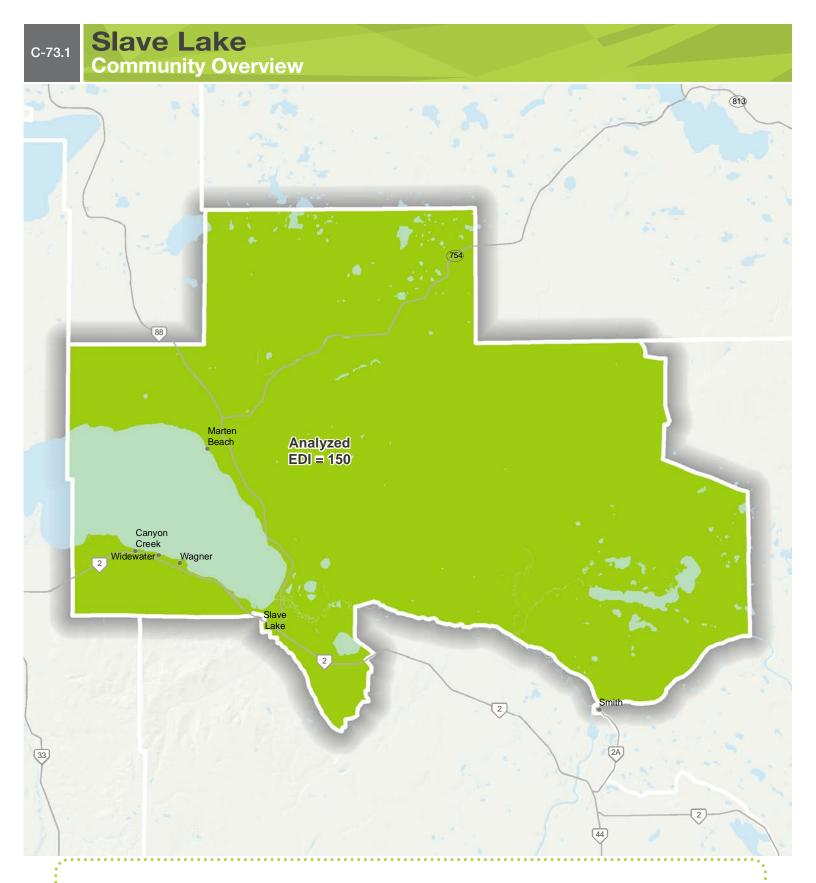


Slave Lake





ECMap Early Child Development Mapping Project Alberta



Where subcommunities exist, letters (A, B, C, etc.) identify subcommunities; numbers show the number of EDIs analyzed for each subcommunity.

Legend # of analyzed EDI 0 - 66 67 - 121 122 - 203 204 - 350 351 - 900



Please note: Percentages tend to be more representative when they are based on larger numbers.

ECMap

Community profiles of early childhood development in Alberta

June 2014 (Updated)

EDI Summary:

Number of EDIs available: 209 Number of EDIs used in analysis:150 % of special needs: 1.0%

Age at EDI completion and gender

	Age Groups				
Gender	≤ 5yrs 2mos N (%)	5yrs 3mos - 5yrs 6mos N (%)	5yrs 7mos - 5yrs 10mos N (%)	> 5yrs 11mos N (%)	Total N (%)
FS	4 (2.7%)	25 (16.7%)	31 (20.7%)	24 (16.0%)	84 (56.0%)
MS	3 (2.0%)	28 (18.7%)	15 (10.0%)	20 (13.3%)	66 (44.0%)
FEMS	7 (4.7%)	53 (35.3%)	46 (30.7%)	44 (29.3%)	150 (100%)
	* Plazza nata: Tha tr	ntal number of boys and airls in e	ach catagon, may not add un to	an avaat total	

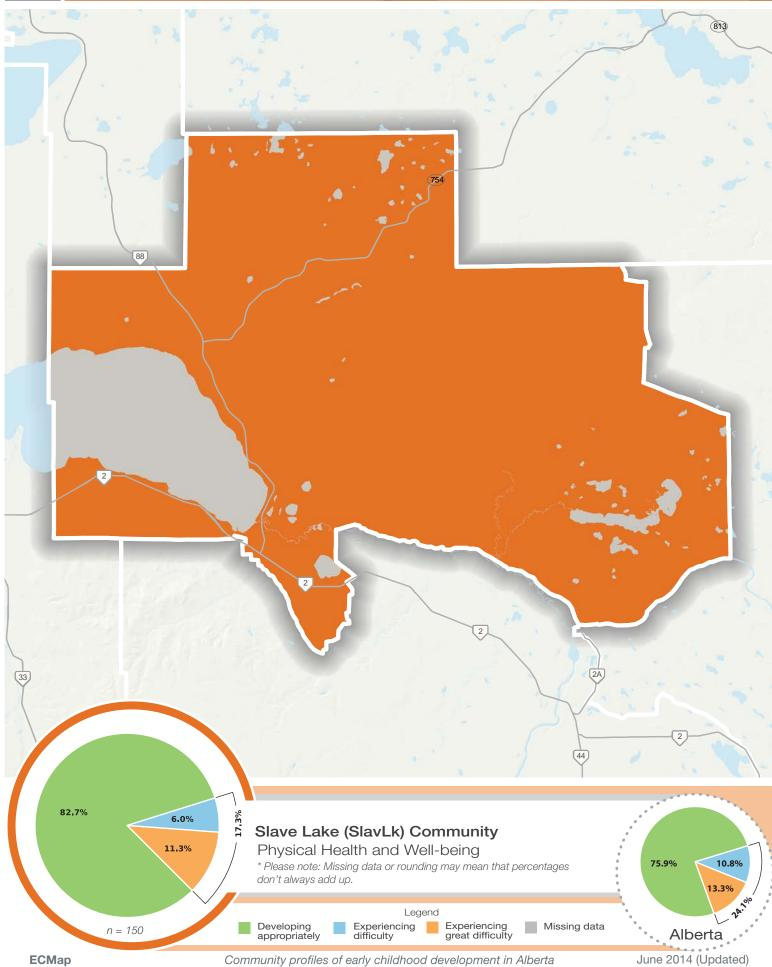
* Please note: The total number of boys and girls in each category may not add up to an exact total because gender may not have been identifed in all questionnaires.

Slave Lake (SlavLk) Demographics

	SlavLk	Alberta		SlavLk	Alberta
Population	8,520	3,273,778	Unemployment rate	3.6%	4.4%
Children 0-4 years	680 (8.0%)	201,365 (6.2%)	Female labour force participation rate	69.1%	66.3%
Median income in 2005 of population 15 years and older	\$30,013.29	\$28,239.14	Percentage of residents with first language other than English/French	8.2%	16.8%
			Percentage of immigrants	3.5%	15.0%
Based on Statistics Canada 2006 census data, which provides the most recent reliable provincewide data.					

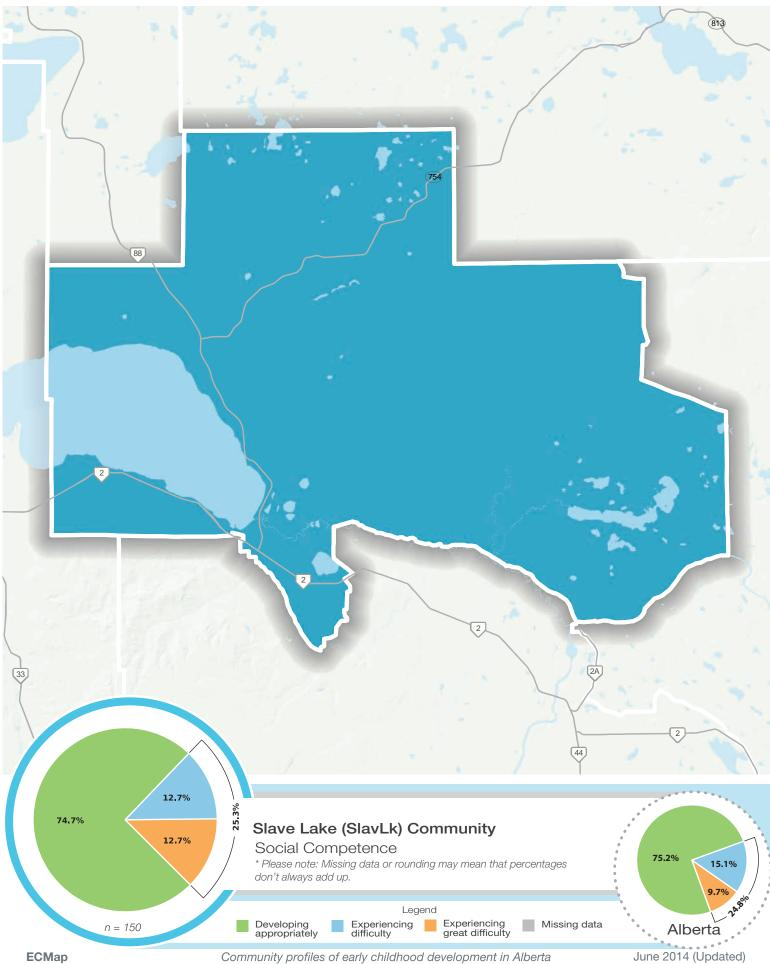
Slave Lake EDI - Physical Health and Well-being

C-73.3



ЕСМар

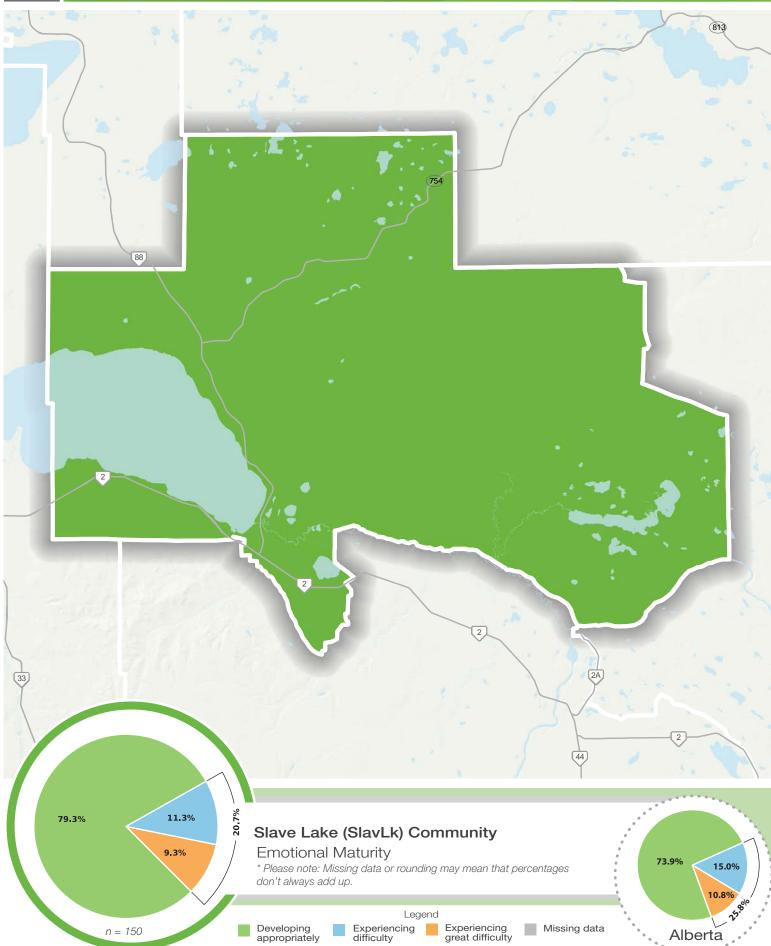
Community profiles of early childhood development in Alberta



ЕСМар

Community profiles of early childhood development in Alberta



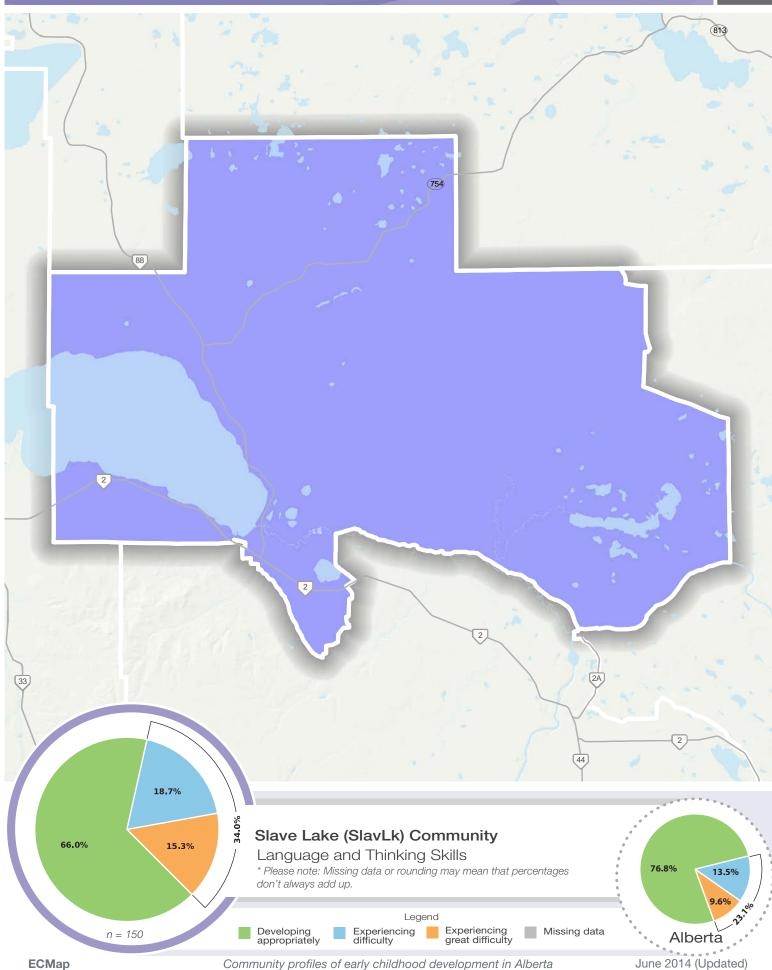


ECMap

Community profiles of early childhood development in Alberta

June 2014 (Updated)

Slave Lake EDI - Language and Thinking Skills C-73.6

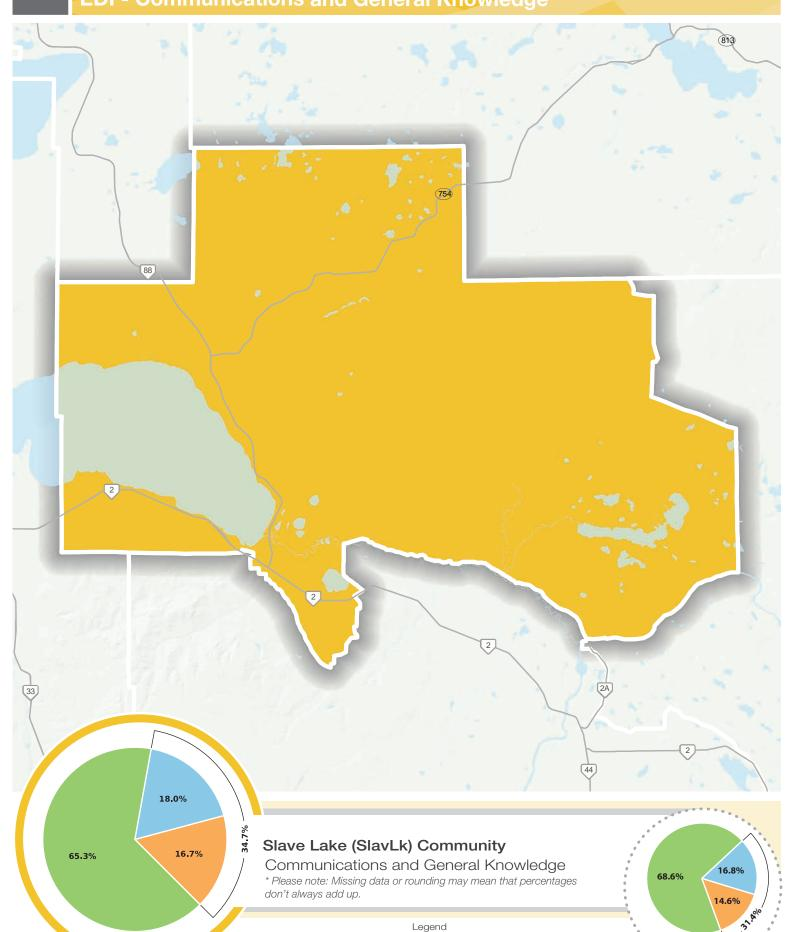


ЕСМар

Community profiles of early childhood development in Alberta

Slave Lake EDI - Communications and General Knowledge

C-73.7



ЕСМар

n = 150

Community profiles of early childhood development in Alberta

Experiencing difficulty

Developing appropriately Experiencing great difficulty

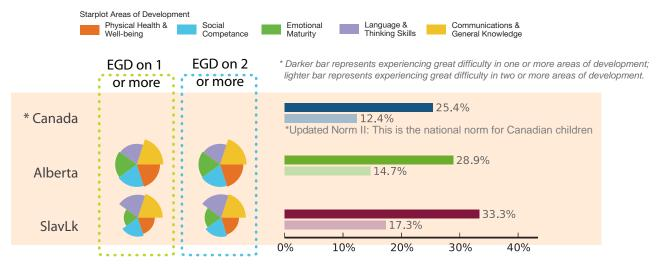
Missing data

June 2014 (Updated)

Alberta

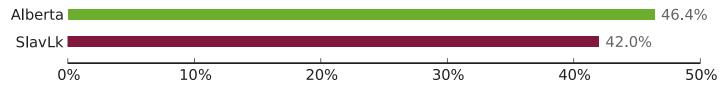
C-73.8

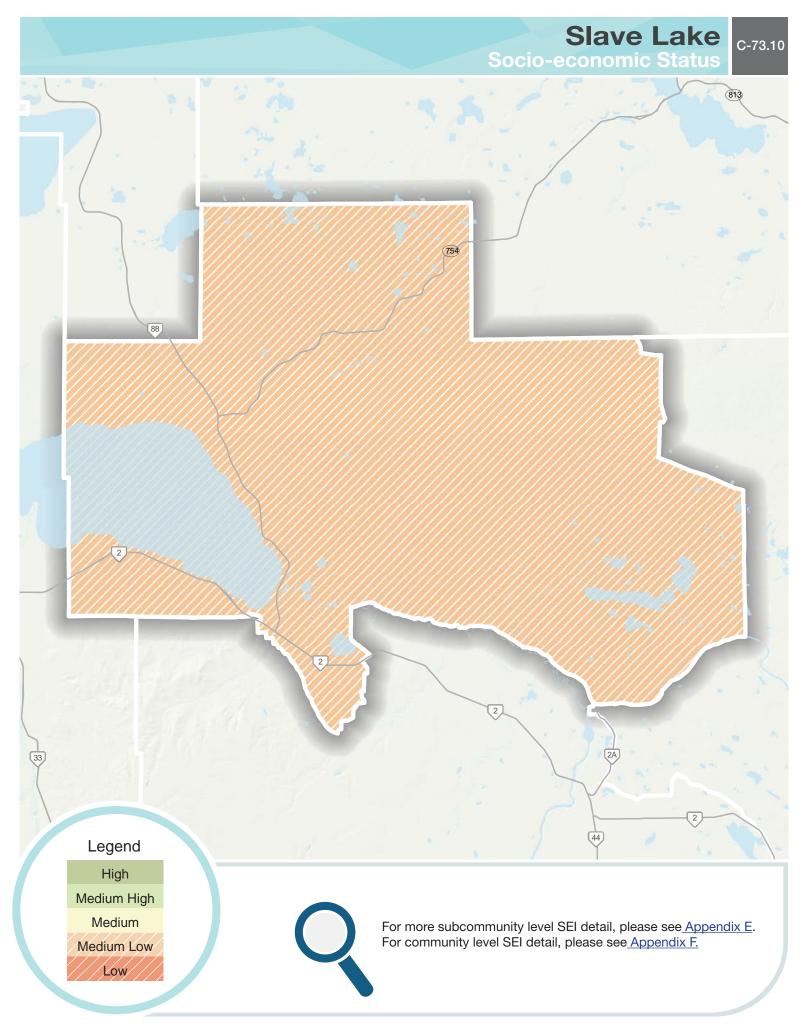
Experiencing great difficulty (EGD) in one or more and two or more areas of development



Developing appropriately in all areas of development

* Please note: Canadian norm not available.





Community resources summary

This is a list of the community resources accessed by the community both within and outside it's boundary as identified by coalitions using an ECMap template. Further research is being done on these resources.

# of resources mapped	Resource type
10	Child- or family-serving agency or organization
1	Park or trail
1	Community hall or community league facility
1	Community health centre or public health centre
13	Total

To see the community resource map for this community, please click <u>here</u>. This map can also be found on the report USB stick. Please refer to the README.pdf file on the report USB stick for more information.