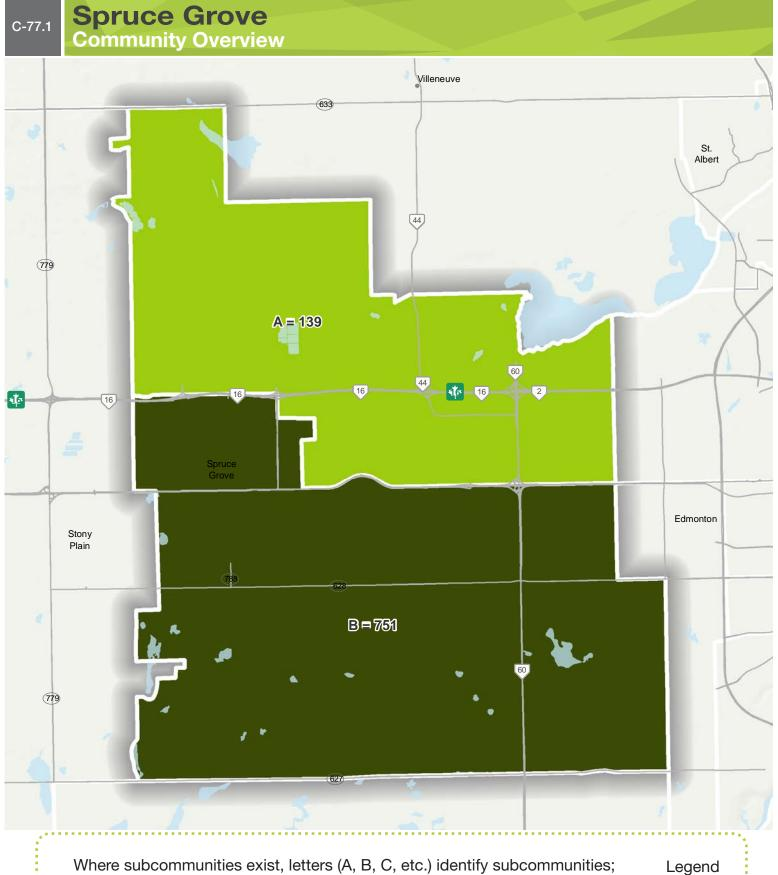


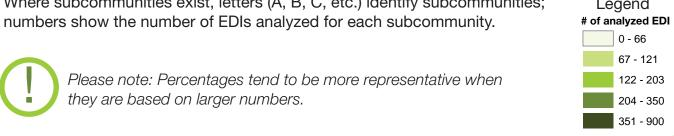
June 2014 (Updated)

Spruce Grove









EDI Summary:

Number of EDIs available: 1,023 Number of EDIs used in analysis:890

% of special needs: 4.8%

Age at EDI completion and gender

	Age Groups —							
Gender	≤ 5yrs 2mos N (%)	5yrs 3mos - 5yrs 6mos N (%)	5yrs 7mos - 5yrs 10mos N (%)	> 5yrs 11mos N (%)	Total N (%)			
F	61 (6.9%)	120 (13.5%)	145 (16.3%)	100 (11.2%)	426 (47.9%)			
MS	49 (5.5%)	140 (15.7%)	150 (16.9%)	125 (14.0%)	464 (52.1%)			
FXM	110 (12.4%)	260 (29.2%)	295 (33.1%)	225 (25.3%)	890 (100%)			

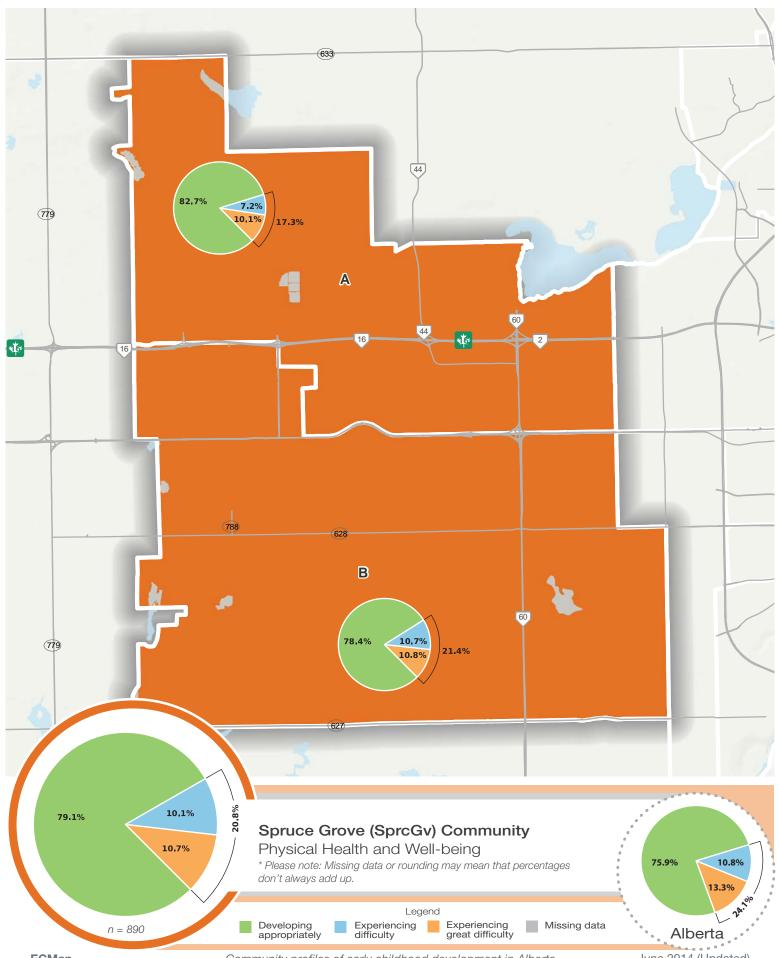
^{*} Please note: The total number of boys and girls in each category may not add up to an exact total because gender may not have been identifed in all questionnaires.

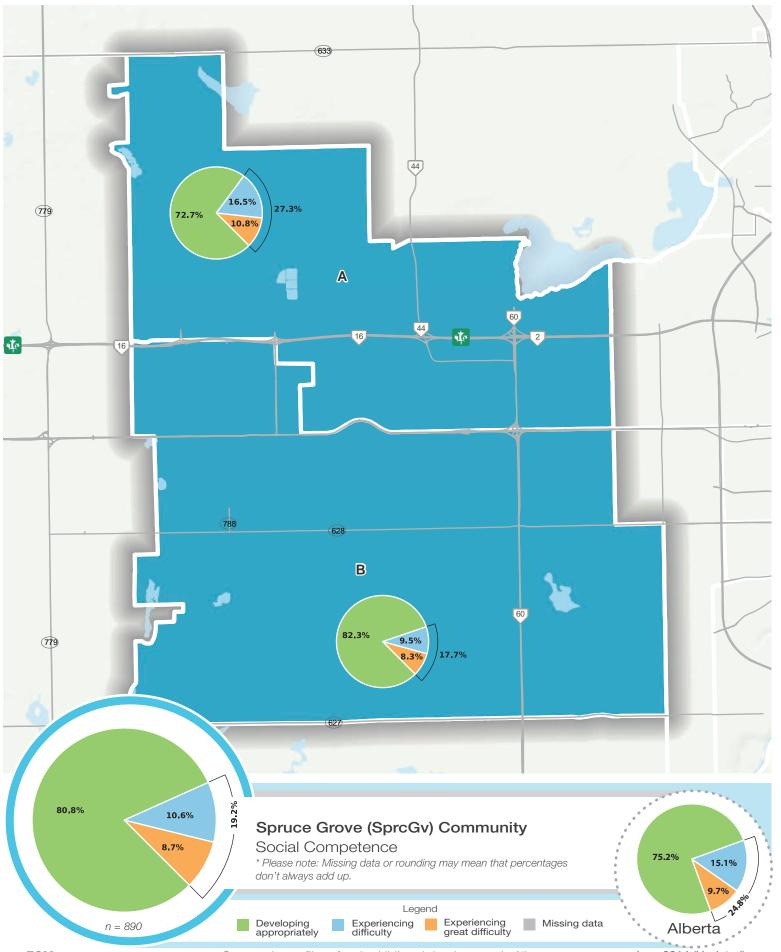
Spruce Grove (SprcGv) Demographics

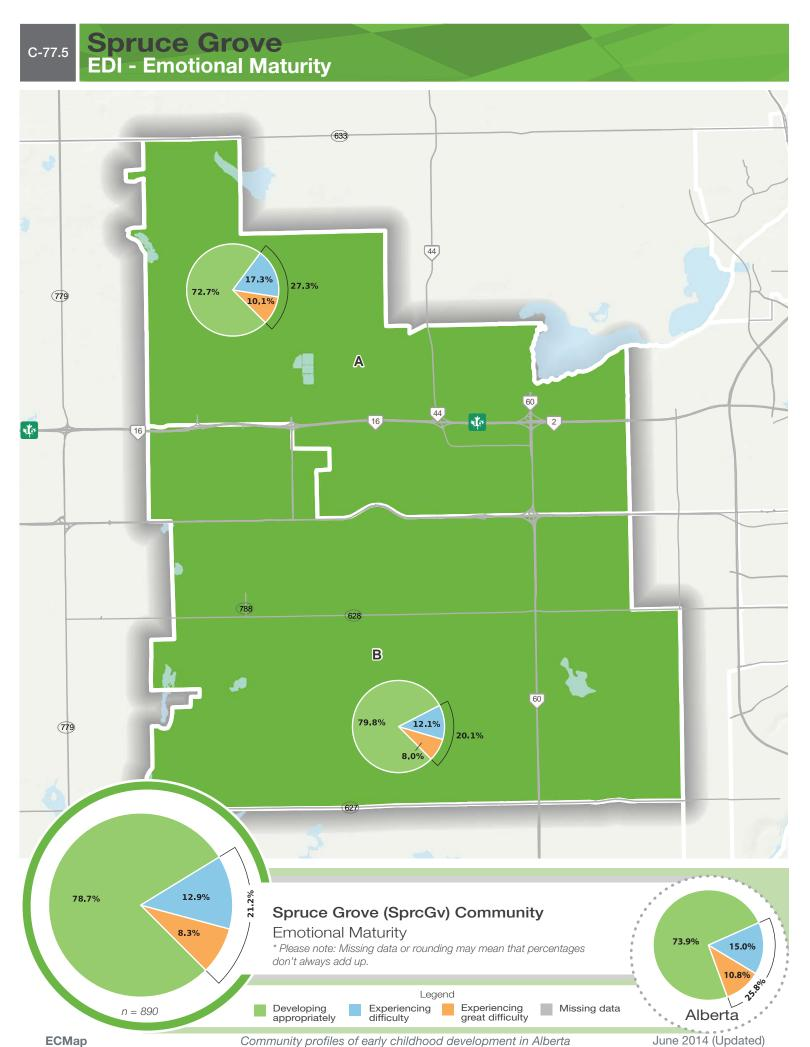
	SprcGv	Alberta		SprcGv	Alberta
Population	26,235	3,273,778	Unemployment rate	3.9%	4.4%
Children 0-4 years	1,885 (7.2%)	201,365 (6.2%)	Female labour force participation rate	71.0%	66.3%
Median income in 2005 of population 15 years and older	\$31,761.39	\$28,239.14	Percentage of residents with first language other than English/French	5.3%	16.8%
			Percentage of immigrants	6.2%	15.0%

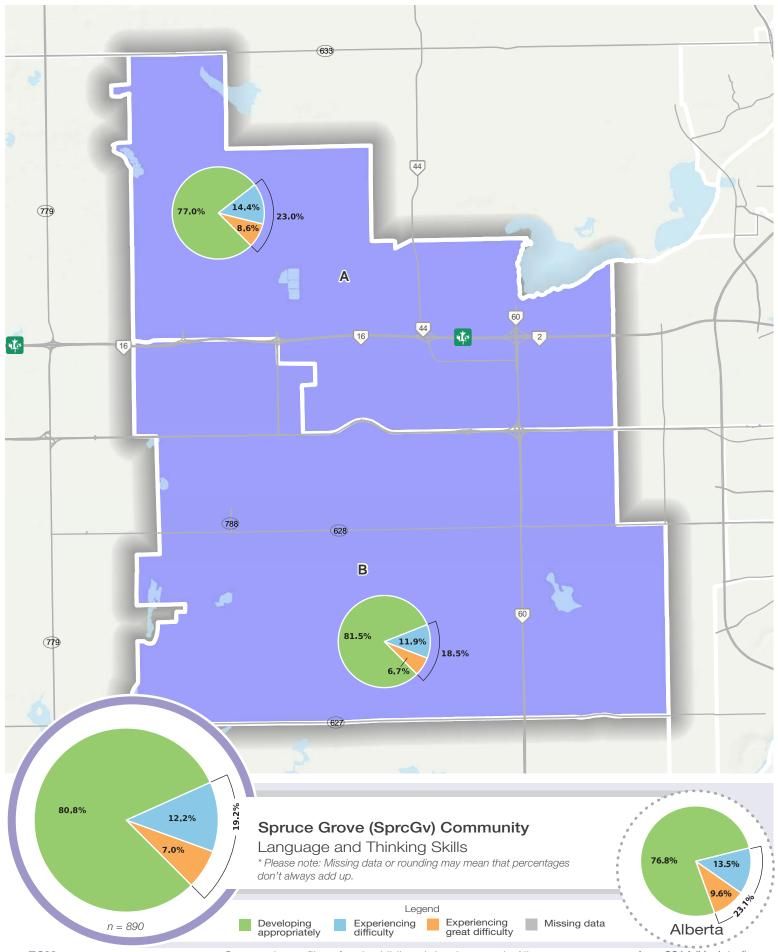
Based on Statistics Canada 2006 census data, which provides the most recent reliable provincewide data.

Spruce Grove EDI - Physical Health and Well-being

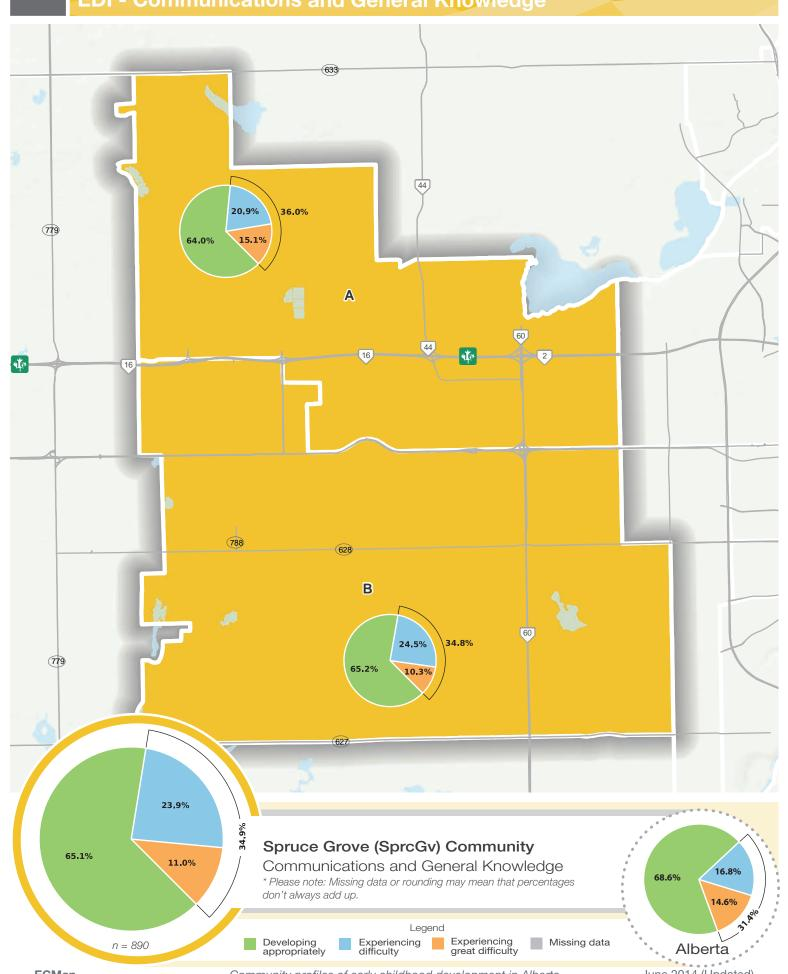




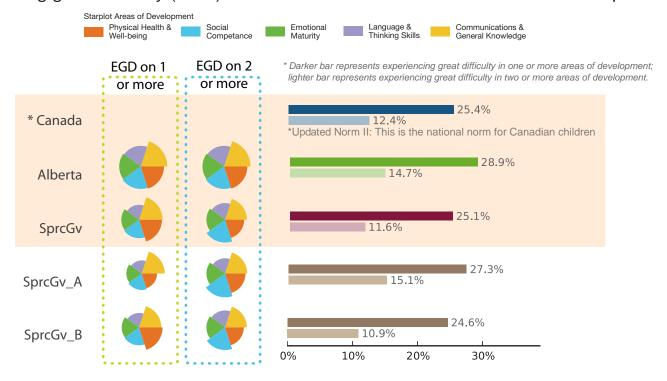




Spruce Grove EDI - Communications and General Knowledge

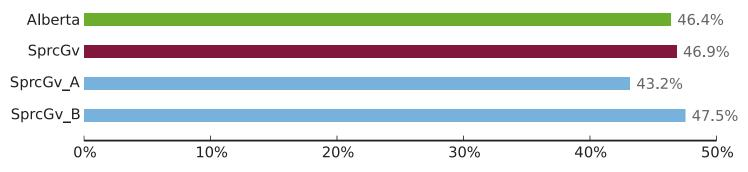


Experiencing great difficulty (EGD) in one or more and two or more areas of development



Developing appropriately in all areas of development

* Please note: Canadian norm not available.



Community resources summary

This is a list of the community resources accessed by the community both within and outside it's boundary as identified by coalitions using an ECMap template. Further research is being done on these resources.

of resources

resources	_
mapped	Resource type
42	Playground
21	Playschool/Preschool
21	Spiritual centre
15	Park or trail
10	Other ECD parks; recreation; or community centre asset
8	Other ECD arts; music and culture asset
7	Licensed day care centre
7	Other ECD asset
6	Library
6	Recreation centre or community centre
5	Child- or family-serving agency or organization
3	Addiction services centre
3	Other ECD health asset
3	Child and Family Services Authority (CFSA)
3	Community health centre or public health centre
2	Food support
2	Low income/poverty family support
2	Parent Link Centre
1	Hospital
1	Licensed family day homes
1	Live performance space
1	Mental health services centre
1	Organizations providing services primarily for women
1	Other child- and family-serving asset
1	Portable ECD arts; music and culture asset
1	Portable ECD early learning and care
1	Community hall or community league facility
175	Total

To see the community resource map for this community, please click here. This map can also be found on the report USB stick. Please refer to the README.pdf file on the report USB stick for more information.