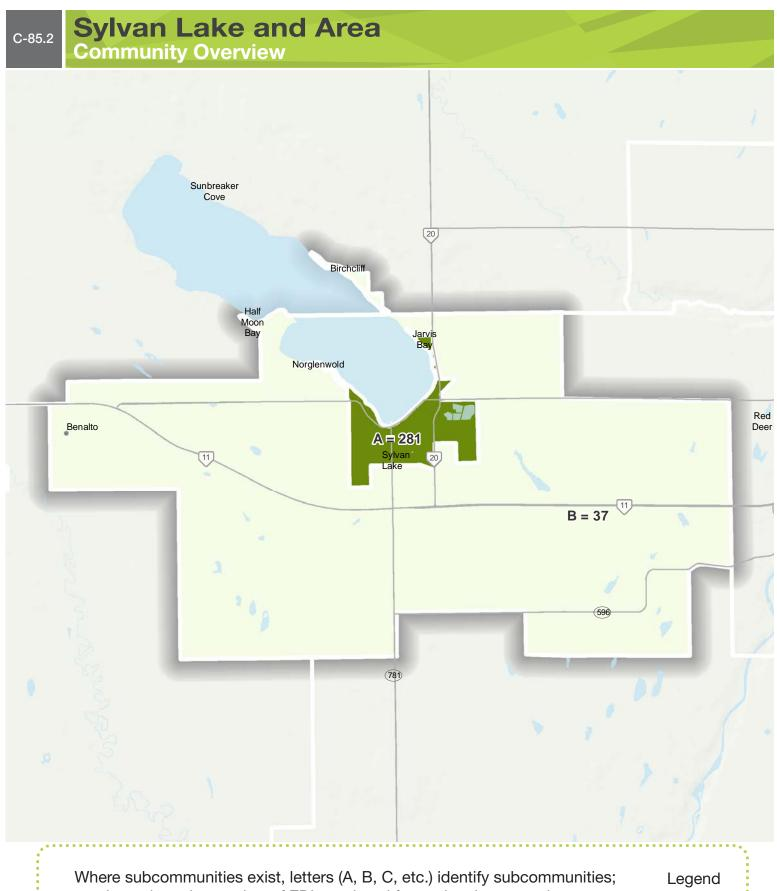


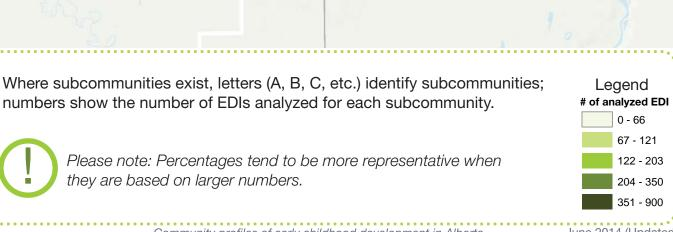
June 2014 (Updated)

Sylvan Lake and Area









Sylvan Lake and Area Additional Community Information

EDI Summary:

Number of EDIs available: 420

Number of EDIs used in analysis:318

% of special needs: 2.6%

Age at EDI completion and gender

	Age Groups —						
Gender	≤ 5yrs 2mos N (%)	5yrs 3mos - 5yrs 6mos N (%)	5yrs 7mos - 5yrs 10mos N (%)	> 5yrs 11mos N (%)	Total N (%)		
FS	9 (2.8%)	55 (17.3%)	46 (14.5%)	22 (6.9%)	132 (41.5%)		
MS	10 (3.1%)	48 (15.1%)	73 (23.0%)	55 (17.3%)	186 (58.5%)		
FXM	19 (6.0%)	103 (32.4%)	119 (37.4%)	77 (24.2%)	318 (100%)		

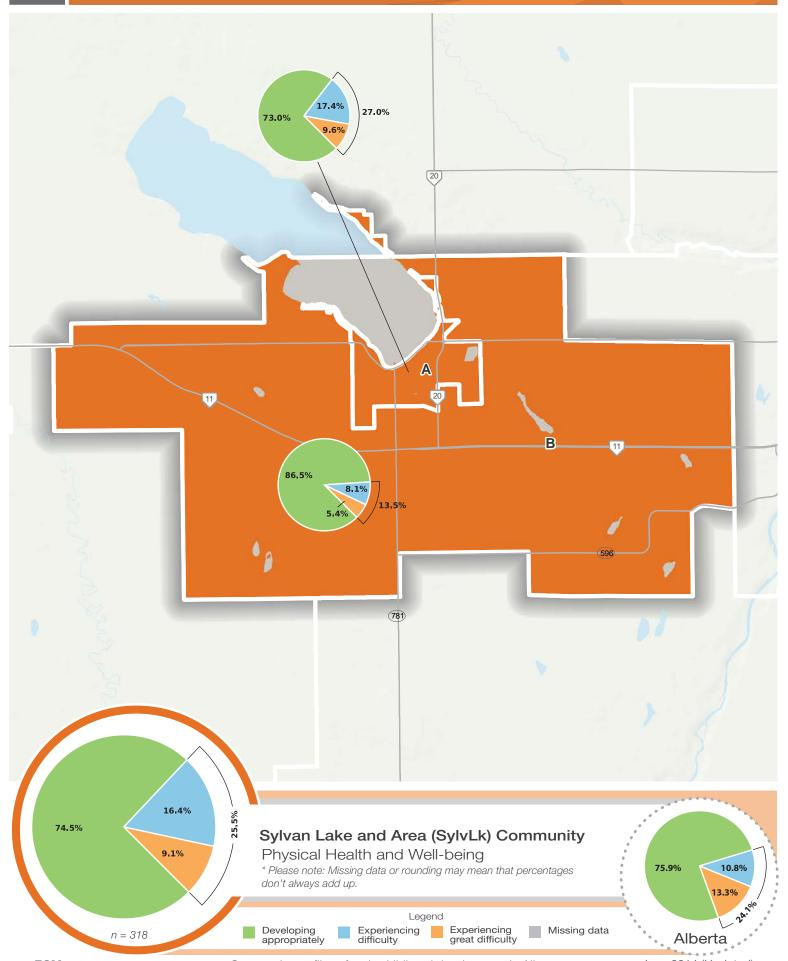
^{*} Please note: The total number of boys and girls in each category may not add up to an exact total because gender may not have been identifed in all questionnaires.

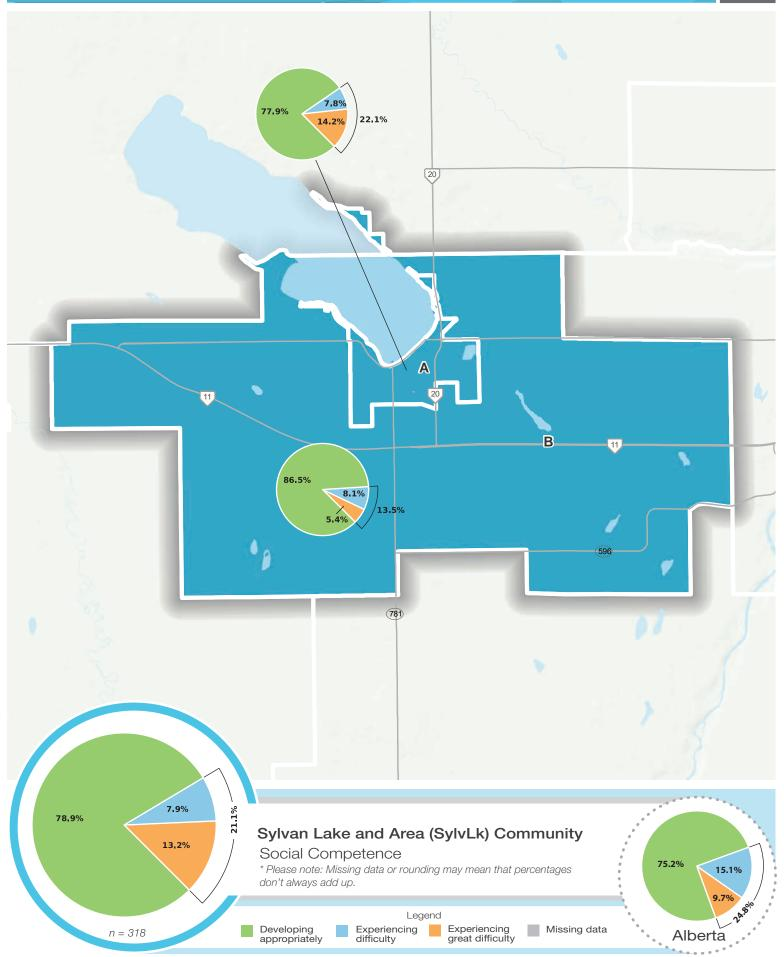
Sylvan Lake and Area (SylvLk) Demographics

	SylvLk	Alberta		SylvLk	Alberta
Population	13,325	3,273,778	Unemployment rate	4.3%	4.4%
Children 0-4 years	950 (7.1%)	201,365 (6.2%)	Female labour force participation rate	68.5%	66.3%
Median income in 2005 of population 15 years and older	\$29,103.00	\$28,239.14	Percentage of residents with first language other than English/French	5.0%	16.8%
			Percentage of immigrants	5.6%	15.0%

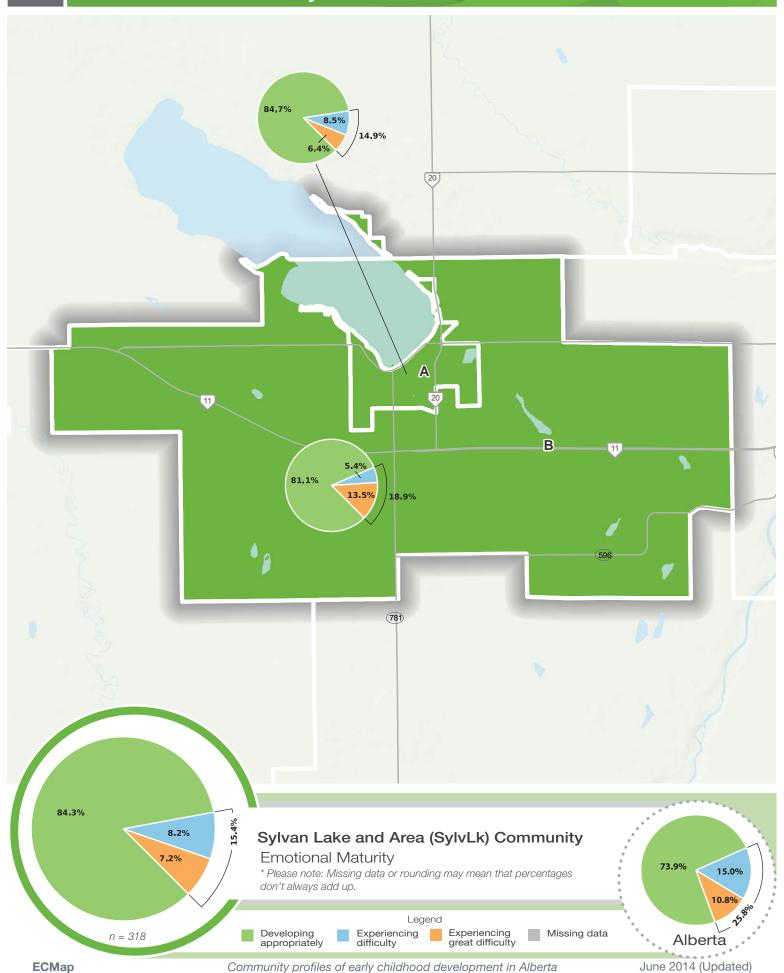
Based on Statistics Canada 2006 census data, which provides the most recent reliable provincewide data.

Sylvan Lake and Area EDI - Physical Health and Well-being

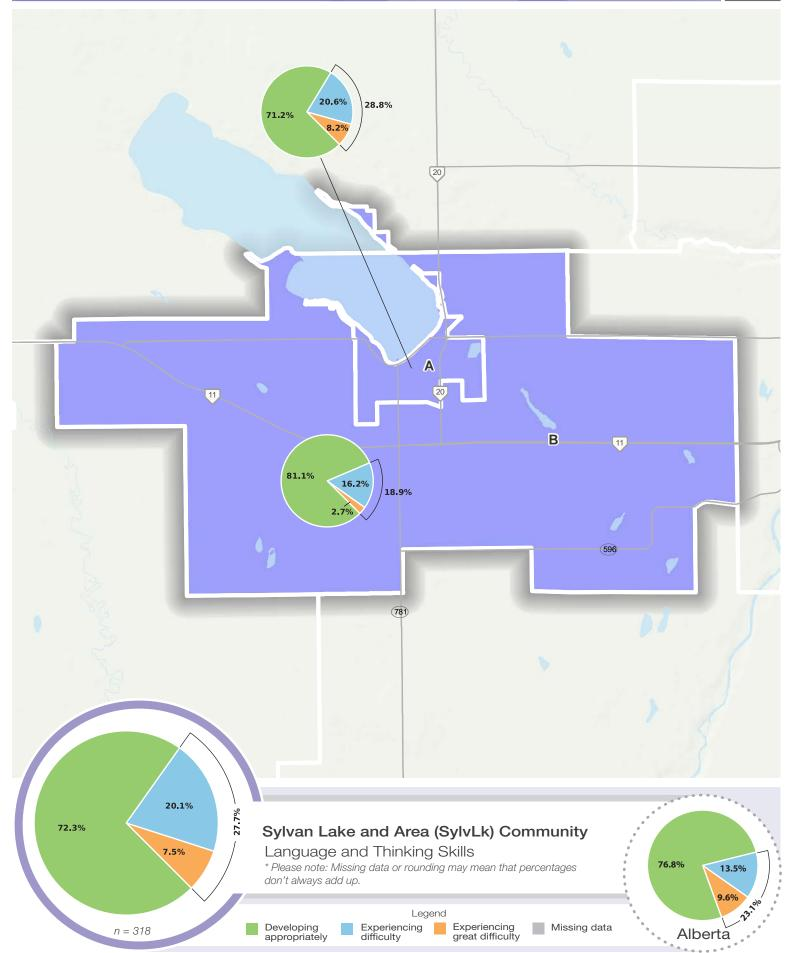




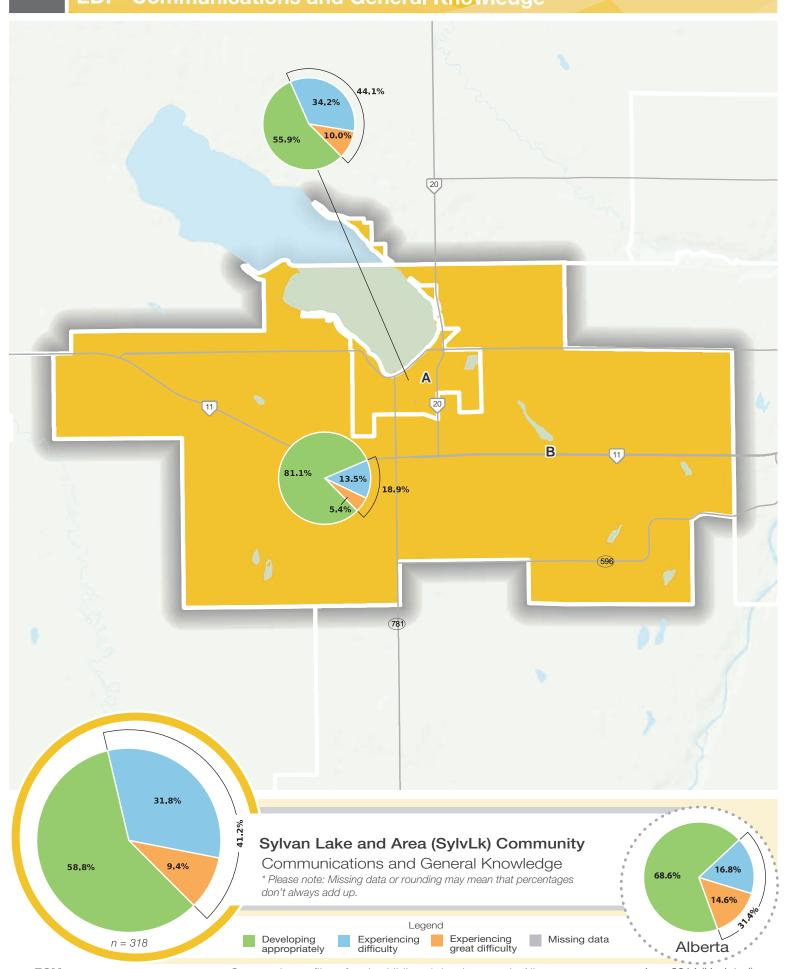
Sylvan Lake and Area EDI - Emotional Maturity



Sylvan Lake and Area EDI - Language and Thinking Skills

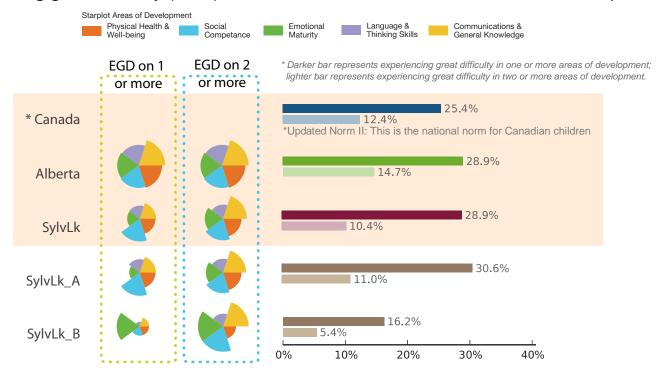


Sylvan Lake and AreaEDI - Communications and General Knowledge



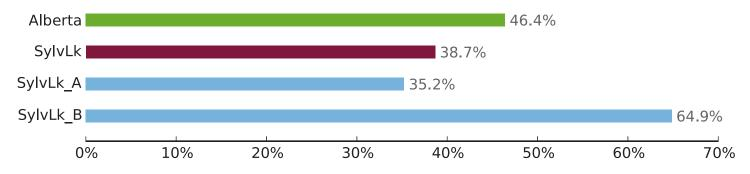
Sylvan Lake and Area EDI - Experiencing Great Difficulty

Experiencing great difficulty (EGD) in one or more and two or more areas of development



Developing appropriately in all areas of development

* Please note: Canadian norm not available.



Low

Medium High Medium

Medium Low

For more subcommunity level SEI detail, please see <u>Appendix E</u>. For community level SEI detail, please see <u>Appendix F</u>.

Sylvan Lake and AreaCommunity Resources

Community resources summary

This is a list of the community resources accessed by the community both within and outside it's boundary as identified by coalitions using an ECMap template. Further research is being done on these resources.

of resources

resources	
mapped	Resource type
20	Playground
13	Park or trail
7	Schools
6	Other ECD parks; recreation; or community centre asset
5	Other ECD arts; music and culture asset
4	Licensed day care centre
4	Physician office only
3	Other ECD asset
3	Child- or family-serving agency or organization
2	Other ECD religious or spiritual asset
2	Other medical practitioner office
2	Playschool/Preschool
2	Portable ECD early learning and care
2	Recreation centre or community centre
2	Community hall or community league facility
1	Library
1	Licensed family day homes
1	Portable ECD health support
1	Portable ECD parks; recreation or community centre asset
1	Community health centre or public health centre
82	Total

To see the community resource map for this community, please click here. This map can also be found on the report USB stick. Please refer to the README.pdf file on the report USB stick for more information.