

June 2014 (Updated)

Wabasca








Where subcommunities exist, letters (A, B, C, etc.) identify subcommunities; numbers show the number of EDIs analyzed for each subcommunity.



Please note: Percentages tend to be more representative when they are based on larger numbers.



EDI Summary:

Number of EDIs available: 286

Number of EDIs used in analysis:223

% of special needs: 1.4%

Age at EDI completion and gender

	Age Groups —						
Gender	≤ 5yrs 2mos N (%)	5yrs 3mos - 5yrs 6mos N (%)	5yrs 7mos - 5yrs 10mos N (%)	> 5yrs 11mos N (%)	Total N (%)		
F	17 (7.6%)	30 (13.5%)	33 (14.8%)	19 (8.5%)	99 (44.4%)		
MS	19 (8.5%)	30 (13.5%)	38 (17.0%)	37 (16.6%)	124 (55.6%)		
FYM	36 (16.1%)	60 (26.9%)	71 (31.8%)	56 (25.1%)	223 (100%)		

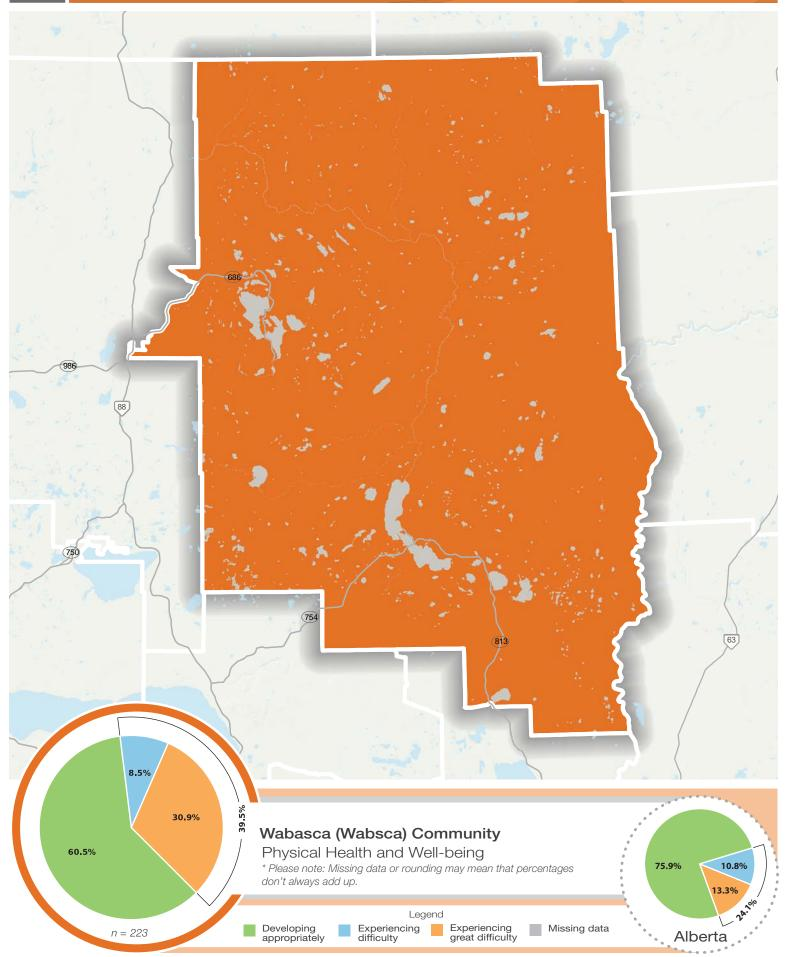
^{*} Please note: The total number of boys and girls in each category may not add up to an exact total because gender may not have been identifed in all questionnaires.

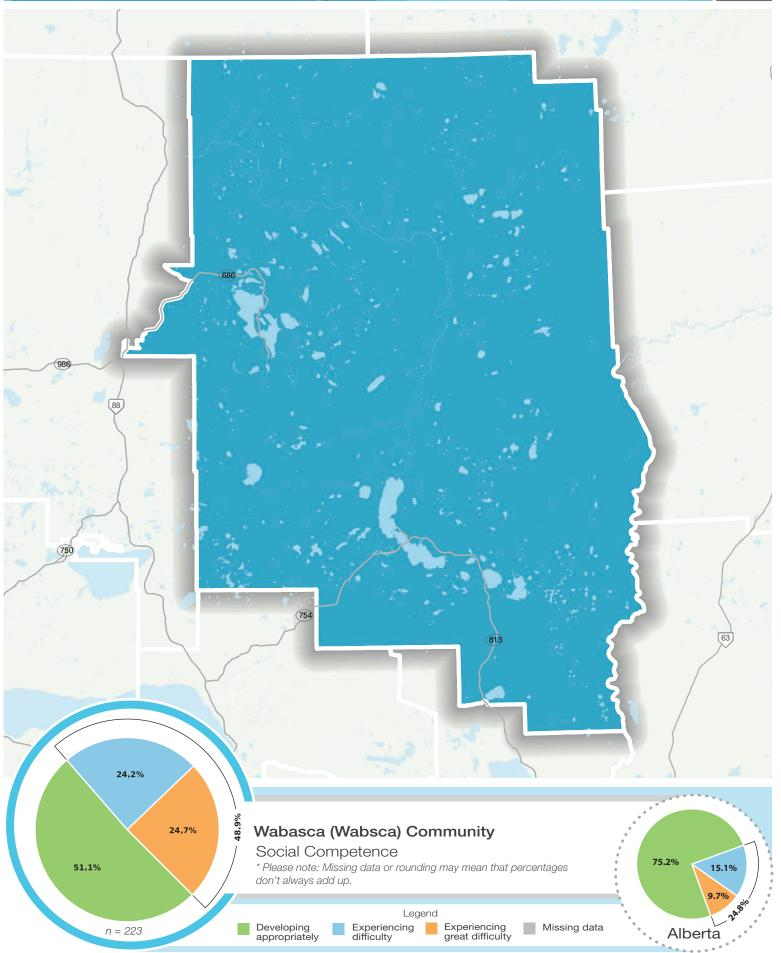
Wabasca (Wabsca) Demographics

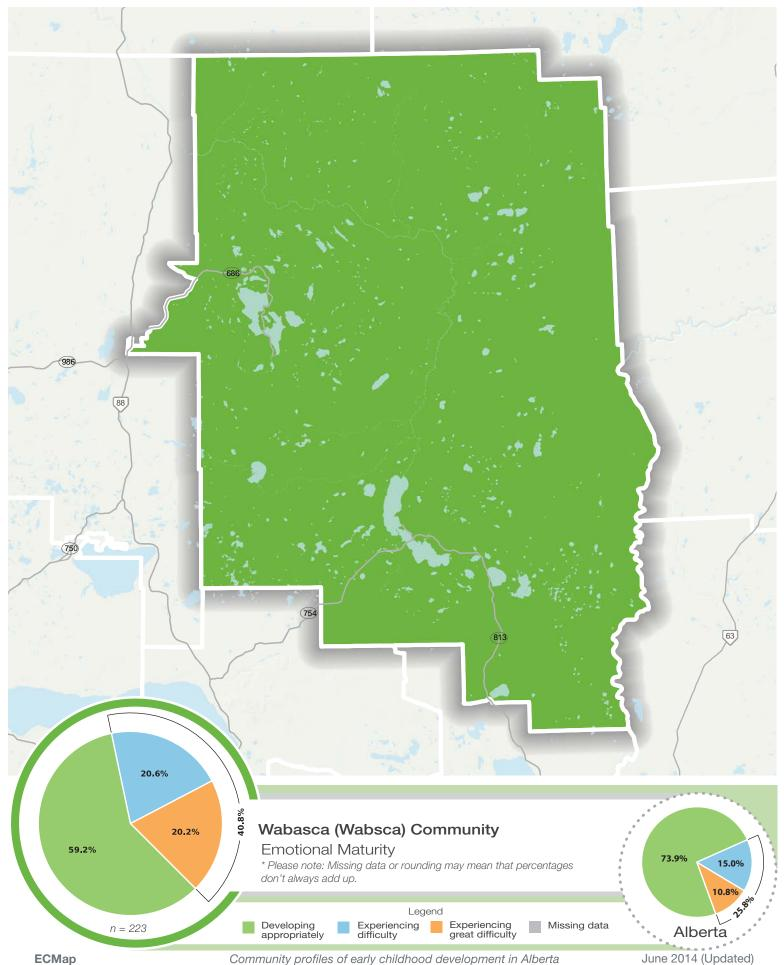
	Wabsca	Alberta		Wabsca	Alberta
Population	3,900	3,273,778	Unemployment rate	20.4%	4.4%
Children 0-4 years	495 (12.7%)	201,365 (6.2%)	Female labour force participation rate	50.7%	66.3%
Median income in 2005 of population 15 years and older	\$12,813.09	\$28,239.14	Percentage of residents with first language other than English/French	52.5%	16.8%
			Percentage of immigrants	0.0%	15.0%

Based on Statistics Canada 2006 census data, which provides the most recent reliable provincewide data.

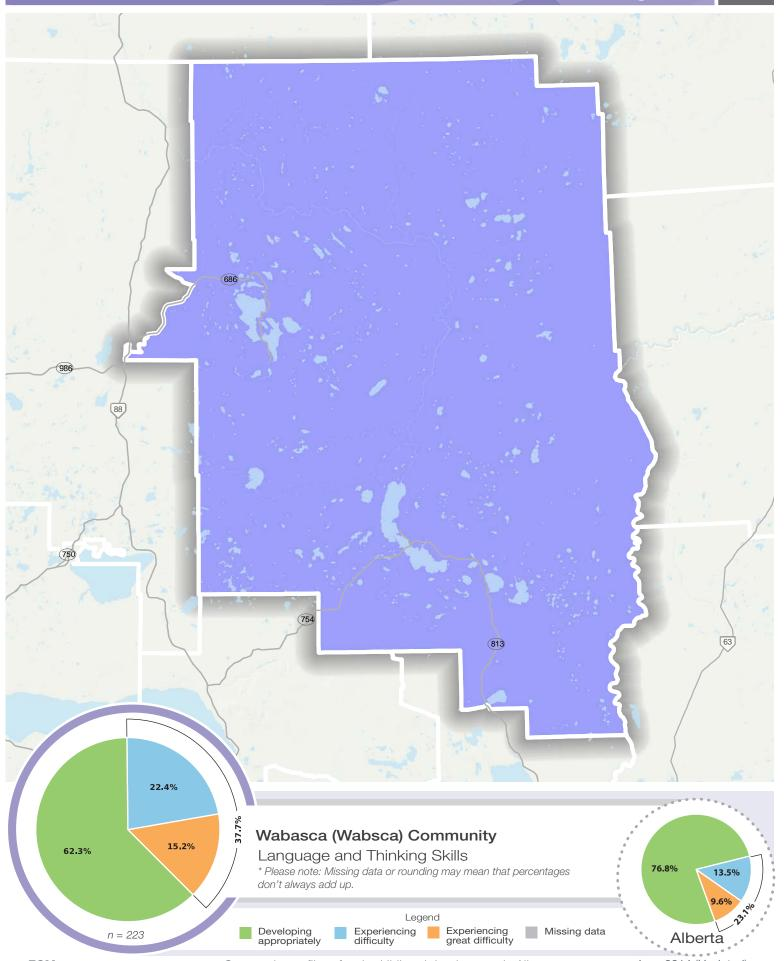
Wabasca EDI - Physical Health and Well-being

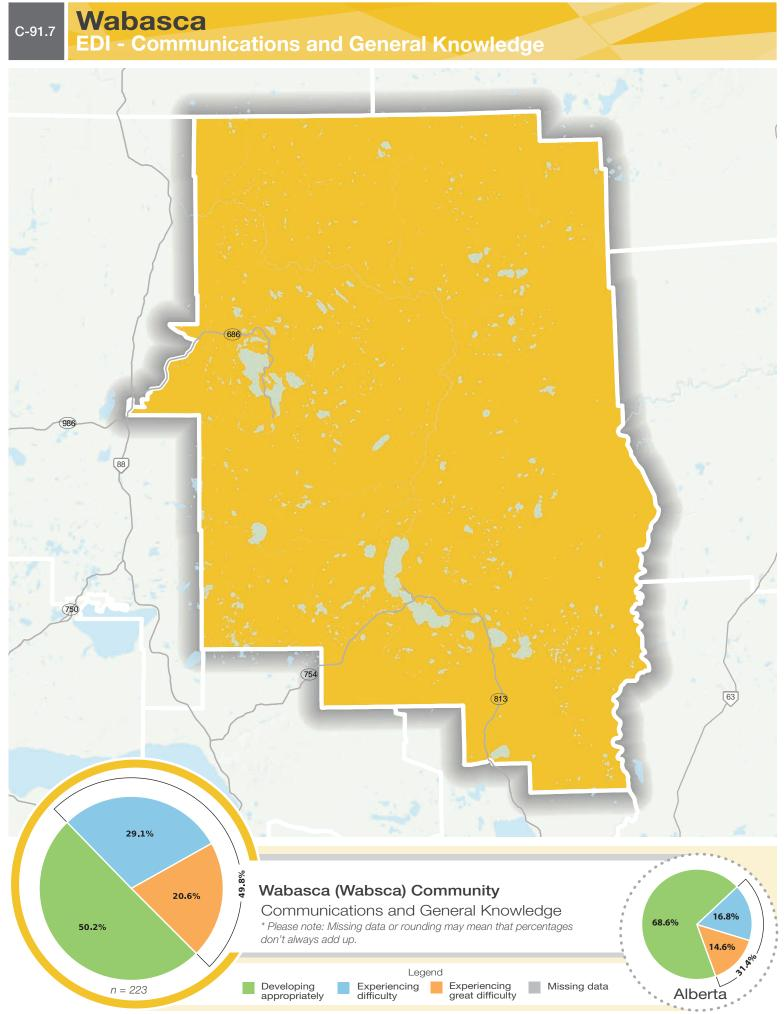






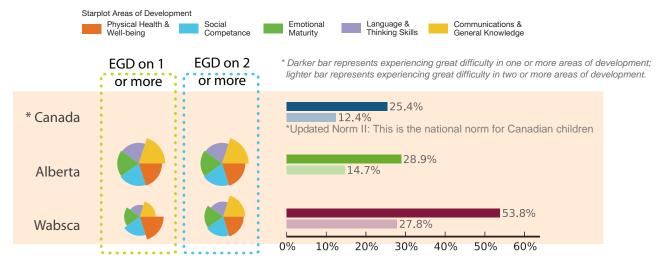




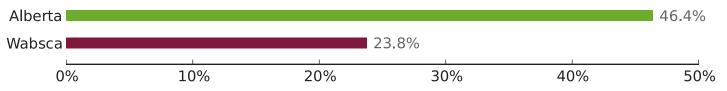


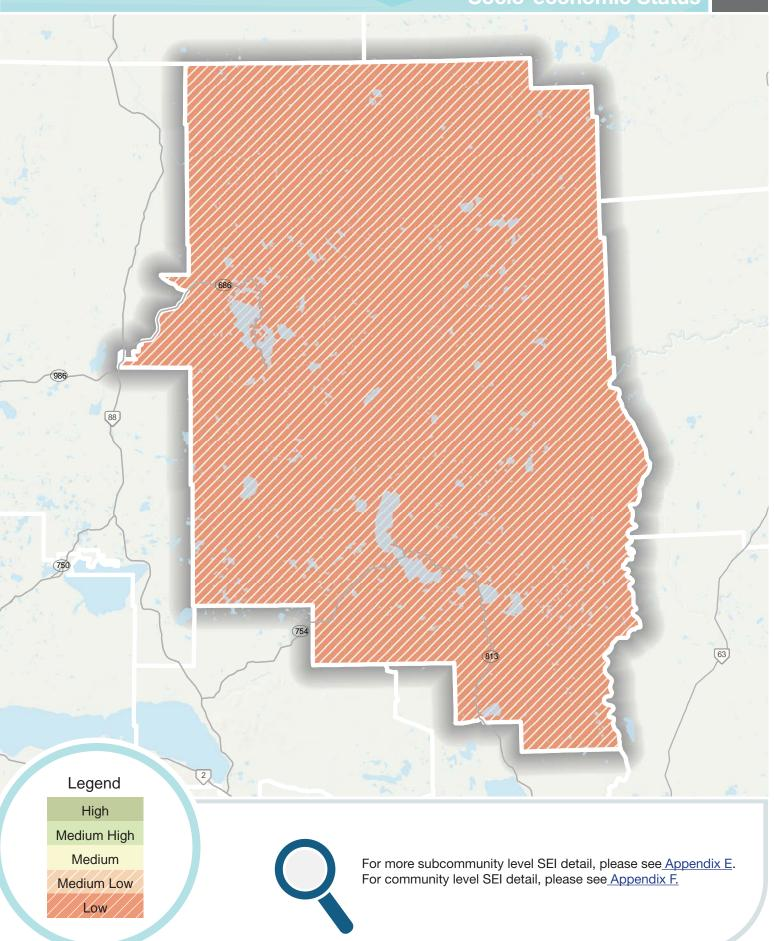
EDI - Experiencing Great Difficulty

Experiencing great difficulty (EGD) in one or more and two or more areas of development



Developing appropriately in all areas of development * Please note: Canadian norm not available.







Community resources summary

This is a list of the community resources accessed by the community both within and outside it's boundary as identified by coalitions using an ECMap template. Further research is being done on these resources.

of resources

mapped	Resource type		
3	Child- or family-serving agency or organization		
1	Head Start/Pre-Kindergarten		
1	Hospital		
1	Licensed day care centre		
1	Other ECD asset		
1	Other ECD parks; recreation; or community centre asset		
1	Child and Family Services Authority (CFSA)		
1	Other medical practitioner office		
1	Schools		
11	Total		

To see the community resource map for this community, please click here. This map can also be found on the report USB stick. Please refer to the README.pdf file on the report USB stick for more information.