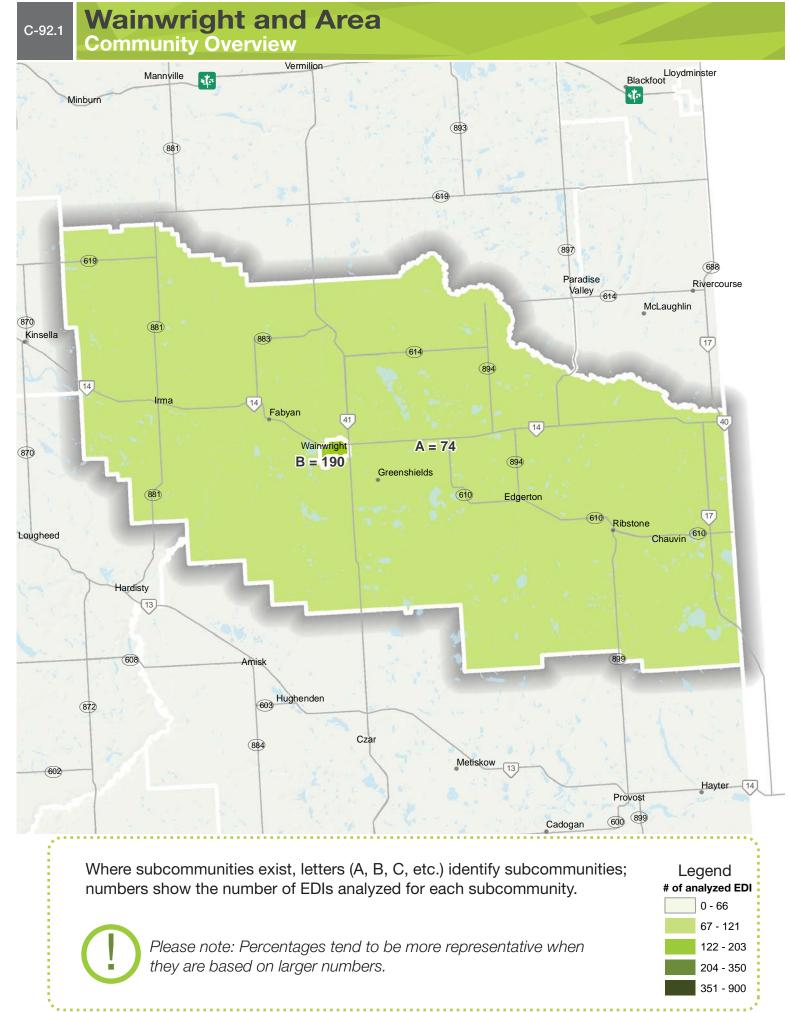


June 2014 (Updated)

Wainwright and Area







Wainwright and Area Additional Community Information

EDI Summary:

Number of EDIs available: 313

Number of EDIs used in analysis:264

% of special needs: 3.8%

Age at EDI completion and gender

	Age Groups —					
Gender	≤ 5yrs 2mos N (%)	5yrs 3mos - 5yrs 6mos N (%)	5yrs 7mos - 5yrs 10mos N (%)	> 5yrs 11mos N (%)	Total N (%)	
FN	27 (10.2%)	42 (15.9%)	37 (14.0%)	16 (6.1%)	122 (46.2%)	
MS	13 (4.9%)	37 (14.0%)	49 (18.6%)	43 (16.3%)	142 (53.8%)	
FOM	40 (15.2%)	79 (29.9%)	86 (32.6%)	59 (22.3%)	264 (100%)	

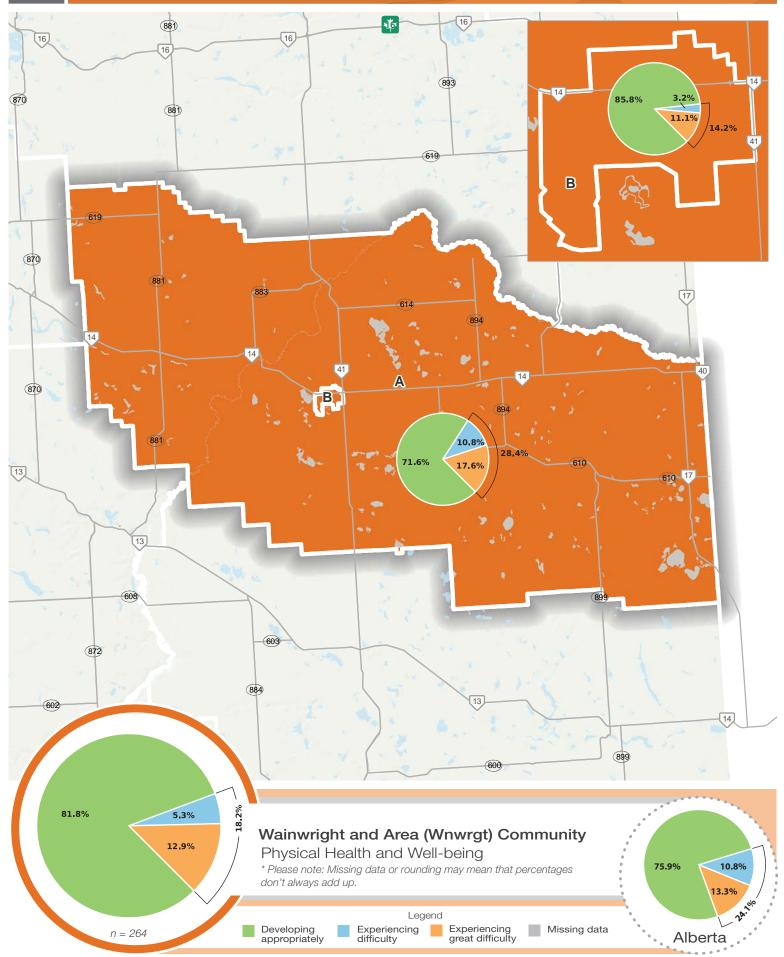
^{*} Please note: The total number of boys and girls in each category may not add up to an exact total because gender may not have been identifed in all questionnaires.

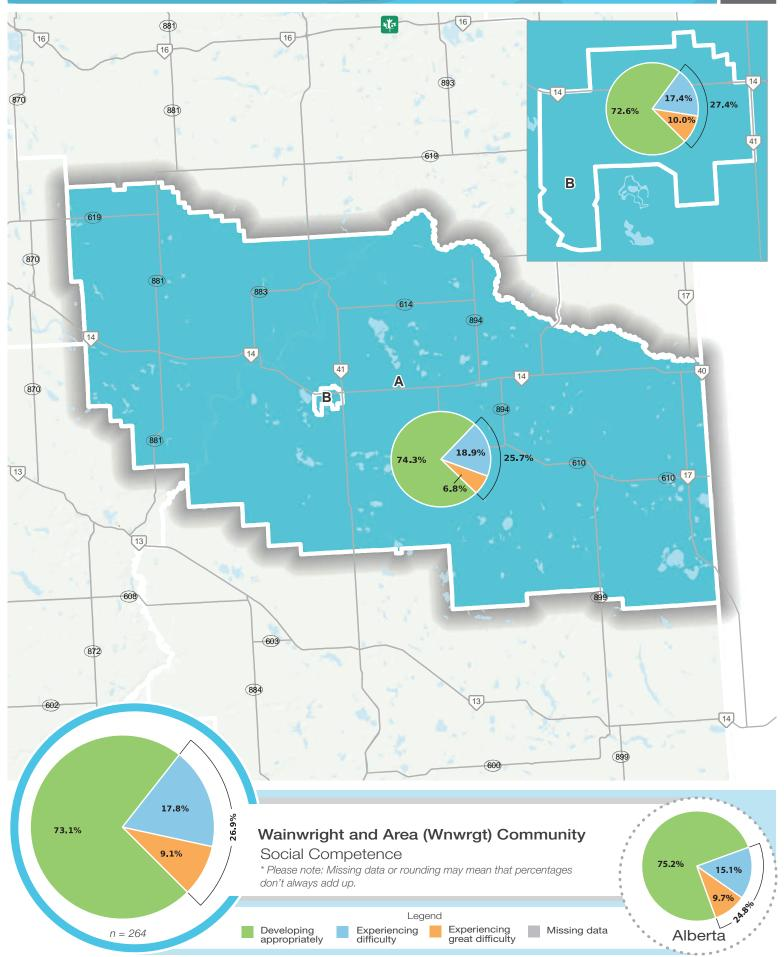
Wainwright and Area (Wnwrgt) Demographics

	Wnwrgt	Alberta		Wnwrgt	Alberta
Population	10,109	3,273,778	Unemployment rate	3.4%	4.4%
Children 0-4 years	660 (6.5%)	201,365 (6.2%)	Female labour force participation rate	67.8%	66.3%
Median income in 2005 of population 15 years and older	\$28,764.41	\$28,239.14	Percentage of residents with first language other than English/French	5.5%	16.8%
			Percentage of immigrants	4.5%	15.0%

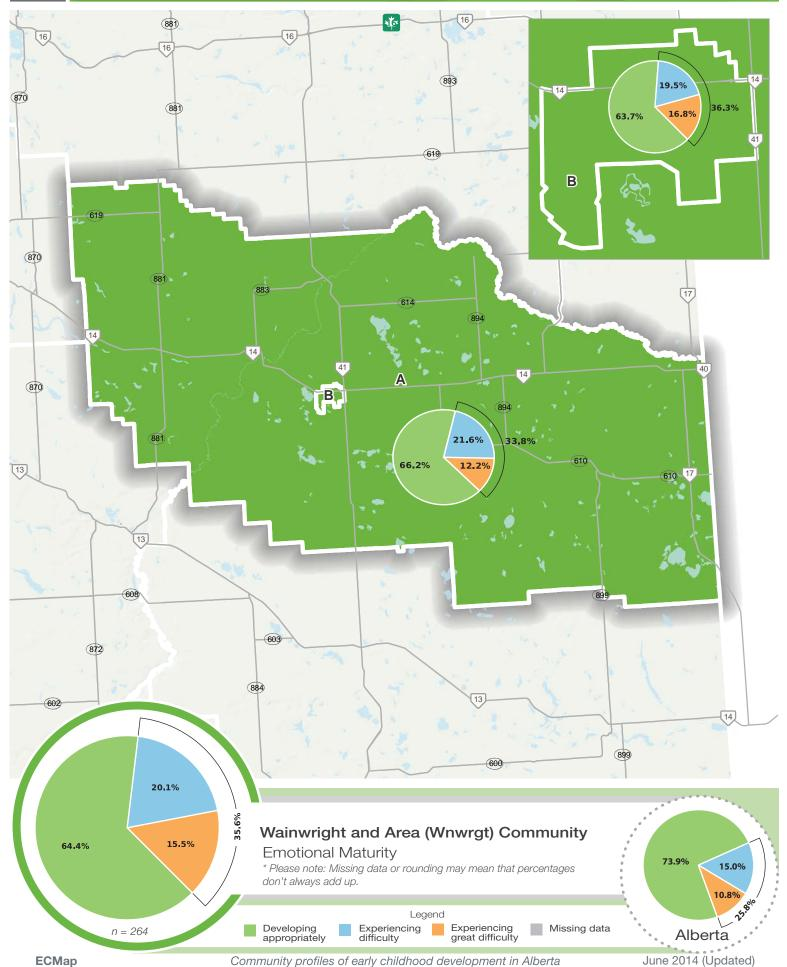
Based on Statistics Canada 2006 census data, which provides the most recent reliable provincewide data.

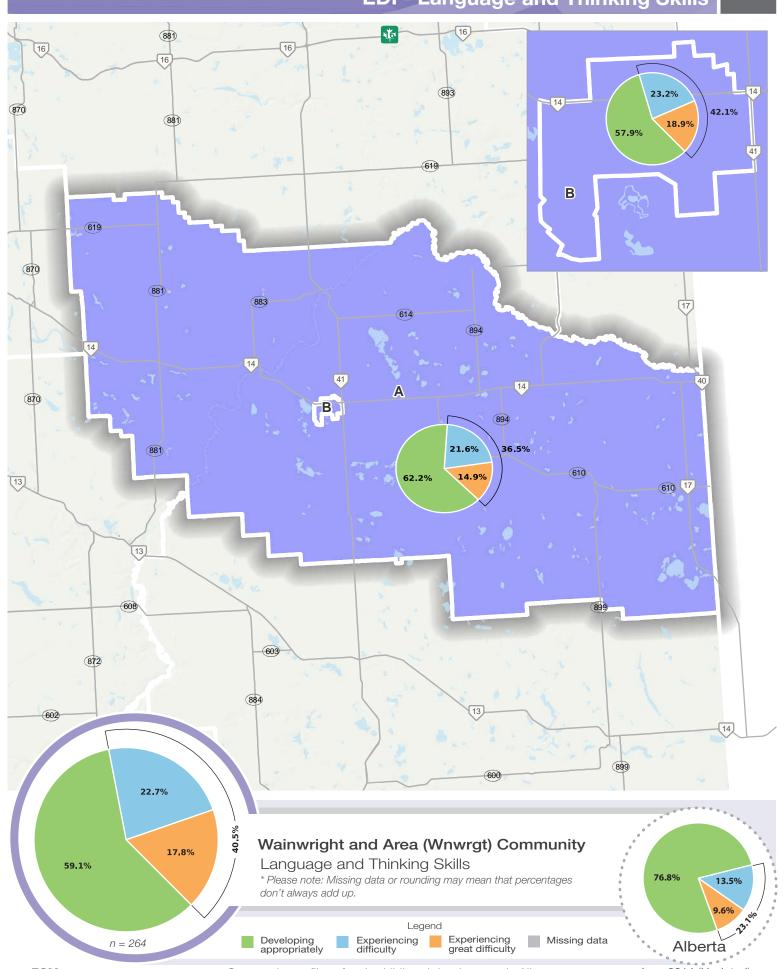
Wainwright and Area EDI - Physical Health and Well-being



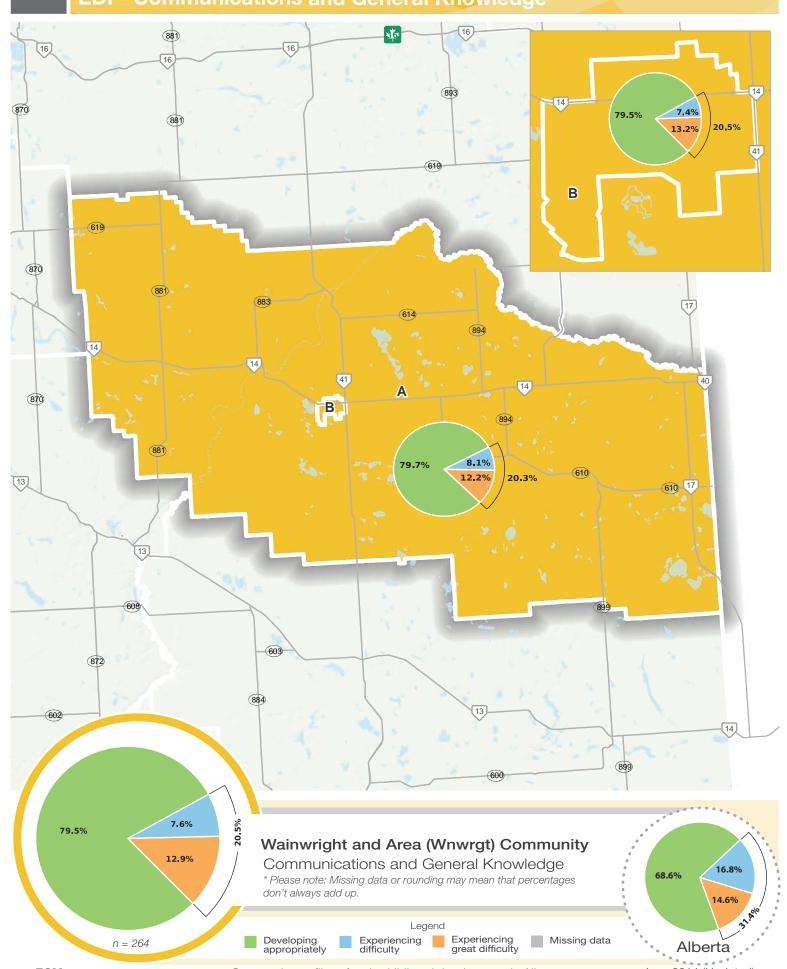


Wainwright and Area EDI - Emotional Maturity



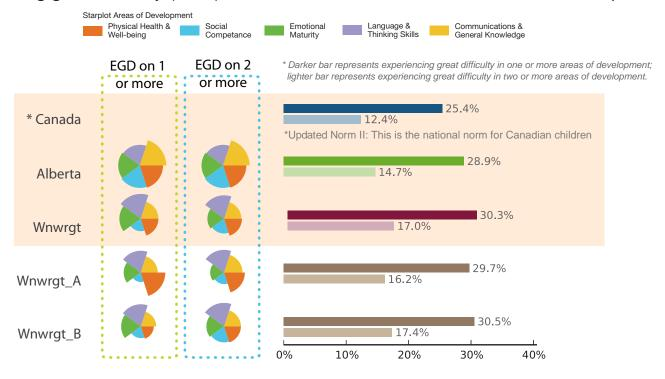


Wainwright and Area EDI - Communications and General Knowledge



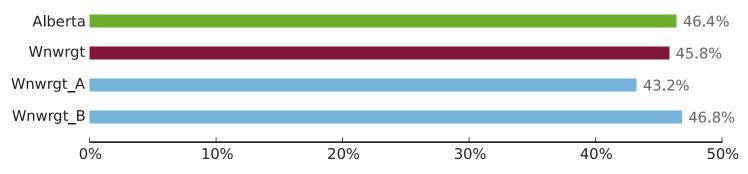
Wainwright and Area EDI - Experiencing Great Difficulty

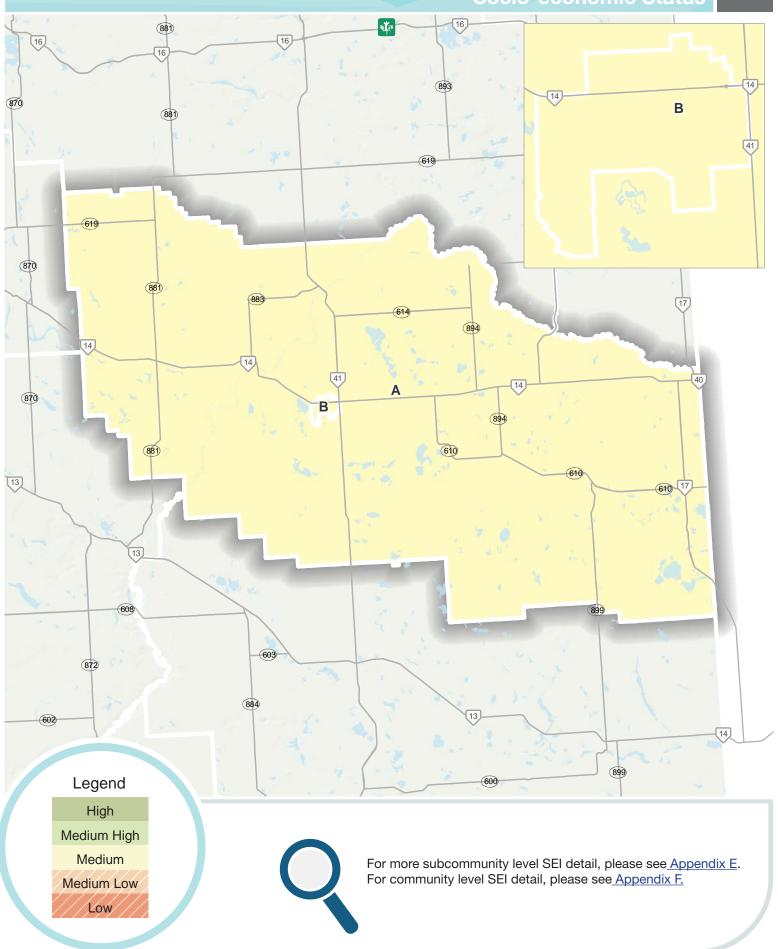
Experiencing great difficulty (EGD) in one or more and two or more areas of development



Developing appropriately in all areas of development

* Please note: Canadian norm not available.





Wainwright and Area

Community Resources

Community resources summary

This is a list of the community resources accessed by the community both within and outside it's boundary as identified by coalitions using an ECMap template. Further research is being done on these resources.

of resources

mapped	Resource type		
19	Playground		
5	Recreation centre or community centre		
4	4 Other ECD asset		
4	Playschool/Preschool		
4	Child- or family-serving agency or organization		
3	Library		
3	Licensed day care centre		
3	Portable Parent Link Centre		
2	Head Start/Pre-Kindergarten		
2	Other ECD arts; music and culture asset		
2	Other ECD parks; recreation; or community centre asset		
2	Community health centre or public health centre		
1	Addiction services centre		
1	Food support		
1	Mental health services centre		
1	Child and Family Services Authority (CFSA)		
1	Other early learning and care asset		
1	Parent Link Centre		
1	Park or trail		
1	Portable ECD health support		
61	Total		

To see the community resource map for this community, please click here. This map can also be found on the report USB stick. Please refer to the README.pdf file on the report USB stick for more information.